

(Detailed Project Report)

for

Phase II work

of

District Institute of Education & Training

(DIET)

Campus at Narar, Madhubani

Estimated Cost: Rs. 522.659 Lac

Submitted to:

Education Department, Government of Bihar, Patna

Bihar State Educational Infrastructure Development Corporation Ltd. Siksha Bhawan, Bihar Rashtrabhasha Parishad, Saidpur, Patna - 800004

REPORT

Project : Phase II Work of DIET Campus at Narar, Madhubani

Government of Bihar has decided to have progressive and quality improvement of Education in Bihar and has sanctioned the construction of DIET Buildings in the 1st phase. The construction of the sanctioned work is about to complete. To run the Institute smoothly, Campus development, Boundary wall & gate, Furnishing etc. are essential. Considering above work project proposal of Phase II work has been prepared. A team of Engineers and Architect has visited the campus and has collected the required data to make the proposal more authentic.

Provisions: In the proposed project work, following provision has been made.

- Construction of Boundary wall with safety grill.
- Construction of a simple but attractive main gate.
- Construction of a Principal Quarter and Staff Quarters.
- Construction of a Guard Room.
- ▶ Campus development work i.e. Earth filling, Landscaping (plantation), Wrought iron Garden benches, Earthen stepped lawn, a separate Tube well and pipe line work to maintain the plantation, which work also as standby Tube well and Pump for other buildings.
- ▶ Development of Approach Road, Pathways and Open Parking area using Interlocking Paver tiles and PCC as per necessity.
- Provision for campus lighting including garden light.
- Provision for Signage's, Fire fighting arrangement (sand filled buckets type).
- Provision for cycle / motor cycle stand using MS pipe truss and GCI sheet.
- Provision for Acoustic panel in existing double height multipurpose hall.
- ▶ Provision for Furnishing (Furnitures, ceiling fans, Wall bracket fan, fress air fan, Water filter and Water coolar, CCTV for campus, TV's for Hostel, Play equipments) for all buildings.
- Provision for Solar Hybrid Power Plant (For Both the Hostels & Institutional Building)

Specifications: Specifications of all Items of work will be as per standard building specifications and the relevant IS codes. Other materials (fixtures) will be as per ISI and standard reputed make.

Rates: Rates has been taken as per BCD (Building Construction Deptt.) Schedule of Rate 2016 (effective from 17.10.16), BCD Electrical SOR 2016, Delhi Schedule of Rate (DSR-2016). Provision for Non-scheduled items or materials are as per market rate.

The total project cost is Rs. 522.659 Lac. In views of utility and essentiality of proposed work, sanction of the project may kindly be accorded.

GENERAL ABSTRACT OF COST

Phase II Work of DIET Campus at Narar, Madhubani

SI. No.	Particulars	Estimated Amount			
1.	Construction of Boundary wall	: Rs.	8791091.00		
2.	Construction of Main Gate	: Rs.	526385.00		
3.	Construction of Principal & Staff Quarters	: Rs.	14765994.00		
3.	Construction of Guard Room.	: Rs.	443399.00		
4.	Campus Development and Landscaping	: Rs.	5720869.00		
5.	Construction of Cycle/Motor cycle stand	: Rs.	1167404.00		
6.	Development of Campus Lighting	: Rs.	1607422.00		
7.	Provision for Furnishing (Furniture)	: Rs.	12289037.00		
8.	Provision for Solar Hybrid Power Plant	: Rs.	2100000.00		
9.	Miscellaneous Work (Signage, Fire fighting, Acoustic paleling in conference hall, Earthen Seating platform, Wrought iron Garden Bench, PCC paver block parking area, etc.)	: Rs.	1435033.00		
	Total	: Rs.	48846634.00		
10.	Add Centage @ 7% (Supervision charge for BSEIDC)	: Rs.	3419266.00		
	Grand Total	: Rs.	52265900.00		
		Say Rs.	522.659 Lac		

Junior Engineer Assistant Engineer Executive Engineer

Bihar State Educational Infrastructure Development Corporation Ltd. Siksha Bhawan, Bihar Rashtrabhasha Parishad, Saidpur, Patna - 800004

BOI	JND	ARY	WA	LL
-----	-----	------------	----	----

	Based on Schedule Rate : BCD Bihar -2016 & DSR - 2016								
SI. No.	SOR Item No.	Item of Work	Unit	Quantity	Rate (Rs.)	Amount (Rs.)			
1	2	3	4	5	6	7			
		Length of Boundary Wall New Construction : 956.00 m. Raising & Repair : 0.00 m.							
		Civil Work							
1	2.8.1	Earth work in excavation in foundation trenches or drains (not exceeding 1.5 m in width or 10 sqm on plan) including dressing of sides and ramming of bottoms, lift upto 1.5 m including getting out the excavated soil and disposal of surplus excavated soil as directed, within a lead of 50 m. All Kinds of soil	cum	417.70 cum	230.50	96280.00			
2	2.26	Filling available excavated earth (excluding rock) in trenches, plinth, sides of foundations etc. in layers not exceeding 20 cm in depth: consolidating each deposited layer by ramming and watering.	cum	417.70 cum	74.50	31119.00			
3	2.28	Supplying and Filling in plinth with local sand and under floors including watering, ramming consolidating and dressing complete.	cum	24.69 cum	204.40	5047.00			
4	11.72	Providing designation 100A one brick flat soling joints filled with local sand including cost of watering taxes royalty all complete as per building specification and direction of E/I.	sqm	485.86 sqm	253.80	123311.00			
5	4.1.5	Providing and laying in position cement concrete of specified grade excluding the cost of centering and shuttering-all work upto plinth level. 1:3:6 (1 Cement: 3 coarse sand:6 graded stone aggregate 20mm nominal size)	cum	24.69 cum	2775.70	68532.00			
6	5.1.1	Providing and laying in position specified grade of reinforced cement concrete excluding the cost of centering, shuttering, finishing & reinforcement - all work upto plinth level. 1:1:2 (1cement: 1 coarse sand : 2 graded stone aggregate 20mm nominal size)	cum	77.50 cum	6035.20	467728.00			
7	5.2.1	Reinforced cement concrete work in wall (any thickness), including attached pilasters, buttresses, plinth and string courses, fillets, columns, pillars, piers, abutments, posts and struts, etc. up to floor five level excluding cost of centering, shuttering, finishing and reinforcement.; 1:1:2 (1cement: 1 coarse sand : 2 graded stone aggregate 20mm nominal size)	cum	133.95 cum	6644.60	890044.00			
8	5.22	Reinforcement for RCC work including straightening, cutting, bending, placing in position and bonding all complete.		40050					
9	5.22.7A	TMTC-500 8mm dia	kg	12850	56.00	719600.00			
9.1 9.2	5.22.7b 5.22.7C	TMTC-500 10mm dia TMTC-500 12mm dia	kg	6750 kg 14200	54.70	369225.00			
3.2	J.ZZ./ U	Timi O-000 izinin did	kg	14200 kg	53.40	758280.00			
10.2	5.9.1	Centering and shuttering including strutting, propping etc. and removal of form for foundation, footings, bases of columns etc. for mass concrete.	sqm	246.86 sqm	169.00	41719.00			
11.2	5.9.6	Centering and shuttering including strutting, propping etc. and removal of form for Columns, pillars, piers, abutments, posts and struts	sqm	906.02 sqm	357.60	323993.00			

	SOR				D-4-	A 4
SI. No.	Item No.	Item of Work	Unit	Quantity	Rate (Rs.)	Amount (Rs.)
10	5.9.5	Centering and shuttering including strutting, propping etc. and removal of form for Lintel, beams, plinth beams, girders, bressumers and cantilevers.	sqm	717.00 sqm	261.70	187639.00
11.3	6.1.14A + 6.3A	Brick work with bricks of class designation 100A in foundations and plinth in : Cement mortar 1:6 (1 cement: 6 coarse sand) Extra for Brick work in superstructure above plinth level upto floor V level	ou ma	331 cum	5003.90	1658342.00
12.3	13.11.4	12mm thick Cement plaster of mix 1:6 (1 cement : 6 coarse sand)	sqm	3606.22 sqm	101.20	364949.00
10.2	9.48.1	Providing and fixing M.S. grills of requirement pattern in frames of windows etc. with M.S. flat square or round bars etc all complete fixed to steel windows by welding.		14340.00 kg	86.00	1233240.00
13.3	13.46.1	Finishing walls with Acrylic Smooth exterior paint of required shade :New work (Two or more coat applied @ 1.67 ltr/ 10 sqm over and including priming coat of exterior primer applied @ 2.20 kg/ 10 sqm)		3606.22 sqm	71.10	256402.00
14.3	13.81.3	Applying priming coat with ready mixed zinc chromate yellow primer of approved brand and manufacture on steel galvanized iron/steel work.		573.60 sqm	22.80	13078.00
15.3	13.93.1	Painting with synthetic enamel paint of approved brand and manufacture to give an even shade two or more coats on new work (wood & steel)	sqm	573.60 sqm	54.10	31032.00
16.3		CARRIAGE OF MATERIALS (Rates inclusive of CESS)				
16.4		Local Sand	cum	34.41 cum	181.50	6245.00
16.5		Coarse Sand	cum	241.73 cum	2141.20	517592.00
16.6		Stone Chips	cum	202.94 cum	1875.90	380695.00
16.7		Bricks	%o no.	179401 no.	531.00	95262.00
16.8		Cement	MT	125.850 MT	282.30	35527.00
16.9		Steel	MT	33.800 MT	282.30	9542.00
17.3		Add extra cost of material for Darbhanga Zone w.r.t Gaya Zone (as per BCD SOR)				
17.4		Bricks	%o no.	179401 no.	370.80	66522.00
17.5		Cement	MT	125.850 MT	319.00	40146.00
		Grand Total				8791091.00

		MAIN GATE				
	Based or	Schedule Rate : BCD Bihar -2016 & DSR - 2016				
SI. No.	SOR Item No.	Item of Work	Unit	Quantity	Rate (Rs.)	Amount (Rs.)
1	2	3	4	5	6	7
		Civil Work		1		
1	2.8.1	Earth work in excavation in foundation trenches or drains (not exceeding 1.5 m in width or 10 sqm on plan) including dressing of sides and ramming of bottoms, lift upto 1.5 m including getting out the excavated soil and disposal of surplus excavated soil as directed, within a lead of 50 m. All Kinds of soil	cum	16.46 cum	230.50	3794.00
2	2.26	Filling available excavated earth (excluding rock) in trenches, plinth, sides of foundations etc. in layers not exceeding 20 cm in depth: consolidating each deposited layer by ramming and watering.	cum	16.46 cum	74.50	1226.00
3	2.28	Supplying and Filling in plinth with local sand and under floors including watering, ramming consolidating and dressing complete.	cum	0.92 cum	204.40	188.00
4	11.72	Providing designation 100A one brick flat soling joints filled with local sand including cost of watering taxes royalty all complete as per building specification and direction of E/I.	sqm	8.00 sqm	253.80	2030.00
5	4.1.5	Providing and laying in position cement concrete of specified grade excluding the cost of centering and shuttering-all work upto plinth level. 1:3:6 (1 Cement: 3 coarse sand:6 graded stone aggregate 20mm nominal size)	cum	0.80 cum	2775.70	2221.00
6	5.1.1	Providing and laying in position specified grade of reinforced cement concrete excluding the cost of centering, shuttering, finishing & reinforcement - all work upto plinth level. 1:1:2 (1cement: 1 coarse sand: 2 graded stone aggregate 20mm nominal size)	cum	2.47 cum	6035.20	14907.00
7	5.2.1	Reinforced cement concrete work in wall (any thickness), including attached pilasters, buttresses, plinth and string courses, fillets, columns, pillars, piers, abutments, posts and struts, etc. up to floor five level excluding cost of centering, shuttering, finishing and reinforcement.; 1:1:2 (1cement: 1 coarse sand: 2 graded stone aggregate 20mm nominal size)	cum	8.40 cum	6644.60	55815.00
7	5.9.1	Centering and shuttering including strutting, propping etc. and removal of form for foundation, footings, bases of columns etc. for mass concrete.	sqm	3.76 sqm	169.00	635.00
8	5.9.6	Centering and shuttering including strutting, propping etc. and removal of form for Columns, pillars, piers, abutments, posts and struts	sqm	68.00 sqm	357.60	24317.00
9	5.22	Reinforcement for RCC work including straightening, cutting, bending, placing in position and bonding all complete.				
9.1	5.22.7A	TMTC-500 8mm dia	kg	600 kg	56.00	33600.00
9.2	5.22.7C	TMTC-500 12mm dia	kg	1350 kg	53.40	72090.00
10	6.1.12A + 6.3A	Brick work with bricks of class designation 100A in foundations and plinth in cement mortar 1:4 (1cement :4 coarse sand) Extra for Brick work in superstructure above plinth level upto floor V level	cum	2.50 cum	5237.70	13094.0
11	13.11.4	12mm thick Cement plaster of mix 1:6 (1 cement : 6 coarse sand)	sqm	10.00	101.20	1012.0

coarse sand)

sqm

		Grand Total				526385.00
15.2		Cement	MT	4.950 MT	319.00	1579.00
15.1		Bricks	%o no.	1493 no.	370.80	554.00
15		Add extra cost of material for Darbhanga Zone w.r.t Gaya Zone (as per BCD SOR)				
14.6		Steel	MT	1.950 MT	282.30	550.00
14.5		Cement	MT	4.950 MT	282.30	1397.00
14.4		Bricks	%o no.	1493 no.	531.00	793.00
14.3		Stone Chips	cum	9.99 cum	1875.90	18740.00
14.2		Coarse Sand	cum	8.20 cum	2141.20	17558.00
14.1		Local Sand	cum	1.08 cum	181.50	196.00
14		CARRIAGE OF MATERIALS (Rates inclusive of CESS)				
13	13.93.1	Painting with synthetic enamel paint of approved brand and manufacture to give an even shade two or more coats on new work (wood & steel)	sqm	13.50 sqm	54.10	730.00
10.1	10.32.2	Steel work welded in built up sections/framed work including cutting hoisting, fixing in position and applying a priming coat of approved steel primer using structural steel, etc. as required. In gratings, frames, guard bar, ladders, railings, brackets, gates & similar works.	kg	680.00 kg	76.70	52156.00
12	8.2.2.2	Providing and fixing 18 mm thick gang saw cut, mirror polished, premoulded and prepolished, machine cut for kitchen platforms, vanity counters, window sills, facias and similar locations, of required size, approved shade, colour and texture laid over 20 mm thick base cement mortar 1:4 (1 cement: 4coarse sand), joints treated with white cement, mixed with matching pigment, epoxy touch ups, including rubbing, curing, moulding and polishing to edges to give high gloss finish etc. complete at all levels Granite of any colour and shade Area of slab over 0.50 sqm	sqm	57.98 sqm	3573.70	207203.00

	Based on Schedule Rate : BCD Bihar -2016 & DSR - 2016								
SI. No.	SOR Item No.	Item of Work	Unit	Quantity	Rate (Rs.)	Amount (Rs.)			
1	2	3	4	5	6	7			
		Civil Work							
1	2.8.1	Earth work in excavation in foundation trenches or drains (not exceeding 1.5 m in width or 10 sqm on plan) including dressing of sides and ramming of bottoms, lift upto 1.5 m including getting out the excavated soil and disposal of surplus excavated soil as directed, within a lead of 50 m. All Kinds of soil	cum	663.74	230.50	152992.00			
2	2.29.1	Surface dressing of the ground including removing vegetation and inequalities not exceeding 15 cm deep and disposal of rubbish, lead upto 50 m and lift upto 1.5 m		220.00	806.00	1773.00			
3	2.26	Filling available excavated earth (excluding rock) in trenches, plinth, sides of foundations etc. in layers not exceeding 20 cm in depth: consolidating each deposited layer by ramming and watering.		878.40	74.50	65441.00			
4	2.28	Supplying and Filling in plinth with local sand and under floors including watering, ramming consolidating and dressing complete.		183.49	204.40	37505.00			
5	11.72	Providing designation 100A one brick flat soling joints filled with local sand including cost of watering taxes royalty all complete as per building specification and direction of E/I.	cam	508.61	253.80	129085.00			
6	4.1.3	Providing and laying in position cement concrete of specified grade excluding the cost of centering and shuttering-all work upto plinth level. 1:2:4 (1 Cement: 2 coarse sand:4 graded stone aggregate 20mm nominal size)	cum	21.00	3323.10	69785.00			
7	11.37	Providing and laying Ceramic glazed floor tiles 300x300 mm (thickness to be specified by the manufacturer) of 1st quality conforming to IS: 15622 of approved make in all colours, shades, except White, Ivory, Grey, Fume Red Brown laid on 20mm thick bed of Cement Mortar 1:4 (1 cement: 4 Coarse sand) including pointing the joints with white cement and matching pigments etc. complete.		79.00	799.40	63153.00			
8	11.36	Providing and fixing 1st quality Ceramic glazed wall tiles conforming to IS: 15622 (thickness to be specified by the manufacturer) of approved make in all colours, shades, except burgundy, bottle green, black of any size as approved by E/I in skirting, risers of step and dados over 12mm thick bed of Cement Mortar 1:3 (1 cement: 3 Coarse sand) and jointing with grey cement slurry @ 3.3 kg per sqm including pointing in white cement mixed with pigments of matching shade complete.	sqm	291.35	766.30	223262.00			

SI. No.	SOR Item No.	Item of Work	Unit	Quantity	Rate (Rs.)	Amount (Rs.)
9	8.2.1.1	Providing and fixing 18 mm thick gang saw cut, mirror polished, premoulded and prepolished, machine cut for kitchen platforms, vanity counters, window sills, facias and similar locations, of required size, approved shade, colour and texture laid over 20 mm thick base cement mortar 1:4 (1 cement: 4coarse sand), joints treated with white cement, mixed with matching pigment, epoxy touch ups, including rubbing, curing, moulding and polishing to edges to give high gloss finish etc. complete at all levels Rajnagar plain white marble /Udaipur green marble/ Zebra black marble Area of slab upto 0.50 sqm	sqm	579.40	1923.90	1114708.00
10	5.1.1	Providing and laying in position specified grade of reinforced cement concrete excluding the cost of centering, shuttering, finishing & reinforcement - all work upto plinth level. 1:1:2 (1cement: 1 coarse sand: 2 graded stone aggregate 20mm nominal size)	cum	138.87	6035.20	838108.00
7	5.2.1	Reinforced cement concrete work in wall (any thickness), including attached pilasters, buttresses, plinth and string courses, fillets, columns, pillars, piers, abutments, posts and struts, etc. up to floor five level excluding cost of centering, shuttering, finishing and reinforcement.; 1:1:2 (1cement: 1 coarse sand: 2 graded stone aggregate 20mm nominal size)	cum	53.35	6644.60	354489.00
8	5.3.1b	Reinforced cement concrete work in beams, suspended floors, roofs having slope upto 15 degree, landings, balconies, shelves, chajjas, lintels, bands, plain window sills, staircases and spiral stair cases upto floor five level excluding the cost of centering, shuttering, finishing and reinforcement with 1:2:4 (1 cement:2 coarse sand:4graded stone aggregate 20 mm nominal size). Add or deduct for providing richer or leaner mixes respectively at all floor levels. Providing M-15grade R.C.C instead of M-20 grade R.C.C, Proiding M-25 grade R.C.C. instead of M-20 grade R.C.C	cum	205.82	5319.10	1094777.00
11	6.1.14A	Brick work with bricks of class designation 100A in foundations and plinth in cement mortar 1:6 (1cement :6 coarse sand)	cum	17.01	4490.60	76385.00
11	6.1.14A + 6.3A	Brick work with bricks of class designation 100A in foundations and plinth in : Cement mortar 1:6 (1 cement: 6 coarse sand) Extra for Brick work in superstructure above plinth level upto floor V level	cum	218.99	5003.90	1095804.00
12	6.18.4A + 6.19A	Half brick masonry with bricks of class designation 100A in foundations and plinth in : Cement mortar 1:4 (1 cement: 4 coarse send) Extra for half Brick masonry in superstructure above plinth level upto floor V level.	sqm	602.23	608.40	366397.00
12	6.21A	Extra for providing and placing in position 2 Nos, 6 mm dia, MS bars at every third course of half brick masonry (with F. P. S. bricks)	sqm	602.23	55.40	33364.00
13	13.13.4	20 mm cement plaster of mix ; 1:6 (1 cement : 6 coarse sand)	sqm	1222.02	140.40	171572.00
13	13.11.4	12mm thick Cement plaster of mix 1:6 (1 cement : 6 coarse sand)	sqm	2209.19	101.20	223570.00

SI. No.	SOR Item No.	Item of Work	Unit	Quantity	Rate (Rs.)	Amount (Rs.)
14	13.24.2	6mm thick Cement plaster of Ceiling mix 1:4 (1 cement : 4 coarse sand)	sqm	601.41	87.40	52563.00
14	11.3.1 + 11.8	Cement concrete flooring 1:2:4 (1 cement:2 coarse:sand:4 graded stone aggregate) finished with a floating coat of neat cement including cement slurry, etc. but excluding the cost of nosing of steps etc. complete. 40 mm thick with 20 mm nominal size stone aggregate. Extra for making checkers of approved pattern on cement concrete floors, steps, landing, pavements etc.	sqm	220.00	267.70	58894.00
15	13.80A.2	Providing and applying white cement based putty of average thickness 2 mm, of approved brand and manufacturer, over the plastered wall surface to prepare the surface even and smooth complete.	sqm	4032.62	118.40	477462.00
15	13.46.1	Finishing walls with Acrylic Smooth exterior paint of required shade :New work (Two or more coat applied @ 1.67 ltr/ 10 sqm over and including priming coat of exterior primer applied @ 2.20 kg/ 10 sqm)	sqm	1222.02	71.10	86886.00
16	13.77.2	Distempering with oil bound washable distemper of approved brand and manufacture to give an even shade New work (two or more coats) over and including priming coat with cement primer.	sqm	2810.60	69.10	194212.00
11	13.81.1	Applying priming coat with ready mixed pink or grey primer of approved brand and manufacture on wood work (hard and softwood)	sqm	241.92	26.70	6459.00
12	13.81.3	Applying priming coat with ready mixed zinc chromate yellow primer of approved brand and manufacture on steel galvanized iron/steel work.	sqm	106.08	22.80	2419.00
17	13.93.1	Painting with synthetic enamel paint of approved brand and manufacture to give an even shade two or more coats on new work (wood & steel)	sqm	366.14	54.10	19808.00
18	10.14.1	Providing and fixing T-iron frames for doors. windows and ventilators of mils steel Tee-sections, joints miltred and welded with 15x3 mm lugs 10 cm long embedded in cement concerete blocks 15x10x10 cm of 1:3:6 (1 cement: 3 coarse sand: 6 graded stone aggregate 20 mm nominal size) or with wooden plugs and screws or rawl plugs and screws or with fixing clips or with bolts and nuts as required including Fixing with carbon steel galvanised dash fastener of required dia and size (to be paid for separately).	kg	1102.50	70.90	78167.00
19	9.21.1	Providing and fixing flush door shutters conforming to IS: 2202 (Part-I) non-decorative type core of block board construction with frame of 1st class hard wood and well matched commercial 3 ply veneering with vertical grains or cross bands and face veneers on both faces of shutters. 35 mm thick including anodized aluminum butt hinges with necessary screws.	sqm	148.68	1698.20	252488.00
19	9.100.1	Providing and fixing alluminium handles, ISI marked, anodised (anodic coating not less than grade AC 10 as per IS: 1868) transparent or dyed to required colour or shade, with necessary screws etc. complete: 125 mm	each	142.00	69.40	9855.00

SI. No.	SOR Item No.	Item of Work	Unit	Quantity	Rate (Rs.)	Amount (Rs.)
20	9.97.1	Providing and fixing alluminium tower bolts, ISI marked, anodised (anodic coating not less than grade AC 10 as per IS: 1868), transparent or dyed to required colour or shade, with necessary screws etc. complete: 300 x 10 mm	each	71.00	111.70	7931.00
21	9.98	Providing and fixing alluminium pull bolt lock, ISI marked, anodised (anodic coating not less than grade AC 10 as per IS: 1868), transparent or dyed to required colour and shade, with necessary screws bolts, nut and washers etc. complete.	each	71.00	69.60	4942.00
22	9.96.1	Providing and fixing alluminium sliding door bolts, ISI marked, anodised (anodic coating not less than grade AC 10 as per IS: 1868), transparent or dyed to required colour or shade, with nuts and screws etc. complete: 300 x 16 mm	each	71.00	218.70	15528.00
23	9.101.2	Providing and fixing alluminium hanging floor door stopper, ISI marked, anodised (anodic coating not less than grade AC 10 as per IS: 1868) transparent or dyed to required colour and shade, with necessary screws etc. complete. Twin rubber stopper	each	71.00	83.80	5950.00
24	10.12.1 + 10.13B	Providing and fixing glazed steel doors, windows or ventilators of standard rolled steel sections, joints mitered and welded with 15x3 mm M.S. lugs10cm long with steel legs embedded in cement concrete blocks 15x10x10cm. of (1:3:6) or with wooden plugs and screws or rawl plugs and screws or with fixing clips or with bolts and nuts as required, including providing and fixing of glass panels with glazing clips and special metal-sash putty of approved make complete including applying a priming coat of approved steel primer excluding the cost of metal beading and other fitting except necessary hinges or pivots as required. Extra for providing and fixing steel beading of approved shape and section with screws instead of glazing clips and met. Sash putty in steel doors, windows, ventilators and composite units. (Steel window)	sqm	86.64	3175.00	275082.00
25	10.12.1 + 10.13C	Providing and fixing glazed steel doors, windows or ventilators of standard rolled steel sections, joints mitered and welded with 15x3 mm M.S. lugs10cm long with steel legs embedded in cement concrete blocks 15x10x10cm. of (1:3:6) or with wooden plugs and screws or rawl plugs and screws or with fixing clips or with bolts and nuts as required, including providing and fixing of glass panels with glazing clips and special metal-sash putty of approved make complete including applying a priming coat of approved steel primer excluding the cost of metal beading and other fitting except necessary hinges or pivots as required. Extra for providing and fixing steel beading of approved shape and section with screws instead of glazing clips and met. Sash putty in steel doors, windows, ventilators and composite units. (Steel Ventilators.)	sqm	5.76	3181.80	18327.00

SI. No.	SOR Item No.	Item of Work	Unit	Quantity	Rate (Rs.)	Amount (Rs.)
24	9.48.1	Providing and fixing M.S. grills of requirement pattern in frames of windows etc. with M.S. flat square or round bars etc all complete fixed to steel windows by welding.	kg	2333.76	86.00	200703.00
26	5.22	Reinforcement for RCC work including straightening, cutting, bending, placing in position and bonding all complete.				
26.1	5.22.7A	TMTC-500 8mm dia	kg	20900	56.00	1170400.00
26.2	5.22.7B	TMTC-500 10mm dia	kg	6950	54.70	380165.00
26.3	5.22.7C	TMTC-500 12mm dia	kg	6400	53.40	341760.00
26.4	5.22.7D	TMT-500 16mm dia	kg	7500	54.40	408000.00
26.5	5.22.7E	TMT-500 20mm dia	kg	10700	53.60	573520.00
26.5	5.22.7F	TMT-500 25mm dia	kg	10200	53.60	546720.00
27	10.17	Providing and fixing M.S fan clamp type I or II of 16 mm dia. M.S bar bent to shape with hooked ends in R.C.C slabs during laying including painting the exposed portion of loop, all as per standard design complete.	each	90.00	97.00	8730.00
28	10.33.1	Providing & fixing hand rail by welding etc. to steel ladder railing & staircases railing including applying a priming coat of approved steel primer. MS tube (medium) 40mm nominal bore.	kg	450.00	90.70	40815.00
29	4.17	Making plinth protection 50 mm thick of cement concrete 1:3:6 (1 cement :3 coarse sand : 6 graded stone aggregate 20 mm nominal size) over 75 mm thick bed of dry brick ballast 40 mm nominal size, well rammed and consolidated and grouted with fine sand, including finishing the top smooth.	sqm	46.48	359.80	16724.00
30	5.9.1	Centering and shuttering including strutting, propping etc. and removal of form for foundation, footings, bases of columns etc. for mass concrete.	sqm	177.53	169.00	30003.00
31	5.9.5	Centering and shuttering including strutting, propping etc. and removal of form for Lintel, beams, plinth beams, girders, bressumers and cantilevers.	sqm	722.08	261.70	188968.00
32	5.9.6	Centering and shuttering including strutting, propping etc. and removal of form for Columns, pillars, piers, abutments, posts and struts	sqm	533.52	357.60	190787.00
33	5.9.3	Centering and shuttering including strutting, propping etc. and removal of form for Suspended floors, roofs, landings, balconies and access platform.	sqm	754.84	291.00	219658.00
		PLUMBING & SANITARY WORKS				
34	12.78.2	Providing and fixing on wall face unplasticised PVC (working pressure 4 kgf per sqm) rain water pipes conforming to IS:4985 including jointing with seal ring conforming to IS:5382 leaving 10 mm gap for thermal expansion. 110 mm dia	m	80.00	212.40	16992.00

SI. No.	SOR Item No.	Item of Work	Unit	Quantity	Rate (Rs.)	Amount (Rs.)
35	12.80.2	Providing and fixing unplasticised -PVC pipe clip of approved design to unplasticised PVC rain water pipe / soil waste and vent pipes by means of 50x50x50mm hard wood plugs, screwed with M.S. screws of required length including cutting brick work and fixing on cement mortar(1:4) 1 cement: 4corsa sand and making good the wall etc complete for 110 mm dia pipe	each	80.00	144.50	11560.00
36	17.1.1	Providing and fixing water closet squatting pan (Indian type W.C. pan) with 100 mm sand cast iron P or S tap, 10 litre low white P.V.C. Flushing cistern with manually controlled device (handle level) conforming to IS: 7231 Parryware/Hindware with all fittings and fixtures complete including cutting and making good the walls and floors wherever required. White Vitreous China Orissa pattern W C pan of size 580 x 440 mm with integral type foot rest.	each	2	3049.30	6099.00
37	17.2.2	Providing and fixing white vitreous china pedestal type water closet (European type W.C. pan) with seat and lid, 10 litre low level white P.V.C. flushing cistern, including flush pipe, with manually controlled device (handle lever), conforming to IS: 7231, with all fittings and fixtures complete, including cutting and making good the walls and floors wherever required: W.C. pan with ISI marked black solid plastic seat and lid	each	10	2903.00	29030.00
38	17.4	Providing and fixing white vitreous china flat back or wall corner type lipped front urinal basin of 430x260x350 mm and 340x410x265 mm sizes respectively with automatic flushing cistern with standard flush pipe and C.P. brass spreaders with brass unions and G.I clamps complete, including painting of fittings and brackets, cutting and making good the walls and floors wherever required:				
	17.4.3	Range of three urinal basins with 10litre white P.V.C. automatic flushing cistern	each	12	6205.20	74462.00
39	17.7.4	Providing and fixing wash basin with C.I. brackets, 15 mm C.P. brass pillar taps, 32 mm C.P. brass waste of standard pattern, including painting of fittings and brackets, cutting and making good the walls wherever require: White Vitreous China Wash basin size 550 x 400 mm with a single 15 mm C.P. brass pillar taps.	each	8	1604.90	12839.00
39	17.10.1	Providing and fixing Stainless Steel A ISI 304 (18/8) kitchen sink as per IS: 13983 with C.I. brackets and stainless steel plug 40 mm, including painting of fittings and brackets, cutting and making good the walls wherever required: Kitchen sink with drain board 510x1040 mm bowl depth 250 mm	each	6	7099.60	42598.00
40	17.28.2.1	Providing and fixing P.V.C. waste pipe for sink or wash basin including P.V.C. waste fittings complete. Flexible pipe 32 mm dia	each	25	76.10	1903.00
40	17.28.2.2	Providing and fixing P.V.C. waste pipe for sink or wash basin including P.V.C. waste fittings complete. Flexible pipe 40 mm dia	each	15	78.50	1178.00

SI. No.	SOR Item No.	Item of Work	Unit	Quantity	Rate (Rs.)	Amount (Rs.)
41	17.32.2	Providing and fixing mirror of superior glass (of approved quality) and of required shape and size with plastic moulded frame of approved make and shade with 6 mm thick hard board backing: Rectangular shape 453 x 357 mm	each	12	636.90	7643.00
42	17.33	Providing and fixing 600 x 120 x 5 mm glass shelf with edges round off, supported on anodised alluminium angle frame with C.P. brass brackets and guard rail complete fixed with 40 mm long screws, rawl plugs etc., complete.	each	12	473.70	5684.00
43	18.8.1	Providing and fixing Chlorinated Polyvinyl Chloride (CPVC) pipes, having thermal stability for hot & cold water supply including all CPVC plain & brass threaded fittings including fixing the pipe with clamps at 1.00 m spacing. This includes joining of pipes & fittings with one step CPVC solvent cement and the cost of cutting chases and making good the same including testing of joints complete as per direction of E/I Concealed work including cutting chases and making good the same. 15 mm nominal outer dia Pipes	m.	75	221.4	16605.00
44	18.9	Providing and fixing Chlorinated Polyvinyl Chloride (CPVC) pipes, having thermal stability for hot & cold water supply including all CPVC plain & brass threaded fittings This includes jointing of pipes & fittings with one step CPVC solvent cement, trenching, refilling & testing of joints complete as per direction of E/I.				
44.1	18.9.2	20 mm nominal outer dia Pipes (External work)	m.	100	147.30	14730.00
44.2	18.9.3	25 mm nominal outer dia Pipes (External work)	m.	50	193.60	9680.00
45	18.48	Providing and placing on terrace (at all floor levels) polyethylene water storage tank ISI: 12701 marked with cover and suitable locking arrangement and making necessary holes for inlet, outlet and overflow pipes but without fittings and the base support for tank.	litre	4000	6.60	26400.00
46	18.49	Providing and fixing C.P. brass bib cock of approved quality conforming to IS:8931 15 mm nominal bore		18	481.60	8669.00
47	18.55.2	Providing and fixing PTMT stop cock of approved quality and colour. 20 mm nominal bore, 89 mm long, weighing not less than 88 gms	each	20	175.30	3506.00
48	19.6.2	Providing and laying non-pressure NP2 class (light duty) R.C.C. pipes with collars jointed with stiff mixture of cement mortar in the proportion of 1:2 (1 cement : 2 fine sand) including testing of joints etc. complete: 150 mm dia R.C.C. pipe	m.	40	329.40	13176.00
49	19.27.1	Constructing brick masonry road gully chamber 50x45x60 cm with bricks in cement mortar 1:4 (1cement : 4 coarse sand) including 500x450 mm precast R.C.C. horizontal grating with frame complete as per standard design : With common burnt clay F.P.S. (non modular) bricks of class designation 7.5	each	6	3384.80	20309.00

SI. No.	SOR Item No.	Item of Work	Unit	Quantity	Rate (Rs.)	Amount (Rs.)
50	19.30.3.1	Constructing brick masonry chamber for Underground C.I. Inspection Chamber and bend with 7.5 class designation bricks in cement mortar 1:4, C.I. Cover with frame (light duty) 455x610 mm internal dimensions, total weight of cover with frame to be not less than 38 kg. (weight of cover 23 kg. and weight of frame 15 kg.), RCC top slab with 1:1.5:3 mix, foundation concrete 1:5:10 mix, inside plastering 12 mm thickness. with cement mortar 1:3 finished smooth with a floating coat of neat cement on walls and bed concrete etc. complete as per standard design. Inside dimensions 600x850 mm and 45cm deep for pipe line with three or more inlets: With common burnt clay F.P.S. (non modular) bricks of class designation 7.5	each	2	5352.70	10705.00
51	19.32.1	Making soak pit 2.5 m diameter 3.0 metre deep with 45 x 45 cm dry brick honey comb shaft with brick and S.W. drain pipe 100 mm diameter, 1.8 m long complete as per standard design. With common burnt clay F.P.S. (non modular) bricks of class designation 7.5	each	1	28775.50	28776.00
52	CST	Construction of Septic Tank complete (as per detailed)	each	1	84878.00	84878.00
53	MTW	Providing all labour, tools and material for manual bored Tube well of size 125 x 40 mm complete job including supply and installation of 1 H.P Submerssible pump (as per detailed attached)	each	1	60432.00	60432.00
54	1.3	ELECTRICAL ITEMS OF WORK Wiring for light point/ fan point/ exhaust fan point/ call bell point with 1.5 sq.mm FR PVC insulated copper conductor single core cable in surface / recessed medium class PVC conduit, with modular switch, modular plate, suitable GI box and earthing the point with 1.5 sq.mm FRLS PVC insulated copper conductor single core cable etc. as required.				
54.1	1.3.2	Group B	point	20	567.00	11340.00
54.2	1.3.3	Group C	point	120	675.00	81000.00
55	1.4	Wiring for twin control light point with 1.5 sq.mm FR PVC insulated copper conductor single core cable in surface / recessed medium class PVC conduit, 2 way modular switch, modular plate, suitable GI box etc. as required.	point	6	720.00	4320.00
56	1.5	Wiring for light/ power plug with 2X4 sq. mm FR PVC insulated copper conductor single core cable in surface/ recessed medium class PVC conduit alongwith 1 No. 4 sq. mm FR PVC insulated copper conductor single core cable for loop earthing as required.	m.	400	193.00	77200.00
57	1.7	Wiring for circuit/ submain wiring alongwith earth wire with the following sizes of FR PVC insulated copper conductor, single core cable in surface/ recessed medium class PVC conduit as required.				
57.1	1.7.2	2x2.5 sqmm + 1x2.5 sq mm earth wire	m.	300	150.00	45000.00
57.2	1.7.3	2x4 sqmm + 1x4 sqmm earth wire (For AC, Industrial Socket)	m.	10	193.00	1930.00

SI. No.	SOR Item No.	Item of Work	Unit	Quantity	Rate (Rs.)	Amount (Rs.)
57.3	1.7.5	2x10 sqmm + 1x6 sqmm earth wire	m.	10	417.00	4170.00
58	1.16	Supplying and drawing, following pair, 0.5 sq.mm FR PVC insulated annealed copper conductor, unarmoured telephone cable in the existing surface / recessed steel / PVC conduit as required.				
	1.16.2	2 pair	m.	300	19.00	5700.00
59	1.17	Supplying and drawing co-axial TV cable RG-6 grade, 0.7 mm solid copper conductor PE insulated, shielded with fine tinned copper braid and protected with PVC sheath in the existing surface/ recessed steel/ PVC conduit as required.	m.	300	24.00	7200.00
60	1.29	Supplying and fixing metal/PVC box of 150 mm X 75 mm X 60 mm deep (nominal size) on surface or in recess with suitable size of phenolic laminated sheet cover in front including providing and fixing 3 pin 5/6 A socket outlet and 5/6 A piano type switch, connections, painting etc. as required		30	199.00	5970.00
61	1.30	Supplying and fixing metal/PVC box of 180 mm X 100 mm X 60 mm deep (nominal size) on surface or in recess with suitable size of phenolic laminated sheet cover in front including providing and fixing 6 pin 5/6 and 15/16 A socket outlet and 5/6 & 15/16A piano type switch, connections, painting etc. as required	each	15	313.00	4695.00
62	1.24	Supplying and fixing following modular type switch / socket on the existing modular plate and switch box including connections but excluding modular plate etc as required.				
62.1	1.24.1	5/6 A switch	each	50	98.00	4900.00
62.2	1.24.2	2 way, 5/6 A switch	each	6	108.00	648.00
62.3	1.24.3	15/16 A switch	each	10	125.00	1250.00
62.4	1.24.4	3 pin 5/6 A socket outlet	each	30	120.00	3600.00
62.2	1.24.6	Telephone socket outlet	each	10	103.00	1030.00
62.5	1.24.7	TV antenna socket outlet	each	15	103.00	1545.00
63	1.25	Supplying and fixing stepped type electronic fan regulator on the existing modular plate switch box including connections but excluding modular plate etc. as required.	each	24	387.00	9288.00
64	1.33	Supplying and fixing 3 pin, 6A ceiling rose on the existing junction box/ wooden block including connection etc as required.	each	40	35.00	1400.00
65	1.34	Supplying and fixing batten / angle holder including connection etc as required.	each	50	48.00	2400.00
66	2.12	Supplying and fixing following rating, 240/415 V, "C" curve, miniature circuit breaker suitable for inductive load of following poles in the existing MCB DB complete with connections, testing and commissioning etc. as required				
66.1	2.12.1	6 to 32 amp, Single Pole	each	20	208.00	4160.00
66.2	2.12.2	6 to 32 amp, SPN	each		340.00	
66.3	2.12.3	40 amp, Single Pole and neutral	each	8	819.00	6552.00

SI. No.	SOR Item No.	Item of Work	Unit	Quantity	Rate (Rs.)	Amount (Rs.)
67	2.9	Supplying and fixing of following way, horizontal type three pole and neutral, sheet steel, MCB distribution board, 415 volts, on surface/recess, complete with tinned copper bus bar, neutral bus bar, earth bar, din bar, detachable gland plate, interconnections, powder painted including earthing etc. as required (But without MCB/RCCB/ISOLATOR).				
	2.9.4	4 Ways (4+12 ways) double door	each	6	2971.00	17826.00
68	2.17	Supplying and fixing following rating, double pole, (single phase and neutral), 240 V, residual current circuit breaker (RCCB), having a sensitivity current 30 mA in the existing MCB DB complete with connections, testing and commissioning etc. as required.				
68.1	2.17.3	63 A	each	6	3277.00	19662.00
72	2.14	Supplying and fixing single pole blanking plate in the existing MCB DB complete etc. as required	each	40	16.00	640.00
73	3.6	Earthing with copper earth plate 600mmx 600mm x 3mm thick including accessories and providing masonry enclosure with cover plate having locking arrangement and watering pipe of 2.7 meter long etc with charcoal/cock and salt as required.	set	2	11703.00	23406.00
74	3.7	Supplying and laying 6 SWG G.I. wire at 0.50 meter below ground level for conductor earth electrode, including connection/ termination with GI thimble etc. as required	m.	20	18.00	360.00
75	3.15	Providing and fixing 25 mm X 5 mm G.I. strip on surface or in recess for connections etc. as required.	m.	100	141.00	14100.00
76	XLPE35	Supplying of 3.5 core 35 Sqmm XLPE PVC insulated and sheathed armoured cable with alluminium conductor of approved make for working voltage upto and including 1100 volts. (material rate x 1.15 x 1.01)	m.	150	351.90	52785.00
77	7.1	Laying of one number PVC insulated and PVC Sheathed / XLPE power cable of 1.1 KV grade of following size direct in ground including excavation, sand cushioning, protective covering and refilling the trench etc as required.				
77.1	7.1.1	Upto 35 sqmm	m.	150	149.00	22350.00
79	2.3	Supplying and fixing following capcity TP&N disconnector fuse switch unit inside the existing panel board with IS marked HRC fuses including drilling holes in cubical panel making connections etc. as required.				
79.1	2.3.3	100 A TP&N	each		5812.00	
80	4.2	Providing and fixing of lightning conductor finial, made of 25 mm dia 300 mm long, G.I. tube, having single prong at top, with 85 mm dia 6 mm thick G.I. base plate including holes etc. complete as required	each	1	371.00	371.00
81	4.7	Providing and fixing G.I. tape 20 mm X 3 mm thick on parapet or on surface of wall for lightning conductor complete as required. (For horizontal run)	m.	20	67.00	1340.00
82	4.8	Providing and fixing G.I. tape 20 mm X 3 mm thick on parapet or on surface of wall for lightning conductor complete as required. (For vertical run)	m.	20	86.00	1720.00

SI. No.	SOR Item No.	Item of Work	Unit	Quantity	Rate (Rs.)	Amount (Rs.)
83	2.5.3	Providing & fixing following capacity busbar chamber with 4 strips of suitable size made of copper, heavy duty, complete with all accessories including connections, earthing the body etc. as required 200 Amps	each	1	6360.00	6360.00
84		CARRIAGE OF MATERIALS (Rates inclusive of CESS)				
84.1		Local Sand	cum	193.66	181.50	35149.00
84.2		Coarse Sand	cum	327.81	2141.20	701907.00
84.3		Stone Chips	cum	357.03	1875.90	669753.00
84.4		Bricks	%o no.	167018	531.00	88687.00
84.6		Cement	MT	287.200	282.30	81077.00
84.7		Steel	MT	62.650	282.30	17686.00
88		Add extra cost of material for Darbhanga Zone w.r.t Gaya Zone (as per BCD SOR)				
88.1		Bricks	%o no.	167018	370.80	61930.00
88.2		Cement	MT	287.200	319.00	91617.00
		Total (Schedule Items)				14697974.00
		Non Schedule Items (on Tendered Rate)				
89.2	SP01	Providing and fixing uPVC soil, waste and vent pipes including cut length pipes as required, fixing the exposed pipe with clamps at 1.00 m spacing, joining of pipes & fittings with one step PVC solvent cement and the cost of cutting chases and making good the same including testing of joints complete as per direction of E/I. 110 mm dia	m	50	380.00	19000.00
90.2	SP03	Supplying fitting and fixing following uPVC (soil, waste and vent) pipe fittings complete				
90.3	SP04	DOOR TEE 110 mm dia	each	10	300.00	3000.00
90.4	SP05	DOOR BEND 110 mm dia	each	20	300.00	6000.00
90.5	SP06	BEND 45 / 87.5 degree 110 mm dia	each	10	350.00	3500.00
90.6	SP07	VENT COWEL 110 mm dia	each	8	350.00	2800.00
90.7	SP08	FLOOR TRAP 110X110 mm dia	each	12	310.00	3720.00
		FIRE EXTINGUISHER				
91.7	FE	Brand new ISI marked Life Guard ABC type multipurpose Fire Extinguishers 4 Kgs. Capacity, fitted with pressure gauge complete in all respects, ready to use, complete installation kit.	each	10	3000.00	30000.00
		Total (Non Schedule Items)				68020.00
		Grand Total				14765994.00

		GUARD ROOM				
	Based or	Schedule Rate : BCD Bihar -2016 & DSR - 201	16			
SI. No.	SOP	Item of Work	Unit	Quantity	Rate (Rs.)	Amount (Rs.)
1	2	3	4	5	6	7
		Civil Work				
1	2.8.1	Earth work in excavation in foundation trenches or drains (not exceeding 1.5 m in width or 10 sqm on plan) including dressing of sides and ramming of bottoms, lift upto 1.5 m including getting out the excavated soil and disposal of surplus excavated soil as directed, within a lead of 50 m. All Kinds of soil	cum	12.96 cum	230.50	2987.00
2	2.26	Filling available excavated earth (excluding rock) in trenches, plinth, sides of foundations etc. in layers not exceeding 20 cm in depth: consolidating each deposited layer by ramming and watering.	cum	12.96 cum	74.50	966.00
3	2.28	Supplying and Filling in plinth with local sand and under floors including watering, ramming consolidating and dressing complete.	cum	11.62 cum	204.40	2375.00
4	11.72	Providing designation 100A one brick flat soling joints filled with local sand including cost of watering taxes royalty all complete as per building specification and	sqm	19.56 sqm	253.80	4964.00
5	4.1.5	Providing and laying in position cement concrete of specified grade excluding the cost of centering and shuttering-all work upto plinth level. 1:3:6 (1 Cement: 3 coarse sand:6 graded stone aggregate 20mm nominal size)	cum	1.22 cum	2775.70	3386.00
6	5.1.1	Providing and laying in position specified grade of reinforced cement concrete excluding the cost of centering, shuttering, finishing & reinforcement - all work upto plinth level. 1:1:2 (1cement: 1 coarse sand: 2 graded stone aggregate 20mm nominal size)	cum	5.55 cum	6035.20	33495.00
7	5.2.1	Reinforced cement concrete work in wall (any thickness), including attached pilasters, buttresses, plinth and string courses, fillets, columns, pillars, piers, abutments, posts and struts, etc. up to floor five level excluding cost of centering, shuttering, finishing and reinforcement.; 1:1:2 (1cement: 1 coarse sand: 2 graded stone aggregate 20mm nominal size)	cum	2.43 cum	6644.60	16146.00
8	5.3.1b	Reinforced cement concrete work in beams, suspended floors, roofs having slope upto 15 degree, landings, balconies, shelves, chajjas, lintels, bands, plain window sills, staircases and spiral stair cases upto floor five level excluding the cost of centering, shuttering, finishing and reinforcement with 1:2:4 (1 cement:2 coarse sand:4graded stone aggregate 20 mm nominal size). Add or deduct for providing richer or leaner mixes respectively at all floor levels. Providing M-15grade R.C.C instead of M-20 grade R.C.C, Proiding M-25 grade R.C.C. instead of M-20 grade R.C.C.	cum	4.29 cum	5319.10	22819.00
9	6.1.14A	Brick work with bricks of class designation 100A in foundations and plinth in cement mortar 1:6 (1cement	cum	4.56 cum	4490.60	20477.00

:6 coarse sand)

SI. No.	SOR Item No.	Item of Work	Unit	Quantity	Rate (Rs.)	Amount (Rs.)
10	6.1.14A + 6.3A	Brick work with bricks of class designation 100A in foundations and plinth in : Cement mortar 1:6 (1 cement: 6 coarse sand) Extra for Brick work in superstructure above plinth level upto floor V level	cum	8.33 cum	5003.90	41682.00
11	13.11.4	12mm thick Cement plaster of mix 1:6 (1 cement : 6 coarse sand)	sqm	37.21 sqm	101.20	3766.00
12	13.13.4	20 mm cement plaster of mix ; 1:6 (1 cement : 6 coarse sand)	sqm	66.22 sqm	140.40	9297.00
13	13.24.2	6mm thick Cement plaster of Ceiling mix 1:4 (1 cement : 4 coarse sand)	sqm	9.30 sqm	87.40	813.00
14	11.26	Kota stone slab flooring over 20 mm (average) thick base laid over and jointed with grey cement slurry mixed with pigment to match the shade of the slab including rubbing and polishing complete . Base with CM 1:4 20 to 25 mm thick	sqm	14.73 sqm	998.30	14705.00
15	10.14.1	Providing and fixing T-iron frames for doors. windows and ventilators of mils steel Tee-sections, joints miltred and welded with 15x3 mm lugs 10 cm long embedded in cement concerete blocks 15x10x10 cm of 1:3:6 (1 cement: 3 coarse sand: 6 graded stone aggregate 20 mm nominal size) or with wooden plugs and screws or rawl plugs and screws or with fixing clips or with bolts and nuts as required including Fixing with carbon steel galvanised dash fastener of required dia and size (to be paid for separately).	kg	18.20 kg	70.90	1290.00
16	9.21.1	Providing and fixing flush door shutters conforming to IS: 2202 (Part-I) non-decorative type core of block board construction with frame of 1st class hard wood and well matched commercial 3 ply veneering with vertical grains or cross bands and face veneers on both faces of shutters. 35 mm thick including	sqm	2.10 sqm	1698.20	3566.00
17	9.100.1	Providing and fixing alluminium handles, ISI marked, anodised (anodic coating not less than grade AC 10 as per IS: 1868) transparent or dyed to required colour or shade, with necessary screws etc. complete: 125 mm	each	2 no.	69.40	139.00
18	9.97.1	Providing and fixing alluminium tower bolts, ISI marked, anodised (anodic coating not less than grade AC 10 as per IS: 1868), transparent or dyed to required colour or shade, with necessary screws etc. complete: 300 x 10 mm	each	1 no.	111.70	112.00
19	9.96.1	Providing and fixing alluminium sliding door bolts, ISI marked, anodised (anodic coating not less than grade AC 10 as per IS: 1868), transparent or dyed to required colour or shade, with nuts and screws etc. complete: 300 x 16 mm	each	1 no.	218.70	219.00

SI. No.	SOR Item No.	Item of Work	Unit	Quantity	Rate (Rs.)	Amount (Rs.)
20	10.12.1 + 10.13B	Providing and fixing glazed steel doors, windows or ventilators of standard rolled steel sections, joints mitered and welded with 15x3 mm M.S. lugs10cm long with steel legs embedded in cement concrete blocks 15x10x10cm. of (1:3:6) or with wooden plugs and screws or rawl plugs and screws or with fixing clips or with bolts and nuts as required, including providing and fixing of glass panels with glazing clips and special metal-sash putty of approved make complete including applying a priming coat of approved steel primer excluding the cost of metal beading and other fitting except necessary hinges or pivots as required. Extra for providing and fixing steel beading of approved shape and section with screws instead of glazing clips and met. Sash putty in steel doors, windows, ventilators and composite units. (Steel window)	sqm	3.00 sqm	3175.00	9525.00
21	9.48.1	Providing and fixing M.S. grills of requirement pattern in frames of windows etc. with M.S. flat square or round bars etc all complete fixed to steel windows by welding.	kg	54.00 kg	86.00	4644.00
22	5.22	Reinforcement for RCC work including straightening, cutting, bending, placing in position and bonding all complete.				
22.1	5.22.7A	TMTC-500 8mm dia	kg	1200 kg	56.00	67200.00
22.2	5.22.7C	TMTC-500 12mm dia	kg	1000 kg	53.40	53400.00
23	10.17	Providing and fixing M.S fan clamp type I or II of 16 mm dia. M.S bar bent to shape with hooked ends in R.C.C slabs during laying including painting the exposed portion of loop, all as per standard design complete.	each	1 no.	97.00	97.00
24	13.80A.2	Providing and applying white cement based putty of average thickness 2 mm, of approved brand and manufacturer, over the plastered wall surface to prepare the surface even and smooth complete.	sqm	112.73 sqm	118.40	13347.00
25	13.46.1	Finishing walls with Acrylic Smooth exterior paint of required shade :New work (Two or more coat applied @ 1.67 ltr/ 10 sqm over and including priming coat of exterior primer applied @ 2.20 kg/ 10 sqm)	sqm	66.22 sqm	71.10	4708.00
26	13.77.2	Distempering with oil bound washable distemper of approved brand and manufacture to give an even shade New work (two or more coats) over and including priming coat with cement primer.	sqm	46.51 sqm	69.10	3214.00
27	13.81.1	Applying priming coat with ready mixed pink or grey primer of approved brand and manufacture on wood work (hard and softwood)	sqm	4.62 sqm	26.70	123.00
28	13.81.3	Applying priming coat with ready mixed zinc chromate yellow primer of approved brand and manufacture on steel galvanized iron/steel work.	sqm	6.00 sqm	22.80	137.00
29	13.93.1	Painting with synthetic enamel paint of approved brand and manufacture to give an even shade two or more coats on new work (wood & steel)	sqm	10.62 sqm	54.10	575.00

SI. No.	SOR Item No.	Item of Work	Unit	Quantity	Rate (Rs.)	Amount (Rs.)
30	4.17	Making plinth protection 50 mm thick of cement concrete 1:3:6 (1 cement :3 coarse sand : 6 graded stone aggregate 20 mm nominal size) over 75 mm thick bed of dry brick ballast 40 mm nominal size, well rammed and consolidated and grouted with fine sand, including finishing the top smooth.	sqm	9.60 sqm	359.80	3454.00
31	5.9.1	Centering and shuttering including strutting, propping etc. and removal of form for foundation, footings, bases of columns etc. for mass concrete.	sqm	16.10 sqm	169.00	2721.00
32	5.9.5	Centering and shuttering including strutting, propping etc. and removal of form for Lintel, beams, plinth beams, girders, bressumers and cantilevers.	sqm	29.78 sqm	261.70	7793.00
33	5.9.6	Centering and shuttering including strutting, propping etc. and removal of form for Columns, pillars, piers, abutments, posts and struts	sqm	32.40 sqm	357.60	11586.00
34	5.9.3	Centering and shuttering including strutting, propping etc. and removal of form for Suspended floors, roofs, landings, balconies and access platform.	sqm	19.13 sqm	291.00	5567.00
		ELECTRICAL ITEMS OF WORK				
35	1.3	Wiring for light point/ fan point/ exhaust fan point/ call bell point with 1.5 sq.mm FR PVC insulated copper conductor single core cable in surface / recessed medium class PVC conduit, with modular switch, modular plate, suitable GI box and earthing the point with 1.5 sq.mm FRLS PVC insulated copper conductor single core cable etc. as required.				
	1.3.2	Group B	point	6 point	567.00	3402.00
36	1.7	Wiring for circuit/ submain wiring alongwith earth wire with the following sizes of FR PVC insulated copper conductor, single core cable in surface/ recessed medium class PVC conduit as required.	роше	o point	007.00	0402.00
	1.7.2	2x2.5 sqmm + 1x2.5 sq mm earth wire	m.	30.00 m.	150.00	4500.00
37	1.30	Supplying and fixing metal/PVC box of 180 mm X 100 mm X 60 mm deep (nominal size) on surface or in recess with suitable size of phenolic laminated sheet cover in front including providing and fixing 6 pin 5/6 and 15/16 A socket outlet and 5/6 & 15/16A piano type switch, connections, painting etc. as required	each	2 no.	313.00	626.00
38	1.23	Supplying and fixing following piano type switch/ socket on the existing switch box/ cover including connections etc. as required.				
38.1	1.23.1	5/6 A Switch	each	6 no.	32.00	192.00
38.2	1.23.4	3 pin 5/6 A socket outlet	each	2 no.	44.00	88.00
39	1.25	Supplying and fixing stepped type electronic fan regulator on the existing modular plate switch box including connections but excluding modular plate etc. as required.	each	1 no.	387.00	387.00
40	1.33	Supplying and fixing 3 pin, 6A ceiling rose on the existing junction box/ wooden block including connection etc as required.	each	2 no.	35.00	70.00

SI. No.	SOR Item No.	Item of Work	Unit	Quantity	Rate (Rs.)	Amount (Rs.)
41	1.34	Supplying and fixing batten / angle holder including connection etc as required.	each	2 no.	48.00	96.00
42	2.12	Supplying and fixing following rating, 240/415 V, "C" curve, miniature circuit breaker suitable for inductive load of following poles in the existing MCB DB complete with connections, testing and commissioning etc. as required				
	2.12.2	6 to 32 amp, SPN	each	1 no.	340.00	340.00
43		CARRIAGE OF MATERIALS (Rates inclusive of CESS)				
43.1		Local Sand	cum	12.01 cum	181.50	2180.00
43.2		Coarse Sand	cum	11.91 cum	2141.20	25502.00
43.3		Stone Chips	cum	11.58 cum	1875.90	21723.00
43.4		Bricks	%o no.	5864 no.	531.00	3114.00
43.6		Cement	MT	6.800 MT	282.30	1920.00
43.7		Steel	MT	2.200 MT	282.30	621.00
44		Add extra cost of material for Darbhanga Zone w.r.t Gaya Zone (as per BCD SOR)				
44.1		Bricks	%o no.	5864 no.	370.80	2174.00
44.2		Cement	MT	6.800 MT	319.00	2169.00
		Total (Schedule Items)				440399.00
		Non Schedule Items (on Tendered Rate)				
45.2	FE	Brand new ISI marked Life Guard ABC type multipurpose Fire Extinguishers 4 Kgs. Capacity, fitted with pressure gauge complete in all respects, ready to use, complete installation kit.	each	1 no.	3000.00	3000.00
		Total (Non Schedule Items)				3000.00
		Grand Total				443399.00

Detailed Estimate and Abstract of Cost for Phase II work of DIET Campus at Narar, Madhubani **CAMPUS DEVELOPMENT & LAND SCAPPING** Based on Schedule Rate: BCD Bihar -2016 & DSR - 2016 SOR Rate Amount SI. No. Item of Work Unit Quantity Item No. (Rs.) (Rs.) 5 1 4 2 3 7 6 Campus Filling Supplying and Filling in plinth with local sand and 1 2.28 2027.00 floors including watering, cum 204.40 414319.00 cum consolidating and dressing complete. 1.1 Carriage of Local sand by an average lead 3.00 2027.00 181.50 367901.00 cum cum LAND SCAPPING & PLANTATION 23.14.2 Digging holes in ordinary soil and refilling the same 1 with the excavated earth mixed with manure or sludge in the ratio of 2:1 by volume (2 parts of stacked volume of earth after reduction by 20%: 1 part of stacked volume of manure after reduction by 8%) flooding with water, dressing including removal of 220 no. 42.20 9284.00 rubbish and surplus earth, if any with all leads and lifts (cost of manure, sludge or extra good earth if needed to be paid for separately): Holes 60 cm dia. And 60 cm deep. 23.2 Supplying and stacking of good earth at site including 2 royalty but excluding carriage (earth measured in 31.94 cum 85.50 2731.00 stacks will be reduced by 20% for payment). cum Carriage of good Earth from a ave. lead of 2 km. 23.2d 3 31.94 186.00 5941.00 cum cum Supplying and stacking at site dump manure from 4 23.4.1 approved source, excluding carriage (manure 7.99 measured in stacks will be reduced by 8% for cum 25.00 200.00 cum payment) Screened through sieve of I.S. designation 20 mm 5 23.3 Supplying and stacking Sludge at site including 7.99 royalty and carriage (Sludge measusred in stacks will 241.60 1930.00 cum cum be reduced by 8% for payment) 6 23.9 Mixing earth and sjudge or manure in porportion 47.92 cum 12.40 594.00 specified or directed. cum 7 Spreading of sludge, dump manure or/and good earth 23.8 in required thickness (Cost of sludge, dump manure 47.92 cum 18.00 863.00 or/and good earth to be paid separately). cum **TUBE WELL & PIPELINE WORK** Providing all labour, tools and material for manual MTW bored Tube well of size 125 x 40 mm complete job including supply and installation of 1 H.P. each 1 no. 60432.00 60432.00 Submerssible pump (as per detailed attached) Pipe line work to irrigate plantation 18.9 Providing and fixing Chlorinated Polyvinyl Chloride (CPVC) pipes, having thermal stability for hot & cold water supply including all CPVC plain & brass threaded fittings This includes jointing of pipes & fittings with one step CPVC solvent cement, trenching, refilling & testing of joints complete as per direction of E/I.

SI. No.	SOR Item No.	Item of Work	Unit	Quantity	Rate (Rs.)	Amount (Rs.)
	18.9.2	20 mm nominal outer dia Pipes (External work)	m.	320.00 m.	147.30	47136.00
	18.54.1	Providing and fixing PTMT bib cock of approved quality and colour. 15mm nominal bore, 86 mm long, weighing not less than 88 gms	each	15 no.	138.70	2081.00
		APPROACH ROAD, PATHWAYS & DRAIN				
		Length of Road = 742.00 m., Length of Drain = 70.00 m.				
1	2.28	Supplying and Filling in plinth with local sand and under floors including watering, ramming consolidating and dressing complete.	cum	493.43 cum	204.40	100857.00
8	11.72	Providing designation 100A one brick flat soling joints filled with local sand including cost of watering taxes 2263 10		574375.00		
9	11.73	Providing designation 100A one brick on edge soling joints filled with local sand including cost of watering taxes royalty all complete as per building specification and direction of E/I.	tering 2263.10 427.00 0040		921082.00	
10	4.1.3	Providing and laying in position cement concrete of specified grade excluding the cost of centering and shuttering-all work upto plinth level. 1:2:4 (1 Cement: 2 coarse sand:4 graded stone aggregate 20mm nominal size)	cum	339.47 cum 3323.10 1128093.0		1128093.00
11	5.9.1	Centering and shuttering including strutting, propping etc. and removal of form for foundation, footings, bases of columns etc. for mass concrete.	sqm	222.60 sqm	169.00	37619.00
	15.9 (RCD)	Providing Dry Rubble flooring with approved size and type of Rubble (Stone), all complete	cum	133.56 cum	1336.00	178436.00
	8.2A (RCD)	Cast in Situ Cement Concrete M 20 Kerb with Channel (Construction of cement concrete kerb with channel with top and bottom width 115 and 165 mm respectively, 250 mm high in M 20 grade PCC on	m	1484.00 m	362.00	537208.00
12	6.47A	Providing 250mm wide brick drain in cement mortar (1:6) with av. 150mm. Clear depth and 250mm apron including cost of E/W involved with 75mm cement concrete (1:4:8) over one brick designation 100-A flat soling in proper grade and slope at the base.the drain duly.plastered in CM. (1:3) with punning over exposed surface all complete as per building specification and dir of E/I.	m	70.00 m	970.50	67935.00
12		CARRIAGE OF MATERIALS (Rates inclusive of CESS)				
12.1		Local Sand	cum	629.21 cum	181.50	114202.00
12.2		Coarse Sand	cum	151.06 cum	2141.20	323450.00
12.3		Stone Chips	cum	302.13 cum	1875.90	566766.00
12.4		Bricks	%o no.	194808	531.00	103443.00
12.5		Cement	MT	no. 108.650 MT	282.30	30672.00
13		Add extra cost of material for Darbhanga Zone w.r.t Gaya Zone (as per BCD SOR)				

SI. No.	SOR Item No.	Item of Work	Unit	Quantity	Rate (Rs.)	Amount (Rs.)
13.1		Bricks	%o no.	194808 no.	370.80	72235.00
13.2		Cement	MT	108.650 MT	319.00	34659.00
		Total (Schedule Items)				5707744.00
		Non Schedule Items (on Tendered Rate)				
14.2	MR	Procurement and planting of species (Trees, Shrubs, ground covers and creepers) including watering / irrigation controlling plant disease, pests and weeds, supporting with sturdy stake (as and when required) manuring, prunning and maintetance for 3 month after planting, all complete.				
15.2		Best quality Health shrubs of species				
15.3		shurbs / Hedge	each	25 no.	30.00	750.00
15.4		Marigold	each	20 no.	15.00	300.00
15.5		Roses	each	25 no.	25.00	625.00
15.6		Oleander	each	25 no.	50.00	1250.00
15.7		Cycus	each	15 no.	50.00	750.00
15.8		Golden Duranta (ht 6")	each	15 no.	25.00	375.00
15.9		Hamelia	each	15 no.	50.00	750.00
16		Plumeria Albba (Champa)	each	15 no.	200.00	3000.00
16.1		Lantanna Depressa	each	15 no.	150.00	2250.00
16.2		Best quality healthy trees				
16.3		Amaltas	each	15 no.	25.00	375.00
16.4		Ashoka	each	15 no.	25.00	375.00
16.5		Royal Palm	each	15 no.	150.00	2250.00
16.6		Neem	each	5 no.	15.00	75.00
		Total (Non Schedule Items)				13125.00
		Grand Total				5720869.00

7001	SF
7002	BFS
7003	BES
7004	
7005	PC15
7006	
7007	
7008	
7009	
7010	
7011	
7012	
7013	
7014	

D	etailed Es	timate and Abstract of Cost for Phase II work	of DIET	Campus at	Narar, Mac	lhubani
		CYCLE / MOTOR CYCLE S				
	Based on SOR	Schedule Rate : BCD Bihar -2016 & DSR - 201			Rate	Amount
SI. No.	Item No.	Item of Work	Unit	Quantity	(Rs.)	(Rs.)
1	2	3 4		5	6	7
		Portico (In front of Institutional Building)				
1	2.28	Supplying and Filling in plinth with local sand and under floors including watering, ramming consolidating and dressing complete.	cum	4.80 sqm	204.40	981.00
2	11.72	Providing designation 100A one brick flat soling joints filled with local sand including cost of watering taxes royalty all complete as per building specification and direction of E/I.	sqm	48.00 sqm	253.80	12182.00
3	4.1.3	Providing and laying in position cement concrete of specified grade excluding the cost of centering and shuttering-all work upto plinth level. 1:2:4 (1 Cement: 2 coarse sand:4 graded stone aggregate 20mm nominal size)	Providing and laying in position cement concrete of specified grade excluding the cost of centering and shuttering-all work upto plinth level. 1:2:4 (1 cum Cement: 2 coarse sand:4 graded stone aggregate 7.20 cum		23926.00	
4	5.1.3	Providing and laying in position specified grade of reinforced cement concrete excluding the cost of centering, shuttering, finishing & reinforcement - all work upto plinth level. 1:2:4 (1cement: 2 coarse sand: 4graded stone aggregate 20mm nominal size)		3984.50	1076.00	
5	13.11.2	coalse sailu)		114.70		
6	5.22	Reinforcement for RCC work including straightening, cutting, bending, placing in position and bonding all complete.				
6.1	5.22.7A	TMTC-500 8mm dia kg 15.00 kg 56.0		56.00	840.00	
6.2	5.22.7B	TMTC-500 10mm dia kg 35.00 kg 54.70		54.70	1915.00	
7	10.16.1	Steel work in built up tubular trusses including cutting, hoisting, fixing in position and applying a priming coar of approved steel primer, welded and bolted including special shaped washers etc. complete: Hot finished welded type tubes		108914.00		
8	12.1.4	Providing corrugated G.S. sheet roofing fixed with G.I.J. or hooks, bolts and nuts 8 mm diameter with bitumen and G. I. limpet washers or with G.I. limpet washers filled with white lead and including a coat of approved steel primer and two coats of approved paint on over lapping of sheets complete (upto a pitch of 60°) excluding the cost or purlins, rafters and trusses 0.8mm thick with zinc coating not less than 275 gm/sqm	sqm	54.18 sqm	729.60	39530.00
9	12.6.1	2.6.1 Providing ridges or hips of width 60 cm overall width plain G.S. sheet fixed with G.I.J. or L hooks . Bolts and nuts 8 mm dia. G. 1. limpet and bitumen washers complete. 0.80 mm thick with zinc coating not less		499.90	3149.00	


SI. No.	SOR Item No.	Item of Work	Unit Quantity Rate (Rs.)			Amount (Rs.)
1	2	3	4	5	6	7
10	11.20	Chequerred precast cement concrete tiles 22 mm thick with marbie chips of size 6 mm in footpath & coutyard jointed with neat cement slurry mixed with pigment to match the shade of tiles including rubbing and cleaning tec. Complete on 20 mm thick bed of cement mortar 1:4(1 cement:4 coarse sand)				
	11.20.2	Medium shade using 50% white cement 50% grey cement	sqm		861.70	
11		CARRIAGE OF MATERIALS (Rates inclusive of CESS)				
11.1		Local Sand	cum	5.76 cum	181.50	1045.00
11.2		Coarse Sand	cum	3.32 cum	2141.20	7109.00
11.3		Stone Chips	cum	6.65 cum	1875.90	12475.00
11.4		Bricks	%o no. 1549 no. 531.00		823.00	
11.5		Cement	MT 2.400 MT 282.30		678.00	
11.6		Steel	MT 0.050 MT 282.30		14.00	
12		Add extra cost of material for Bhagalpur Zone w.r.t Gaya Zone (as per BCD SOR)	BCD SOR)			
12.1		Bricks		no.	370.80	
12.2		Cement	MT	2.400 MT	319.00	766.00
		Total (Portico)				215423.00
		Cycle / Motor Cycle Stand				
1	2.8.1	Earth work in excavation in foundation trenches or drains (not exceeding 1.5 m in width or 10 sqm on plan) including dressing of sides and ramming of bottoms, lift upto 1.5 m including getting out the excavated soil and disposal of surplus excavated soil as directed, within a lead of 50 m. All Kinds of soil	1.5 m in width or 10 sqm on sing of sides and ramming of m including getting out the sposal of surplus excavated soil sqm 38.44 sqm		8860.00	
2	2.26	Filling available excavated earth (excluding rock) in trenches, plinth, sides of foundations etc. in layers not exceeding 20 cm in depth: consolidating each deposited layer by ramming and watering.	cum 38.44 74.50		2864.00	
3	2.28	Supplying and Filling in plinth with local sand and under floors including watering, ramming consolidating and dressing complete.	g cum 23.27 204.40 4		4756.00	
4	11.72	Providing designation 100A one brick flat soling joints filled with local sand including cost of watering taxes royalty all complete as per building specification and direction of E/I.	s 232.65 253.80 50		59047.00	
5	4.1.3	Providing and laying in position cement concrete of specified grade excluding the cost of centering and shuttering-all work upto plinth level. 1:2:4 (1 Cement: 2 coarse sand:4 graded stone aggregate 20mm nominal size)	d 1 cum 27.81 3323.10		92415.00	


SI. No.	SOR Item of Work		Unit	Quantity	Rate (Rs.)	Amount (Rs.)
1	2	3	4	5	6	7
6	5.1.3	Providing and laying in position specified grade of reinforced cement concrete excluding the cost of centering shuttering finishing & reinforcement - all 5.27		3984.50	20998.00	
7	6.1.14A	Brick work with bricks of class designation 100A in foundations and plinth in cement mortar 1:6 (1cement :6 coarse sand)	cum	12.14 cum	4490.60	54516.00
8	13.13.4	20 mm cement plaster of mix; 1:6 (1 cement: 6 coarse sand)	sqm	19.50 sqm	140.40	2738.00
9	5.22	Reinforcement for RCC work including straightening, cutting, bending, placing in position and bonding all complete.		·		
9.1	5.22.7A	TMTC-500 8mm dia	kg	200.00 kg	56.00	11200.00
9.21	5.22.7B	TMTC-500 10mm dia	kg	350.00 kg	54.70	19145.00
10	10.16.1			92.30	401505.00	
11	12.1.4	G.I.J. or hooks, bolts and nuts 8 mm diameter with bitumen and G. I. limpet washers or with G.I. limpet washers filled with white lead and including a coat of approved steel primer and two coats of approved		729.60	145789.00	
12	12.6.1	Providing ridges or hips of width 60 cm overall width plain G.S. sheet fixed with G.I.J. or L hooks . Bolts and nuts 8 mm dia. G. 1. limpet and bitumen washers complete. 0.80 mm thick with zinc coating not less than 275 gm/sqm Consider the length of the ridge 10.35 metres. The ridge will be made out of plain G. I. sheets 0.9 m x 1.8 m ,.		499.90	10298.00	
13		CARRIAGE OF MATERIALS (Rates inclusive of CESS)				
13.1		Local Sand 27 02		181.50	5067.00	
13.2		Coarse Sand cum 18.34 cum		2141.20	39270.00	
13.3		Stone Chips cum 29.44 cum		1875.90	55226.00	
13.4		Bricks 12439		531.00	6605.00	
13.5		Cement 11 500		282.30	3246.00	
13.6 14		Steel MT 0.550 MT Add extra cost of material for Darbhanga Zone w.r.t Gaya Zone (as per BCD SOR)		155.00		

SI. No.	SOR Item No.	Item of Work	Unit	Quantity	Rate (Rs.)	Amount (Rs.)
1	2	3	4	5	6	7
14.1		Bricks	%o no.	12439 no.	370.80	4612.00
14.2		Cement	MT	11.500 MT	319.00	3669.00
		Total (Cycle Stand)				951981.00
		Grand Total				1167404.00

	SF
	BFS
	PC15
	RC15
	CP1214

	TF
Ī	





D	etailed Es	timate and Abstract of Cost for Phase II work of		Campus a	t Narar, Mac	lhubani
	Based on	CAMPUS LIGHTING Schedule Rate : BCD Bihar -2016 & DSR - 201				
SI. No.	SOR Item No.	Item of Work	Unit	Quantity	Rate (Rs.)	Amount (Rs.)
1	2	3	4	5	6	7
1	8.13.1	Supplying and errection of 6 metre height Hot-dip Galvanized octagonal street light pole with following arm with top dia 70mm and bottom dia A/F 130 mm, made of 3 mm sheet along with base plate of size 220 x 220 x 12 mm, small door opening for junction box mounting and suitable size foundation bolts with template and and all complete as required. (but without pole collar) Single Arm, 1500 mm	each	20 no.	22703.00	454060.00
2	8.13.2	Supplying and errection of 6 metre height Hot-dip Galvanized octagonal street light pole with following arm with top dia 70mm and bottom dia A/F 130 mm, made of 3 mm sheet along with base plate of size 220 x 220 x 12 mm, small door opening for junction box mounting and suitable size foundation bolts with template and and all complete as required. (but without pole collar) Double Arm, 1500 mm	each	4 no.	24238.00	96952.00
3	8.3	Providing and making steel pole collar with cement concrete 1:3:6 of specified size and shape including form work, plastering if required, curing etc. as required. (Volume of pole/pipe not to deducted)	each	24 no.	6132.00	147168.00
4	5.12.5	Supplying and fixing 40/45 watt LED type street light with die cast aluminium housing for ingress protection of IP65 and complete with all accessories etc., on pole / building including connection with FR PVC insulated copper conductor cable and earthing the body etc. as required		28 no.	9624.00	269472.00
5	XLPE6	Supplying of 2 core 6 sqmm XLPE PVC insulated and sheathed armoured cable with alluminium conductor of approved make for working voltage upto and including 1100 volts. (material rate x 1.15 x 1.01)	m.	410.00 m.	548.00	224680.00
6	7.1.1	Laying of one number PVC insulated and PVC Sheathed / XLPE power cable of 1.1 KV grade of following size direct in ground including excavation, sand cushioning, protective covering and refilling the trench etc as required. Upto 35 sqmm	m.	410.00	149.00	61090.00
7	1.7	Wiring for circuit/ submain wiring alongwith earth wire with the following sizes of FR PVC insulated copper conductor, single core cable in surface/ recessed medium class PVC conduit as required.		m.	173.00	01090.00
	1.7.2	2x2.5 sqmm + 1x2.5 sq mm earth wire	m.	280.00 m.	150.00	42000.00
		Total (Schedule Items)				1295422.00
		Non Schedule Items (on Tendered Rate) Supplying and fixing 10/15 watt LED type garden light with die cast aluminium housing (Philips / Bajaj / Equivalent make) for ingress protection of IP65 and complete with all accessories etc., on pipe post including connection with FR PVC insulated copper conductor cable and earthing the body etc. (complete job) as required	each	10 no.	31200.00	312000.00
		Total (Non Schedule Items)				312000.00
		Grand Total				1607422.00

De	Detailed Estimate and Abstract of Cost for Phase II work of DIET Campus at Narar, Madhubani									
	(FURNITURE AND FURNISHING									
SI. No.	Item of Work	Unit	Quantity	Rate (Rs.)	Amount (Rs.)					
1	2	3	4	5	6					
Α	Intitutional Building									
A.1	Furniture:									
	Supply of Following Steel Furniture of reputed make as per approved sample, including all taxes and FOR at site.									
1	DESK BENCH: Three Seater Class room Desk cum Bench Dimension-1500 x 895 x 750(Approx.) Desk panel Seat, Back-The panels should be made from 18 mm thick pre-laminated Boards with PVC edge banding on all sides, Understructure-Made of 25.4 x 25.4 mm x1.2 mm thick powder coated ERW tubes at base which are welded to the desk and seat supports that are made of 1.0 mm thick powder coated MS 'C' sections. Stiffeners should be provided between the 2 vertical frames at base and back of seat should be made from 25.4 x25.4 x1.2 mm thick powder coated ERW tubes closed with plastic caps. Additional horizontal supports of 1.5 mm thick powder coated MS 'C' sections should be placed below the desk and seat to add to the rigidity of the structure. The storage shelf is made from 0.8 mm thick powder coated MS sheet which is affixed below the desktop. Hooks are provided on either sides of the vertical frame of the desk, for hanging bags/bottles. They are made from 6.0 mm dia MS rods.	each	160	9616.00	1538560.00					
2	CHAIR: (for Staff Room, Girls Common Room, Seminar Room, Vice Principal, Library etc.) Chair with Cushion chair on tubular frame with arm cantilever type made of dia 2.5cm X 14BG MS ERW round Tube with black powder coated paint and Back made of chemically treated and seasoned wood, caned and furnished with melamine polish. Seat height 43cm, back height 80 cm.	each	50	3906.00	195300.00					
3	TEACHERS TABLES: (CLASS ROOM) TABLES made of MS ERW round tube dia 25.4 x 1.2 mm thick with 25mm thick pre-laminated top size 900 x 590 x 750 with one drawer unit made of 0.5 mm thick CRCA sheet mild steel, all steel components shall be powder coated paint fitted with lock.	each	15	9888.00	148320.00					
4	TEACHERS TABLES: (Canteen) TABLES made of MS ERW round tube dia 25.4 x 1.2 mm thick with 25mm thick pre-laminated top size 900 x 590 x 750 with one drawer unit made of 0.5 mm thick CRCA sheet mild steel, all steel components shall be powder coated paint fitted with lock.		15	9888.00	148320.00					

5	CHAIR: (for Canteen) CHAIR without arm with				
	SEAT/BACK: The Seat and Back should be made of injection moulded high impact strength Polypropylene polymer compound with indoor grade UV resistance. SEAT SIZE: 52.5 cm. (W) x 53.2 cm. (D), * BACK SIZE: 51.6 cm. (W) x 40.5 cm. (H) .S.S. UNDERSTRUCTURE: The tubular welded frame made by Stainless Steel 202 grade tube dully buff polished to give shiny finish	each	15	2500.00	37500.00
6	OFFICE TABLE: TABLE made of MS ERW round tube dia 25.4 x 1.2mm thick with 25mm thick prelaminated top size 1365W x 680D with both side drawer unit one side three drawers & another side two drawers made of 0.5 mm thick CRCA sheet mild steel, All steel components have powder coated paint fitted with both side drawer lock.	each	2	13500.00	27000.00
7	PRINCIPAL TABLE: TABLE of size 1500 x 750 x 750 made up of 18mm thick pre-laminated Particle Board (PLB), all work surface edges are duly sealed with 2mm thick PVC edge banding, Rectangular Frame-Fabricated component in 1.2mm thick CRCA (IS:513), Finish: Powder coat (Epoxy polyester), Leg-Fabricated component in 38mmx25mmx1.2mm thick MS ERW Tube (IS:7138), Finish: Powder coat (Epoxy polyester)	each	1	14425.00	14425.00
8	MIDBACK CHAIR: (for Principal) CHAIR Mid Back; The seat and back are made up of 1.2 cm. thick hotpressed plywood, upholstered with fabric upholstery covers and moulded Polyurethane foam. The seat shall be extra thick foam on front edge to give comfort to popliteal area. Dimension BACK SIZE - 47.5 cm. (W) x 58.0cm. (H) & SEAT SIZE 47.0 cm. (W) x 48.0 cm. (D). ARMRESTS: The one-piece armrests are injection moulded from black Co-polymer Polypropylene. 4) CENTER TILT SYNCHRO MECHANISM. PNEUMATIC HEIGHT ADJUSTMENT. The pneumatic height adjustment has an adjustment stroke of 12.0 cm. TELESCOPIC BELLOW ASSEMBLY: The bellow is 3 piece telescopic type and injection moulded in black Polypropylene. PEDESTAL ASSEMBLY: The pedestal is injection moulded and fitted with 5 nos. twin wheel castors.	each	1	7010.00	7010.00
9	Visitor Chair - CHAIR with Cantilever type frame made of dia 2.54cm x 14 BG thick M.S.ERW tube and coated without arm. Seat/Back made of chemically treated and seasoned wood, caned and furnished with melamine polish. BACK SIZE-38.1 cm (W) X 42.4 cm (D). The seat should be extra thick foam on front edge to give comfort to popliteal area.	each	4	5510.00	22040.00
10	TABLE (for STAFF ROOM, RESOURCE ROOM, ARTS ROOM, PSYCHOLOGY LABS): TABLE 1800W Dimension- 1800 x 900 x 740 made of Worktop- 25 thick pre-laminated Particle Board (PLB) with 2mm thick PVC Edge beading, Understructure C – Frames 1.6 mm thick M.S C-frame supporting the Top., Legs- Dia. 38.1 x 1.6 mm thick M.S ERW tube.	each	5	10550.00	52750.00

11	LABORATORY TABLE: Laboratory Table of size 1600 x 910 mm with main Storage Unit with cam Lock: 900mm D , 880 mm wide with two Shutters & One Drawer, Add -On Storage Sink Unit With Cam Lock: 900 mm (W) x 355 mm (D), 3 Way Faucet Bench Mounted 3 way water fittings " Swing Gooseneck .	each	4	69186.00	276744.00
12	LAB STOOL: Revolving Lab Stool with Back, Seat Assembly made of flat plywood, moulded Polyurethane foam and upholstered with replaceable synthetic leather covers, SEAT size of 400 mm diameter, 360° Revolving type. BACK Assembly made of contoured Lumbar support for extra comfort. BACK SIZE: 45.0 cm (W) covered with HIGH RESILIENCE (HR) foam as per IS:7888 for 25% compression. HEIGHT should be manually adjustable with locking facility at comfortable position. PEDESTAL Assembly should be fabricated from 2 mm thick HR sheet (IS: DD 1079 I HR), powder coated (DFT 40-60 microns) and fitted with an injection moulded black Polypropylene Hub Cap and twin wheel castors.	each	40	3342.00	133680.00
13	STOOLS: Stool with 300 mm dia made of 1.00 mm thick CR Steel dully welded to the understructure and powder coated (DFT 40-60 microns) painting. UNDERSTRUCTURE should be made of MS ERW tube (22 mm dia). All MS section should be powder coated in approved colour.	each	60	1100.00	66000.00
14	STEEL ALMIRAH: Steel Almirah of size 1980 x 916 x 486 mm with Four Shelves multi bend construction and inter locking design and full length over applying doors and sides. Three-way bolting mechanism. Spot welding & CO2 welding. Anticorrosion treated components, oven baked powder coating process. Material thickness 0.9mm.Top, Bottom, LH& RH sides and back material thickness= 0.9mm,Removable RH & LH main door with stiffeners material thickness= 0.9mm, 4 adjustable shelves of thickness= 0.8mm.	each	10	18552.00	185520.00
15	TABLE (for Library): TABLE 1800W Dimension-1800 x 900 x 740 made of Worktop- 25 thick prelaminated Particle Board (PLB) with 2mm thick PVC Edge beading, Understructure C - Frames 1.6 mm thick M.S C-frame supporting the Top., Legs-Dia. 38.1 x 1.6 mm thick M.S ERW tube.		5	10550.00	52750.00
16	CHAIR: (for Library) CHAIR without arm with SEAT/BACK: The Seat and Back should be made of injection moulded high impact strength Polypropylene polymer compound with indoor grade UV resistance. SEAT SIZE: 52.5 cm. (W) x 53.2 cm. (D), * BACK SIZE: 51.6 cm. (W) x 40.5 cm. (H) .S.S. UNDERSTRUCTURE: The tubular welded frame made by Stainless Steel 202 grade tube dully buff polished to give shiny finish	each	20	2500.00	50000.00

17	LIBRARY STEEL GLASS ALMIRAH: Sliding Door Unit,, Dimension- 900 mm (W) x 450 mm (D) (1830 mm H), Construction & Material -Rigid Knock down construction, Prime Quality CRCA Steel — 0.8 mm thick. Sliding Door Arrangement -Sliding Door with top hanging arrangement to prevent derailment. Each door provided with 2 Plastic roller having steel ball bearing for smooth movement of door & less noise. Unit should have Glass door for visibility of the content. Locking & handle - Snap on type aesthetically appealing die cast 5 Lever Cam lock for safe locking, Plastic flush & recessed handle Shelving - Height wise Adjustable Shelf Mounting, Uniformly Distributed Load Capacity per each full shelf is 80 kg approx & for half shelf it is 40 kg with Epoxy Polyester Powder coated to the thickness of 50 microns	each	10	18500.00	185000.00
18	COMPUTER TABLE: Computer Table of size 600 x 450 x 750 mm made of 18mm thick pre-laminated Board with PVC edge banding. Panel of 18mm thick Pre-Laminated Board with Single extrusion slide for Key Board fitted with 4 Nos. Caster	each	40	3142.00	125680.00
19	CHAIR: (for Sick room) Chair with Cushion chair on tubular frame with arm cantilever type made of dia 2.5cm X 14BG MS ERW round Tube with black powder coated paint and Back made of chemically treated and seasoned wood, caned and furnished with melamine polish. Seat height 43cm, back height 80 cm.	each	1	3906.00	3906.00
20	STOOLS (for sick room): Stool with 300 mm dia made of 1.00 mm thick CR Steel dully welded to the understructure and powder coated (DFT 40-60 microns) painting. Top of stool should be stainless steel	each	1	4810.00	4810.00
21	Single sheet bed (for Sick room) of standard ayush semi flower with Mattress	each	1	30109.00	30109.00
22	MIDBACK CHAIR: (for Principal) CHAIR Mid Back; The seat and back are made up of 1.2 cm. thick hotpressed plywood, upholstered with fabric upholstery covers and moulded Polyurethane foam. The seat shall be extra thick foam on front edge to give comfort to popliteal area. Dimension BACK SIZE - 47.5 cm. (W) x 58.0cm. (H) & SEAT SIZE 47.0 cm. (W) x 48.0 cm. (D). ARMRESTS: The one-piece armrests are injection moulded from black Co-polymer Polypropylene. 4) CENTER TILT SYNCHRO MECHANISM. PNEUMATIC HEIGHT ADJUSTMENT-The pneumatic height adjustment has an adjustment stroke of 12.0 cm. TELESCOPIC BELLOW ASSEMBLY: The bellow is 3 piece telescopic type and injection moulded in black Polypropylene. PEDESTAL ASSEMBLY: The pedestal is injection moulded and fitted with 5 nos. twin wheel castors.	each	1	7010.00	7010.00

d la u	TABLES: TABLES made of MS ERW round tube dia 25.4 x 1.2 mm thick with 25mm thick pre-				
	aminated top size 900 x 590 x 750 with one drawer unit made of 0.5 mm thick CRCA sheet mild steel, all steel components shall be powder coated paint fitted with lock.	each	1	9888.00	9888.00
1 S e v h	Fixture: Supplying errection and testing of approved make electric ceiling fan of double ball bearing AC-230-250 wolts complete with standard down rod canopy, nanging shackle without regulator including connection with all necessary material complete1400mm Sweep	each	90	2226.00	200340.00
N	Supplying errection and testing of approved make wall Mounting fan of AC-230-250 volts with all accessories material complete400mm Sweep	each	8	2493.00	19944.00
F	Supplying errection and testing of approved make Fresh Air fan of AC-230-250 volts with all accessories material complete225mm Sweep	each	8	1231.00	9848.00
С	Supplying and Instalation of 30 Ltr capacity water cooler voltas or equivalent make complete job as per direction of engineer encharge.	each	1	35000.00	35000.00
5 S	Supplying and Instalation of Kent water purifier with UV protection complete job as per direction of engineer encharge.	each	1	16500.00	16500.00
n II	Supplying and testing and commissioning of colour camera (Dome Shaped) 800 TVL lookman make model secura SXD -1318 MT day night vision camera R distance 15m all complete job.	each	12	5337.00	64044.00
v s	Supplying and testing and commissioning of Digital video Recorder lookman make 24 Channel model secura SDVR -9224Standalone N/W DVR along with Hard disk HDD 1000GB all complete job.	each	1	64132.00	64132.00
	Supplying and testing and commissioning of Switcher Comtech make model all complete job.	each	1	9600.00	9600.00
9 5	Supplying and testing and commissioning of colour TV monitors make sony/samsung 21" all complete job.	each	1	8650.00	8650.00
	Supplying and testing and commissioning of cable for bower I/P to camera laying of cable all complete job.	mtr	300	28.75	8625.00
	Supplying and testing and commissioning of RJ-6 wire all complete job.	mtr	500	25.00	12500.00
a	Supplying and Fixing of following size of PVC conduit along with accessories in surface /recess including cutting the wall and making good the same in case of recess conduit as requried 25mm dia.	mtr	500	55.00	27500.00
F	Provision for Play & Sports Equipments	LS			120000.00
	Total (Institutional Building)				3919005.00
D F	Pove Hostal & Girle Hostal				
B.1 F	Boys Hostel & Girls Hostel Furniture: Supply of Following Steel Furniture of reputed make as per approved sample, including all taxes and FOR				
а	at site. (Quantity for both the hostel)				
	Single sheet bed (APO BED) : Bed made of MS ERW tube and CR steel sheet as per approved sample.	each	208	7636.00	1588288.00

2	Study Table: Table of size 600 x 450 x 750 mm made of 18mm thick pre-laminated Board with PVC edge banding. Panel of 18mm thick Pre-Laminated Board with Single drawer	each	200	3300.00	660000.00
3	CHAIR: (Study chair) CHAIR without arm with SEAT/BACK: The Seat and Back should be made of injection moulded high impact strength Polypropylene polymer compound with indoor grade UV resistance. SEAT SIZE: 52.5 cm. (W) x 53.2 cm. (D), * BACK SIZE: 51.6 cm. (W) x 40.5 cm. (H) .S.S. UNDERSTRUCTURE: The tubular welded frame made by Stainless Steel 202 grade tube dully buff polished to give shiny finish	each	200	2500.00	500000.00
4	King Size Double Bed for Warden as per approved sample.	each	2	19500.00	39000.00
5	Library / Dining Table: TABLE 1800W Dimension-1800 x 900 x 740 made of Worktop- 25 mm Thick PLB Tops with 2mm Thick PVC Edge Beading, Understructure C — Frames 1.6 mm thick M.S C-Frame Supporting the Top., Legs- Dia. 38.1 x 1.6 mm thick M.S ERW tube	each	48	11509.00	552432.00
6	CHAIR: (Dining chair) CHAIR without arm with SEAT/BACK: The Seat and Back should be made of injection moulded high impact strength Polypropylene polymer compound with indoor grade UV resistance. SEAT SIZE: 52.5 cm. (W) x 53.2 cm. (D), * BACK SIZE: 51.6 cm. (W) x 40.5 cm. (H) .S.S. UNDERSTRUCTURE: The tubular welded frame made by Stainless Steel 202 grade tube dully buff polished to give shiny finish	each	200	2500.00	500000.00
7	TABLE: (for warden)TABLE of size 1500 x 750 x 750 made up of 18mm thick pre-laminated Particle Board (PLB), all work surface edges are duly sealed with 2mm thick PVC edge banding, Rectangular Frame-Fabricated component in 1.2mm thick CRCA (IS:513), Finish: Powder coat (Epoxy polyester), Leg-Fabricated component in 38mmx25mmx1.2mm thick MS ERW Tube (IS:7138), Finish: Powder coat (Epoxy polyester)	each	2	14425.00	28850.00
8	MIDBACK CHAIR: (for Warden) CHAIR Mid Back; The seat and back are made up of 1.2 cm. thick hotpressed plywood, upholstered with fabric upholstery covers and moulded Polyurethane foam. The seat shall be extra thick foam on front edge to give comfort to popliteal area. Dimension BACK SIZE - 47.5 cm. (W) x 58.0cm. (H) & SEAT SIZE 47.0 cm. (W) x 48.0 cm. (D). ARMRESTS: The one-piece armrests are injection moulded from black Co-polymer Polypropylene. 4) CENTER TILT SYNCHRO MECHANISM. PNEUMATIC HEIGHT ADJUSTMENT The pneumatic height adjustment has an adjustment stroke of 12.0 cm. TELESCOPIC BELLOW ASSEMBLY: The bellow is 3 piece telescopic type and injection moulded in black Polypropylene. PEDESTAL ASSEMBLY: The pedestal is injection moulded and fitted with 5 nos. twin wheel castors.	each	2	7010.00	14020.00

9	Visitor Chair - CHAIR with Cantilever type frame made of dia 2.54cm x 14 BG thick M.S.ERW tube and coated without arm. Seat/Back made of chemically treated and seasoned wood, caned and furnished with melamine polish. BACK SIZE-38.1 cm (W) X 42.4 cm (D). The seat should be extra thick foam on front edge to give comfort to popliteal area.	each	4	5510.00	22040.00
10	Storwel Medium: Steel Almirah of size 1380 x 916 x 486 mm with two Shelves multi bend construction and inter locking design and full length over applying doors and sides. Three-way bolting mechanism. Spot welding & CO2 welding. Anticorrosion treated components, oven baked powder coating process. Material thickness 0.9mm.Top, Bottom, LH& RH sides and back material thickness= 0.9mm,Removable RH & LH main door with stiffeners material thickness= 0.9mm, 4 adjustable shelves of thickness= 0.8mm.	each	201	16610.00	3338610.00
12	Kitchen wall Storage of size 500 x 695 x381 mm as per approved sample	each	10	11021.00	110210.00
13	STOOLS: Stool with 300 mm dia made of 1.00 mm thick CR Steel dully welded to the understructure and powder coated (DFT 40-60 microns) painting. UNDERSTRUCTURE should be made of MS ERW tube (22 mm dia). All MS section should be powder coated in approved colour.	each	4	1100.00	4400.00
14	CHAIR: (Comman room) CHAIR without arm with SEAT/BACK: The Seat and Back should be made of injection moulded high impact strength Polypropylene polymer compound with indoor grade UV resistance. SEAT SIZE: 52.5 cm. (W) x 53.2 cm. (D), * BACK SIZE: 51.6 cm. (W) x 40.5 cm. (H) .S.S. UNDERSTRUCTURE: The tubular welded frame made by Stainless Steel 202 grade tube dully buff polished to give shiny finish	each	50	2500.00	125000.00
B.2	Fixture :				
1	Supplying errection and testing of approved make electric ceiling fan of double ball bearing AC-230-250 volts complete with standard down rod canopy, hanging shackle without regulator including connection with all necessary material complete1400mm Sweep	each	142	2226.00	316092.00
2	Supplying errection and testing of approved make Fresh Air fan of AC-230-250 volts with all accessories material complete225mm Sweep		12	1231.00	14772.00
3	Supplying and Instalation of 30 Ltr capacity water cooler voltas or equivalent make complete job as per direction of engineer encharge.		2	35000.00	70000.00
4	Supplying and Instalation of Kent water purifier with UV protection complete job as per direction of engineer encharge.		2	16500.00	33000.00
5	Supplying and testing and commissioning of LED TV of 42" size of approved brand and model (SONY/SAMSUNG/ or equivalent) all complete job.		2	42000.00	84000.00
	Utencils (for both Hostels of 100 student each)				
	i) For preparation of food (Tawa & Tasla of different size, Pressure Cooker, etc)	LS			36000.00

	ii) For Consumption of food (Plate (Thali), Half plate,				
	Quarter plate, Bawls, Spoon, Fork, Service tray, etc)	LS			110000.00
	GAS BURNER & CYLLENDER	LS			20000.00
	Total (Both Hostel)				8166714.00
С	Principal Quarter				8100714.00
C.1	Furniture: Supply of Following Steel Furniture of reputed make as per approved sample, including all taxes and FOR at site.				
1	MIDBACK CHAIR: CHAIR Mid Back; The seat and back are made up of 1.2 cm. thick hot-pressed plywood, upholstered with fabric upholstery covers and moulded Polyurethane foam. The seat shall be extra thick foam on front edge to give comfort to popliteal area. Dimension BACK SIZE - 47.5 cm. (W) x 58.0cm. (H) & SEAT SIZE 47.0 cm. (W) x 48.0 cm. (D). ARMRESTS: The one-piece armrests are injection moulded from black Co-polymer Polypropylene. 4) CENTER TILT SYNCHRO MECHANISM. PNEUMATIC HEIGHT ADJUSTMENT The pneumatic height adjustment has an adjustment stroke of 12.0 cm. TELESCOPIC BELLOW ASSEMBLY: The bellow is 3 piece telescopic type and injection moulded in black Polypropylene. PEDESTAL ASSEMBLY: The pedestal is injection moulded and fitted with 5 nos. twin wheel castors.		1	7010.00	7010.00
2	Visitor Chair - CHAIR with Cantilever type frame made of dia 2.54cm x 14 BG thick M.S.ERW tube and coated without arm. Seat/Back made of chemically treated and seasoned wood, caned and furnished with melamine polish. BACK SIZE-38.1 cm (W) X 42.4 cm (D). The seat should be extra thick foam on front edge to give comfort to popliteal area.	each	4	5510.00	22040.00
3	OFFICE TABLE: TABLE made of MS ERW round tube dia 25.4 x 1.2mm thick with 25mm thick prelaminated top size 1365W x 680D with both side drawer unit one side three drawers & another side two drawers made of 0.5 mm thick CRCA sheet mild steel, All steel components have powder coated paint fitted with both side drawer lock.	each	1	13500.00	13500.00
4	STEEL ALMIRAH: Steel Almirah of size 1980 x 916 x 486 mm with Four Shelves multi bend construction and inter locking design and full length over applying doors and sides. Three-way bolting mechanism. Spot welding & CO2 welding. Anticorrosion treated components, oven baked powder coating process. Material thickness 0.9mm.Top, Bottom, LH& RH sides and back material thickness= 0.9mm,Removable RH & LH main door with stiffeners material thickness= 0.9mm, 4 adjustable shelves of thickness= 0.8mm.	each	2	18552.00	37104.00
5	SOFA SET : 2-Seater Sofa as per approved sample	each	1	21800.00	21800.00
6	SOFA SET : 1-Seater Sofa as per approved sample	each	2	9926.00	19852.00

7	SOFA SET : Central Table with Glazed top of	each	1	9189.00	9189.00
	approved sample		l	9109.00	9169.00
8	DINING TABLE SET: Dining Table set with Glazed top with 6 no. Armless Dining Chair as per approved sample		1	36000.00	36000.00
9	CHAIR: (Study chair) CHAIR without arm with SEAT/BACK: The Seat and Back should be made of injection moulded high impact strength Polypropylene polymer compound with indoor grade UV resistance. SEAT SIZE: 52.5 cm. (W) x 53.2 cm. (D), * BACK SIZE: 51.6 cm. (W) x 40.5 cm. (H) .S.S. UNDERSTRUCTURE: The tubular welded frame made by Stainless Steel 202 grade tube dully buff polished to give shiny finish	each	1	2500.00	2500.00
10 C.2	King Size Double Bed for Warden as per approved sample. Fixture:	each	1	19500.00	19500.00
1	Supplying errection and testing of approved make electric ceiling fan of double ball bearing AC-230-250 volts complete with standard down rod canopy, hanging shackle without regulator including connection with all necessary material complete1400mm Sweep		5	2226.00	11130.00
2	Supplying errection and testing of approved make Fresh Air fan of AC-230-250 volts with all accessories material complete225mm Sweep		3	1231.00	3693.00
	Total (Priningl Overtor)				202249.00
	Total (Pricipal Quarter)				203318.00
	GRAND Total (Complete Furniture & Fixture)				12289037.00
	Crawing Forar (Complete Farmers a Fixers)				12233331133
-					

<u> </u>			

	SOLAR PANEL										
	Based on Quation rate.										
SI. No.	Item of Work	Unit	Quantity	Rate (Rs.)	Amount (Rs.)						
1	3	4	5	6	7						
1	Supply, Installation & Commissioning of 5 kWp Solar Hybrid Power Plant set complete system including all cost for Solar Panel 250 Wp x 20 no., 10 no. 12 V- 150AH Battery, 5 kVA Inverter (Hybrid PCU), and other accessories complete with 5 year warranty.	per set	3 set	700000.00	2100000.0						
	Grand Total				2100000.0						


Detailed Estimate and Abstract of Cost for Phase II work of DIET Campus at Narar, Madhubani

	Based on	Miscellaneous Work Schedule Rate : BCD Bihar -2016 & DSR - 20				
SI. No.	SOR Item No.	Item of Work	Unit	Quantity	Rate (Rs.)	Amount (Rs.)
1	2	3	4	5	6	7
		Fire Fighting Work (Bucket type)				
1	2.8.1	Earth work in excavation in foundation trenches or drains (not exceeding 1.5 m in width or 10 sqm on plan) including dressing of sides and ramming of bottoms, lift upto 1.5 m including getting out the excavated soil and disposal of surplus excavated soil as directed, within a lead of 50 m. All Kinds of soil	cum	0.37 cum	230.50	85.00
2	2.28	Supplying and Filling in plinth with local sand and under floors including watering, ramming consolidating and dressing complete.	cum	0.06 cum	204.40	12.00
3	11.72	Providing designation 100A one brick flat soling joints filled with local sand including cost of watering taxes royalty all complete as per building specification and direction of E/I.	sqm	0.81 sqm	253.80	206.00
4	4.1.5	Providing and laying in position cement concrete of specified grade excluding the cost of centering and shuttering-all work upto plinth level. 1:3:6 (1 Cement: 3 coarse sand:6 graded stone aggregate 20mm nominal size)		0.24 cum	2775.70	666.00
5	10.32.2	Steel work welded in built up sections/framed work including cutting hoisting, fixing in position and applying a priming coat of approved steel primer using structural steel, etc. as required. In gratings, frames, guard bar, ladders, railings, brackets, gates & similar works.		50.00 kg	76.70	3835.00
6	13.81.3	Applying priming coat with ready mixed zinc chromate yellow primer of approved brand and manufacture on steel galvanized iron/steel work.	sqm	5.40 sqm	22.80	123.00
7	13.93.1	Painting with synthetic enamel paint of approved brand and manufacture to give an even shade two or more coats on new work (wood & steel)	sqm	5.40 sqm	54.10	292.00
9		CARRIAGE OF MATERIALS (Rates inclusive of CESS)				
9.1		Local Sand	cum	0.06 cum	181.50	11.00
9.2		Coarse Sand	cum	0.11 cum	2141.20	236.00
9.3		Stone Chips	cum	0.23 cum	1875.90	431.00
9.4		Bricks	%o no.	30 no.	531.00	16.00
9.5		Cement	MT	0.050 MT	282.30	14.00
10		Add extra cost of material for Darbhanga Zone w.r.t Gaya Zone (as per BCD SOR)				
10.1		Bricks	%o no.	30 no.	370.80	11.00
10.2		Cement	MT	0.050 MT	319.00	16.00
		Total (Cost of one set)				5954.00
		Hence Cost for 6 set (for 3 Buildings)				35724.00
		SIGNAGES				

_		Description and finite of Ottom and of fall and an American				
1		Providing and fixing of Signages of following type as per approved type and Design including all taxes etc.				
		all complete.				
1.1		Signage in front of main Gate				
1.1.1	8.2.2.1	Providing and fixing 18 mm thick gang saw cut, mirror				
1.1.1	0.2.2.1	polished, premoulded and prepolished, machine cut for kitchen platforms, vanity counters, window sills, facias and similar locations, of required size, approved shade, colour and texture laid over 20 mm thick base cement mortar 1:4 (1 cement: 4coarse sand), joints treated with white cement,	sqm	6.00 sqm	3539.50	21237.00
		ACOUSTIC PANEL WORK				
1	12.45	Providing and fixing false ceiling at all height including providing and fixing of frame work made of special sections, power pressed from M.S. sheets and galvanized with zinc coating of 120 gms/sqm (both side inclusive) as per IS: 277 and consisting of angle cleats of size 25 mm wide x 1.6 mm thick with flanges of 27 mm and 37 mm				
	12.45.4	Fully Perforated Gypsum Plaster Board of size 1200				
		x 2400x12.5 mm having approx. 15 % perforated area with perforation size and pattern as approved by the Engineer-in-charge and as per manufacturer's specification, with all 4 side tapered and backed by acoustical tissue with NRC value not less than 0.60.	sqm	400.20 sqm	1646.40	658889.00
		Open Air Theater type Earthen Seating				
		platform				
1	2.8.1	Earth work in excavation in foundation trenches or drains (not exceeding 1.5 m in width or 10 sqm on plan) including dressing of sides and ramming of bottoms, lift upto 1.5 m including getting out the excavated soil and disposal of surplus excavated soil as directed, within a lead of 50 m. All Kinds of soil	cum	7.36 cum	230.50	1696.00
2	2.28	Supplying and Filling in plinth with local sand and under floors including watering, ramming consolidating and dressing complete.	cum	8.27 cum	204.40	1690.00
3	11.72	Providing designation 100A one brick flat soling joints filled with local sand including cost of watering taxes royalty all complete as per building specification and direction of E/I.	sqm	17.13 sqm	253.80	4348.00
4	4.1.3	Providing and laying in position cement concrete of specified grade excluding the cost of centering and shuttering-all work upto plinth level. 1:2:4 (1 Cement: 2 coarse sand:4 graded stone aggregate 20mm nominal size)	cum	1.71 cum	3323.10	5683.00
5	6.1.14A + 6.3A	Brick work with bricks of class designation 100A in foundations and plinth in : Cement mortar 1:6 (1 cement: 6 coarse sand) Extra for Brick work in superstructure above plinth level upto floor V level	cum	5.94 cum	5003.90	29723.00
6	13.11.4	12mm thick Cement plaster of mix 1:6 (1 cement : 6 coarse sand)	sqm	12.69 sqm	101.20	1284.00
7		CARRIAGE OF MATERIALS				
		(Rates inclusive of CESS)				
7.1		Local Sand	cum	8.61 cum	181.50	1563.00
7.2		Coarse Sand	cum	2.49 cum	2141.20	5332.00

		Total (Scheduled Item) Non Schedule Items (on Tendered Rate)				902193.00
9.4		Cement Total (Schoduled Item)	MT	0.300 MT	319.00	96.00
9.2		Add extra cost of material for Darbhanga Zone w.r.t Gaya Zone (as per BCD SOR)		0.000		
8.7		Cement	MT	0.300 MT	282.30	85.00
8.5		Stone Chips	cum	0.83 cum	1875.90	1557.00
8.4		Coarse Sand	cum	0.41 cum	2141.20	878.00
8.3		Local Sand	cum	22.50 cum	181.50	4084.00
7		CARRIAGE OF MATERIALS (Rates inclusive of CESS)				
4	4.1.3	Providing and laying in position cement concrete of specified grade excluding the cost of centering and shuttering-all work upto plinth level. 1:2:4 (1 Cement: 2 coarse sand:4 graded stone aggregate 20mm nominal size)	cum	0.93 cum	3323.10	3090.00
3	11.79.1	Providing and laying factory made chamfered edge Cement Concrete paver blocks of required strength, thickness & size/shape, made by table vibratory method to attain superior smooth finish using PU or equivalent moulds, laid in required Grey colour & pattern over 50mm thick compacted bed of coarse sand, compacting and proper embedding / laying of inter locking paver blocks into the sand bedding layer through vibratory compaction by using plate vibrator, filling the joints with coarse sand and cutting of paver blocks as per required size and pattern, finishing and sweeping extra sand in footpath, parks, lawns, drive ways or light traffic parking etc. all complete as per manufacturer's specifications & direction of E/I. 80 mm thick CC paver block of M-35 grade with approved colour design and pattern.	sqm	150.00 sqm	763.40	114510.00
2	2.28	Supplying and Filling in plinth with local sand and under floors including watering, ramming consolidating and dressing complete.	cum	22.50 cum	204.40	4599.00
		Size of car parking area = 25.00m. x 6.00m.				
		Development of Parking Area				
8.2		Cement	MT	1.000 MT	319.00	319.00
8.1		Bricks	%o no.	2965 no.	370.80	1099.00
8		Add extra cost of material for Darbhanga Zone w.r.t Gaya Zone (as per BCD SOR)				
7.5		Cement	MT	1.000 MT	282.30	282.00
7.4		Bricks	%o no.	2965 no.	531.00	1574.00
7.3		Stone Chips	cum	1.52 cum	1875.90	2851.00

		Grand Total				1435033.00
		Total (Non Scheduled Item)				532840.00
6		Supplying and fixing of Seating benches made of wrought iron as per approved design, sample and make including all taxex, labour, material and tools for fixing at site as per direction all complete job.		6 no.	20000.00	120000.00
		For 6 no. Seating Benches for Gearden				
5		Signage to show the direction of different buildings / activities (made on SS plate)	each	10 no.	3125.00	31250.00
4		Signage in front of each Room (made on SS plate)	each	185 no.	1750.00	323750.00
3		Signage in front of each Building	each	4 no.	1110.00	4440.00
2	AR	Labour and material cost of Steel letter including fixing at site all complete with taxes, etc.	/ letter	60.00 letter	250.00	15000.00
		SIGNAGES				
1		Supplying and installing Stainless steel Bucket of capacity 7.5 ltr for Fire Fighting Work with all fitting as per direction of E/I	each	48 no.	800.00	38400.00



5004
5001
5002
5003
3300
5004
3301
5005
3300
5006

0004
6001
6002
5004

ı kı T		Description	Detelle	_	0	stits /
. No.		Description	Details		Quar	itity
4		on of Guard Room				
1	Earthwork in	excavation in Found	4 x 1.20 x 1.20 x 2.25	=	12.96	oum
		Total	4 X 1.20 X 1.20 X 2.25		12.96	
			excluding rock) in trenches, plinth,			
	Qty same as	E/W excavation			12.96	
					12.96	cum
	Supplying ar	nd filling in plinth with	local sand and under floors including,			
			4 x 1.20 x 1.20 x 0.08	=		cum
			1 x 3.05 x 3.05 x 1.20	=	11.16	cum
				=	11.62	cum
					2	Juill
	Providing De	esignation 100A Brick				
			4 x 1.20 x 1.20			sqm
			4 x 3.30 x 0.25	=		sqm
			1 x 3.05 x 3.05			sqm
			1 x 1.20 x 1.00	=		sqm
				=	19.56	sqm
	PCC 1:3:6					
			4 x 1.20 x 1.20 x 0.075	=	0.43	cum
			1 x 3.05 x 3.05 x 0.075	=	0.70	cum
			1 x 1.20 x 1.00 x 0.075	=	0.09	
				=	1.22	cum
	DCC 1:1 5:3	in Foundation & Plint	th			
	NGC 1.1.5.5	III Foundation & Film	4 x 1.20 x 1.20 x 0.75	=	4.32	cum
			4 x 3.30 x 0.25 x 0.30	=		cum
			1 x 3.20 x 0.25 x 0.300	=	0.24	
				=	5.55	cum
	D00 4 4 5 0					
	RCC 1:1.5:3	in Column	4 x 0.30 x 0.30 x 6.75	_	2.43	01100
			4 X U.3U X U.3U X 6.75	=		cum
				_	2.43	Culli
	RCC 1:1.5:3	in beam, Lintel & Sla	ıb			
			4 x 3.30 x 0.25 x 0.20	=	0.66	cum
			4 x 3.30 x 0.25 x 0.30	=		cum
			1 x 3.96 x 3.96 x 0.15	=	2.35	
			2 x 2.50 x 0.45 x 0.08	=		cum
			1 x 1.20 x 1.00 x 0.10	=		cum
				=	4.29	cum
	Brick work w	ith bricks of class des	signation 100A in Foundation and			
			4 x 3.05 x 0.25 x 1.20	=	3.66	cum
			1 x 1.00 x 1.00 x 0.60	=		cum
			1 x 1.00 x 1.00 x 0.30	=		cum
				=	4.56	cum
	Brick work w	ith bricks of class des	signation 100A in superstructure in			
			4 x 3.05 x 0.25 x 3.15	=		cum
			1 x 1.00 x 0.25 x 2.10	=	-0.53	
			2 x 2.00 x 0.25 x 0.75	=	-0.75	cum

			=	8.33	cur
12mm thick	Cement plaster of mix	1:6 (1 cement : 6 coarse sand)			
		4 x 3.05 x 3.05	=	37.21	sqn
			=	37.21	sqr
					•
20mm thick	Cement plaster of mix	1:6 (1 cement : 6 coarse sand)			
		4 x 3.56 x 4.65	=	66.22	sqn
			=	66.22	sqr
6mm thick C	ement plaster in ceiling	g of mix 1:4 (1 cement : 46 coarse		0.00	
		1 x 3.05 x 3.05	=	9.30	
			=	9.30	sqr
	-1-1- fli				
Kotah stone	รเลม แบบring	1 x 3.05 x 3.05	=	9.30	ean
		1 x 3.03 x 3.03 1 x 1.00 x 1.00	=	1.00	
		3 x 1.00 x 1.00	=	1.35	
		2 x 2.50 x 0.25	=	1.25	
		4 x 3.05 x 0.15	=	1.83	
			=	14.73	
				2 0	- 4.
Providing an	d fixing T-iron frames f	or door choukhat			
Door	measured weight				
	D (1.00 m x 2.1 m)			18.20	kg
				40.00	
			=	18.20	kg
Providing an	∣ id fixing Flush door shu	tter			
Troviding an	id living Flash acon sha	uoi			
	D (1.00 m x 2.1 m)	1 x 1.00 x 2.10	=	2.10	sqn
	,				
			=	2.10	sqr
Duestidio	d fixing O ==== 1 Ot = 1				
Providing an	d fixing Gazed Steel w	inaow (silaing type)			
	W	2 x 2.00 x 0.75	=	3.00	san
		2 X 2.00 X 0.10		5.00	2411
			=	3.00	sqr
Providing an	d fixing M S grill				
				E4.00	la =:
				54.00	кg
			=	54.00	ka
				34.00	8
Providing M	S Reinforcement				
TMTC-500 8	8mm dia			1200.00	
TMTC-500 1	2mm dia			1000.00	kg
Centering ar		strutting, propping etc. and removal		4 4 4	_
	PCC	16 x 1.20 x 0.08 1 x 3.40 x 0.08		1.44	
	RCC	1 x 3.40 x 0.08 16 x 1.20 x 0.75		0.26 14.40	
	NOU	10 X 1.20 X 0.75	_	14.40	əqn
			=	16.10	cur

			2 x 4.00 x 0.45 x 0.10	=	0.36	
			1 x 2.11 x 0.45 x 0.10	=		cum
			1 x 3.95 x 0.45 x 0.10		0.18	cum
			1 x 6.10 x 0.45 x 0.10	=		cum
			1 x 17.89 x 0.45 x 0.10	=	0.81	cum
4	PCC 1:2:4					
				_	17.13	əyılı
				=	17.13	sam
			2 x 4.00 x 0.45	=	3.60	sqm
			1 x 2.11 x 0.45	=		sqm
			1 x 3.95 x 0.45			sqm
			1 x 6.10 x 0.45	=		sqm
			1 x 17.89 x 0.45	=		sqm
3	Brick Flat So	ling				
				_	0.21	Culli
			1 x 3.04 x 0.75 x 0.15	=	0.34 8 27	cum
			1 x 5.03 x 0.75 x 0.30	=	1.13	
			1 x 7.12 x 0.75 x 0.45	=	2.40	
			1 x 8.95 x 0.50 x 0.60	=	2.69	
			2 x 4.00 x 0.45 x 0.10	=	0.36	
			1 x 2.11 x 0.45 x 0.10	=		cum
			1 x 3.95 x 0.45 x 0.10		0.18	cum
			1 x 6.10 x 0.45 x 0.10	=		cum
_	Cappiying ai	mmg m pmiui with	1 x 17.89 x 0.45 x 0.10	=	0.81	cum
2	Supplying ar	nd filling in plinth with	local sand and under floors including,			
				=	7.36	sqm
			2 x 4.00 x 0.45 x 0.43	=	1.55	
			1 x 2.11 x 0.45 x 0.43	=		cum
			1 x 3.95 x 0.45 x 0.43			cum
			1 x 6.10 x 0.45 x 0.43	=		cum
			1 x 17.89 x 0.45 x 0.43	=		cum
1	E/W excavation	on				
	Open Air Th	eater type Earthen S	Seating platform			
	Onen Air Th	aatau turaa Farithan (Santina ulatfaun			
				=	19.13	cum
			1 × 1.20 × 1.00			
			1 x 1.20 x 1.00	=		sqm
		RCC	1 x 3.96 x 3.96 2 x 2.50 x 0.45	=	15.68	sqm
	of form for		oofs, landings, balconies and access		45.00	
			g strutting, propping etc. and removal			
				=	32.40	cum
		PCC	4 x 1.20 x 6.75	=	32.40	sqm
	of form for C		abutments, posts and struts			
			g strutting, propping etc. and removal			
				=	29.78	cum
			4 x 3.30 x 0.60	=	7.92	sqm
		RCC	4 x 3.30 x 0.60	=	7.92	sqm
			1 x 3.20 x 0.85	=	2.72	sqm
		PCC	4 x 3.30 x 0.85	=	11.22	sqm

				=	1.71	cum
-	Daile	OM 4.0				
5	Brick work in	CIM 1:6	4 ~ 40 00 0 05 0 75		0.70	01.12
			1 x 19.89 x 0.25 x 0.75 1 x 8.18 x 0.25 x 0.60	=		cum
				=		
			1 x 5.95 x 0.25 x 0.45	=		cum
			1 x 4.11 x 0.25 x 0.30	=	0.31	cum
				=	5.94	cum
6	12 mm Ceme	nt Plaster in CM 1:6				
			1 x 12.48 x 0.75	=	9.36	sqm
			2 x 1.00 x 0.60	=	1.20	sqm
			2 x 1.00 x 0.45		0.90	sqm
			1 x 4.11 x 0.30	=		sqm
				=	12.69	sam
						<u> </u>
	Development	t of Parking Area				1
	Size of ca	ar parking area =				
		om. x 6.00m.				
2			al sand and under floors including,			
	Supplying and		1 x 25.00 x 6.00 x 0.15	=	22.50	cum
			1 X 23.00 X 0.00 X 0.13			
				=	22.50	cum
3	Interlocking C					
J			1 x 25.00 x 6.00	=	150.00	sqm
				=	150.00	sqm
4	PCC 1:2:4					
_	PCC 1.2.4		2 x 31.00 x 0.15 x 0.10	=	0.93	cum
				=	0.93	cum
	Construction	of Approach Road / I	Pathways			
	Jonisti detion	or Approach Road / I	umuys			
	Supplying and	d filling in plinth with loc	al sand and under floors including,			
	1 - 7 - 3 - 3 - 1	J - F	1 x 742.00 x 3.05 x 0.10	=	226.31	cum
			1 x 742.00 x 1.20 x 0.30	=	267.12	
				_	493.43	CIIM
				_	-755.45	Guill
	Providing Des	ignation 100A Brick fla			0000	
			1 x 742.00 x 3.05	=	2263.10	
				=	2263.10	sqm
	Providing Des	signation 100A one Brid	ck on Edge Soling			
			1 x 742.00 x 3.05	=	2263.10	sqm
				=	2263.10	
						•
	++					
	PCC 1:2:4					
	PCC 1:2:4		1 x 742.00 x 3.05 x 0.150	=	339.47	cum

			strutting, propping etc. and removal bases of columns etc. for mass			
	concrete	PCC	2 x 742.00 x 0.15	=	222.60	sqm
				=	222.60	sqm
						•
	Providing Dr	y Rubble flooring with a	approved size and type of Rubble			
			2 x 742.00 x 0.60 x 0.15	=	133.56	
				_	133.56	cum
	Cast in Situ	Cement Concrete M 20	Kerb with Channel (Construction of			
			2 x 742.00	=	1484.00	m
				=	1484.00	m
	Comptunatio	n of Main Coto				
<u> </u>		n of Main Gate excavation in Foundat	ion			
•	LaitiWOIK III	CAGAVALION III I GUIIUAL	2 x 2.15 x 2.15 x 1.78	=	16.46	cum
		Total			16.46	
			kcluding rock) in trenches, plinth,		40.45	
	Qty same as	E/W excavation			16.46 16.46	
					16.46	cum
	Supplying ar	nd filling in plinth with lo	cal sand and under floors including,			
			2 x 2.15 x 2.15 x 0.10	=	0.92	cum
				_	0.00	
				=	0.92	cum
	Providing De	esignation 100A Brick fl	at Soling			
			2 x 2.00 x 2.00	=	8.00	sqm
				=	8.00	sqm
	D00 1 0 0					
	PCC 1:3:6		2 x 2.00 x 2.00 x 0.100	=	0.80	cum
			2 X 2.00 X 2.00 X 0.100	=		cum
					3.55	
	RCC 1:1:2 in	Foundation & Plinth				
			2 x 1.80 x 1.80 x 0.15	=	0.97	
			2 x 1.88(ave. area) x 0.40	=	1.50	cum
				=	2.47	cum
	D00115					
	RCC 1:1:2 in	Column	2 x 1.00 x 1.00 x 0.95	=	1 00	cum
			2 x 2 x 1.00 x 0.25 x 5.00	=	5.00	
			2 x 2.50 x 1.00 x 0.30	=		cum
				=		cum
			strutting, propping etc. and removal			
	of form for fo		ses of columns etc. for mass		4.00	
		For PCC For RCC	2 x 8.00 x 0.10 2 x 7.20 x 0.15	=		sqm sqm
		I UI NUU	2 x 7.20 x 0.15			
				=	3.76	sqm
	Centering ar	nd shuttering including	strutting, propping etc. and removal			
			abutments, posts and struts			
		, p, p.010, c				

		2 x 2 x 2.50 x 5.00		50.00	-
		2 x 2.50 x 1.00	=	5.00	
		2 x 9.00 x 0.30	=	5.40	
			=	68.00	sqn
Reinforcem	nent for RCC Work				
		strutting, propping etc. and removal es of columns etc. for mass			
	TMTC-500 8mm dia		=	600.00	ka
	TMTC-500 12mm dia		=	1350.00	
Brick work	with bricks of class dosig	nation 100A in superstructure in			
DIICK WOIK	with bricks of class desig	2 x 2 x 0.50 x 0.25 x 5.00	=	2.50	cum
			=	2.50	cun
12mm thick	Cement plaster of mix 1	:6 (1 cement : 6 coarse sand)			
		2 x 2 x 0.50 x 5.00	=	10.00	sqm
			=	10.00	sqn
0 '1 1	L. L. L. L. P.				
Granite sto	ne slab cladding	2 x 4.40 x 5.10	=	44.88	0.0100
		2 x 2 x 2.50 x 0.30	=	3.00	
		2 x 2.50 x 0.50 2 x 2.50 x 1.00		5.00	
		2 x 1.60 x 1.00		3.20	
		2 x 0.30 x 1.00		0.60	
		2 x 0.65 x 1.00	=	1.30	
	-		=	57.98	sqn
M C C will	1-				
M S Grill ga	ale			580.00	ka
			=	580.00	_
Synthetic e	namel paint over Steel s				
		1 x 4.50 x 3.00	=	13.50	sqm
			=	13.50	

		DETAILED	ESTIMATE	OF BOUND	ARY WA	LL				
SI. No.	Item No.	Item of Work	Location	Decription	Length L		Height H/Depth	Nos Nos	Quantity	unit
1		WORK IN EXCAVATION			L	Б	п/Берш	NOS		
	2.8.1	Earthwork in excavation in	- ··	F-1 &F-2	1.20	0.80	1.45	191	265.87	
		areas(exceeding 30cm in depth. 1.5m in	Footing	F-3	1.20	1.08	1.45	49	92.08	
		width as well es 10sqm on plan) incloding	Below Tie		956.00	0.25	0.25	1	59.75	
		dressing of sides and ramming of bottom, lift upto 1.5 including getting out the	Beam		936.00	0.25	0.25	1	39.73	
		excavated soil and disposal of surplus soil								
_		as directed within a lead of 50m							417.70	cu.m
2		FILLING				447.7	100		117.70	
	2.26	Filling available excavated earth (excluding rock) in trenches and plinth side of	Qty same as	Excavated Qty.		417.7	00		417.70	
		foundation etc. in layers not exceeding	excavation							
		20cm. thick in depth consolidating each							417.70	cu m
3	SAND F	denosited laver by ramming and watering							417.70	Cu.III
٠		Suppliying and filling in plinth with local	In							
	2.20	sand and under floots including watering,	Foundation	F-1 &F-2	1.200	0.800	0.100	191	18.34	
		ramming consolidating and dressing		F-3	1.200	1.080	0.100	49	6.35	
		complete.								
									24.69	cu.m
4		RICK SOLING								
	11.72	Providing designation 100 A one brick flat soling joints filled with local sand including	In Foundation	F-1 &F-2	1.200	0.800		191	183.36	
		cost of watering, taxes, royalty all complete	Foundation	F-3	1.200	1.080		49	63.50	
		as per building specification and direction	Below Tie	1-0						
		of E/I,	Beam		956.00	0.250		1	239.00	
									485.86	sq.m
5	P.C.C.			T						
	4.1.5	Providing and laying in position cement	ln 	F-1 &F-2	1.200	0.800	0.100	191	18.34	
		concrete of specified grade excluding the cost of centring and shuttering- all work	Foundation	F-3	1.200	1.080	0.100	49	6.35	
		upto plinth level.		1-5	1.200	1.000	0.100	43	0.00	
		1:3:6 (1cement: 3 coarse sand : 6 graded						(A)	24.69	
		stone aggregate 20mm nominal size)						(7-1)	1.00	
								(A)	24.690	cu.m
6	R.C.C. V	WORK in Foundation & Plinth		ı						
	5.1.1	Providing and laying in position specified	Raft							
		grade of reinforced cement concrete	_ In	F-1 &F-2	1.200	0.800	0.150	191	27.50	
		excluding the cost of centring, shuttering, finishing & reinforcement - all work upto	Foundation Pedestal							
		plinth level.	In	F-1 &F-2	1.050	0.600	0.150	191	18.05	
		1:1:2 (1 cement:1 coarse sand:2 graded	Foundation				0.200			
		stone aggregate	Column up	F-1 &F-2	0.250	0.300	0.750	191	10.74	
		20mm nominal size)	to tie beam Raft							
			In	F-3	1.200	1.080	0.150	49	9.53	
			Foundation		2.200	2.000	0.250			
			Pedestal							
			In Foundation	F-3	1.050	0.800	0.150	49	6.17	
			Column up							
			to tie beam	F-3	0.250	0.300	0.750	98	5.51	
									77.50	cu.m
		WORK ABOVE TIE LVL.								
7	5.2.1	Reinforced cement concrete work in wall		Stiffner	0.250		2.100	289	45.52	_
		(any thickness), including attached pilasters, buttresses, plinth and struts etc		Tie beam	956.00			1	59.75	
		upto floor ive level excluding the cost of		At top	956.00	0.300	0.100	1	28.68	_
	BBIOK	centring shuttering finishing &							133.95	cu.m
8	6 1 14A	WORK Brick work with bricks of class designation	Wall		056.00	0.350	1 500	1	250 50	
0	+	100A in superstructure above plinth level	vvali		956.00	0.250	1.500	1 (A)	358.50 358.50	_
	6.3A	upto five floor cement mortar 1:6 (1cement	Less	Stiffner	0.250	0.250	1.500	289	27.09	_
		:6 coarse sand)	LC55	Suillei	0.250	0.230	1.500	289 (B)	27.09	_
								(A - B)	331.41	_
	PL ASTI	ER WORK		<u> </u>				(~ ~ 0)	JJ 1.41	ou.III
9		12mm thick Cement plaster of mix 1:6 (1		Wall	956.00		1.600	2	3059.20	
-		cement : 6 coarse sand)		vvaii	956.00		0.350	1	334.60	
				Stiffner	1.100		0.600	289	190.74	
					1.100		3.500	_05	.55.17	

								3606.22	
								3606.22	_
	FINISH	ING WORK						0000.22	34
10		Finishing walls with Acrylic Smooth exterior paint of required shade :							
		New work (Two or more coat applied @ 1.67 ltr/ 10 sqm over and including priming coat of exterior primer applied @ 2.20 kg/ 10 sqm) New work (Two or more coat applied @ 1.67 ltr/ 10 sqm over a nd including priming coat of exterior primer applied @ 2.20 kg/ 10 sqm)		Wall				3606.22	sq.m
11	13.81.3	Applying priming coat with ready mixed	Steel work		956.00	0.600	1	573.60	_
		zinc chromate yellow primer of approved						573.600	
12	13.93.1	Painting with synthetic enamel paint of	Steel work		956.00	0.600	1	573.60	_
		approved brand and manufacture to give						573.600	sq.m
	STEEL								
13	9.48.1	Providing and fixing M.S. grills of							
		requirement pattern in frames of windows etc. with M.S. flats, square or	Grill	Over Boundry	956.00	0.60	1	573.60	sq.m
		round bars etc.all complete				Per sq m. @) 25kg	14340.00	
							Total	14340.00	Kgs.
14	5.22	Reinforcement for RCC work including straightening, cutting, bending, placing in position and bonding all complete.							J
	5.22.7A	TMTC-500 -8mm dia						12850	Kgs.
		TMTC-500 -10mm dia						6750	
	5.22.7C	TMTC-500 -12mm dia						14200	
	SHUTT	ERING							
15	5.9.1	Centring and shuttering including strutting,		F-1 &F-2	0.800	0.150	382	45.84	
		propping etc. and removal of form for	RCC	F-1 &F-2	1.200	0.150	382	68.76	
		foundation, footings, basees of columns etc. for mass concrete.		F-3	1.200	0.150	98	17.64	
				F-3	1.080	0.150	98	15.88	
			PCC		4.000	0.100	191	76.40	_
			PCC		4.560	0.100	49	22.34	
								246.86	_
16	5.9.6	Centring and shuttering including strutting,	Above TB	0.155	1.10	2.10	289	667.59	<u> </u>
		propping etc. and removal of form for	Below TB	Stiffner	1.10	0.75	289	238.43	
		columns, pillars, piers, abutments, posts						906.02	sq.m
17	5.9.5	Centring and shuttering including strutting,		ТВ	956.00	0.250	2	478.000	
		propping etc. and removal of form for lintel,		Тор	956.00	0.250	1	239.000	_
				·				717.000	sq.m
18		С	ARRIAGE	OF MATER	RIALS				
		Type of materials							
		Cement						125.850	МТ
		Coarse Sand						241.73	_
		Local Sand						34.41	_
		Stone Chips						202.94	
		Brick						179401	_
		Steel						33.800	
		Add Extra Cost						30.000	
		Brick						179401.0	Nos.
		Cement						125.850	_
								0.000	

SI. no.						Material Statement (for carriage purpose)											
	Particulars of Item	Quantity		Cement in kg.	Sand in cum.	Stone chips in cum.	Bricks in no.	Local Sand									
(Construction of Boundary Wall																
1 E	Brick flat soling	485.86	sqm.				15684	9.72									
2 E	Brick work in CM (1:6)	331.41	cum.	20713.13	86.17		163717										
3	12 mm Cement Plaster in CM (1:6)	3606.22	sqm.	12982.39	54.09												
4 F	PCC M100 (1:3:6)	24.69	cum.	5431.80	11.60	23.21											
5 F	RCC M250	211.45	cum.	86694.50	89.87	179.73											
6 5	Sand in filling	24.69	cum.					24.69									
	Total			125821.82	241.73	202.94	179401	34.41									
				125.850													
				MT													
	APPROACH ROAD, PATHWAYS & DRAIN																
1 E	Brick edge soling	2263.10	sqm.				121755	90.52									
2 E	Brick flat soling	2263.10	sqm.				73053	45.26									
3 F	PCC M150 (1:2:4)	339.47	cum.	108630.40	151.06	302.13											
4 8	Sand in filling	493.43	cum.					493.43									
	Total			108630.40	151.06	302.13	194808	629.21									
				108.650													
				MT													

. No.	Description	D	Details		Quantit	у
	Earthwork in excavation in areas (exc 10sqm on plan) including dressing of s getting out the excavated soil and dispo All Kind of soil	ides and rammir	ng of bottom, lift upto 1.5 including			
	Foundation					
	F-1		1 x 2.90 x 3.40 x 2.23	=	21.94	cum
	F-2		1 x 3.25 x 4.00 x 2.23	=	28.93	cum
	F-3		1 x 3.25 x 3.30 x 2.23	=	23.86	cum
	F-4		1 x 3.00 x 9.20 x 2.23	=	61.41	cum
	F-5		2 x 3.25 x 3.25 x 2.23	=	47.00	cum
	F-6		2 x 3.00 x 4.40 x 2.23	=	58.74	cum
	F-7		1 x 3.70 x 4.00 x 2.23	=	32.93	cum
	F-8		1 x 3.30 x 8.00 x 2.23	=	58.74	cum
	F-9		1 x 3.40 x 9.40 x 2.23	=	71.11	cum
	F-10		1 x 3.40 x 5.00 x 2.23	=	37.83	
	F-11		1 x 9.30 x 5.00 x 2.23	=	103.46	cum
	F-12		1 x 3.30 x 3.50 x 2.23	=	25.70	
	F-13		1 x 3.30 x 3.30 x 2.23	=	24.23	cum
	F-14		1 x 3.40 x 3.10 x 2.23	=	23.45	cum
	F-15		1 x 4.00 x 3.10 x 2.23	-	27.59	cum
	TB-1		2 x 1.75 x 0.25 x 0.53	-		cum
	TB-2		1 x 23.68 x 0.25 x 0.53	=		cum
	TB-3		1 x 3.60 x 0.25 x 0.53	=		cum
	TB-4		1 x 16.48 x 0.25 x 0.53	=		cum
	TB-5		1 x 3.60 x 0.25 x 0.53	=		cum
	TB-6		2 x 8.76 x 0.25 x 0.53	=		cum
	TB-7		3 x 0.51 x 0.25 x 0.53	=		cum
	TB-8		1 x 4.87 x 0.25 x 0.53	=		cum
	TB-9		1 x 4.37 x 0.25 x 0.53	=		cum
	Steps		1 x 2.80 x 1.27 x 0.30	=		cum
	Сторо		1 x 3.35 x 1.27 x 0.30	=		cum
			1 x 3.05 x 1.27 x 0.30	=		cum
			1 x 3.19 x 1.27 x 0.30	=		cum
			2 x 3.35 x 0.25 x 0.30	_		cum
	Ramp		1 x 1.27 x 0.25 x 0.30	=		cum
			2 x 3.05 x 0.25 x 0.30	_		cum
			1 x 1.27 x 0.25 x 0.30	_		cum
			2 x 3.15 x 0.25 x 0.30	_		cum
			1 x 1.25 x 0.25 x 0.30	_		cum
	Total		1 7 1.23 7 0.23 7 0.30	_	663.74	
	1000				300.74	Jaili
2	Surface dressing of the ground inc exceeding 15cm deep and disposal of r					
	Bldg Area		1 x 220.00	=	220.00	sqm
	Total			-	220.00	
3	Filling available excavated earth (excluetc. in layers not exceeding 20cm. thi ramming and watering lead.					-
			Total excavated quantity	=	663.74	cum
			Less qty of PCC	_	-20.93	

No.		Description	D	Details		Quantit	у
				Less qty of Sand	=	-31.59	cum
				Less qty of Brick soling.	=	-38.15	cum
		Total		13		878.40	
4		filling in plinth with local sand dressing complete.	and and under fl	oors including watering, ramming			
	Foundation	F-1		1 x 2.90 x 3.40 x 0.10	=	0.99	cum
		F-2		1 x 3.25 x 4.00 x 0.10	=	1.30	cum
		F-3		1 x 3.25 x 3.30 x 0.10	=	1.07	cum
		F-4		1 x 3.00 x 9.20 x 0.10	=	2.76	cum
		F-5		2 x 3.25 x 3.25 x 0.10	=	2.11	cum
	Foundation	F-6		2 x 3.00 x 4.40 x 0.10	=	2.64	cum
		F-7		1 x 3.70 x 4.00 x 0.10	=	1.48	cum
		F-8		1 x 3.30 x 8.00 x 0.10	=		cum
		F-9		1 x 3.40 x 9.40 x 0.10	=		cum
		F-10		1 x 3.40 x 5.00 x 0.10	=		cum
		F-11		1 x 9.30 x 5.00 x 0.10	=	4.65	
	Foundation	F-12		1 x 3.30 x 3.50 x 0.10	=		cum
		F-13		1 x 3.30 x 3.30 x 0.10	=		cum
		F-14		1 x 3.40 x 3.10 x 0.10	=		cum
		F-15		1 x 4.00 x 3.10 x 0.10	_		cum
		TB-1		2 x 1.75 x 0.25 x 0.10	_		cum
		TB-2		1 x 23.65 x 0.25 x 0.10	=		cum
		TB-3		1 x 3.60 x 0.25 x 0.10	=		cum
		TB-4		1 x 16.48 x 0.25 x 0.10	_		cum
		TB-5		1 x 3.60 x 0.25 x 0.10	_		cum
		TB-6		2 x 8.70 x 0.25 x 0.10	_	0.44	
		TB-7		3 x 0.51 x 0.25 x 0.10	_		cum
	Below plinth			0 X 0.01 X 0.20 X 0.10		0.04	Odili
	beam	TB-8		1 x 4.85 x 0.25 x 0.10	=	0.12	cum
		TB-9		1 x 4.37 x 0.25 x 0.10	=	0.11	cum
		Steps		1 x 2.80 x 1.27 x 0.15	=	0.53	cum
				1 x 3.35 x 1.27 x 0.15	=	0.64	cum
				1 x 3.05 x 1.27 x 0.15	=	0.58	cum
				1 x 3.19 x 1.27 x 0.15	=	0.61	cum
		Б		2 x 3.35 x 0.25 x 0.15	=	0.25	cum
		Ramp		1 x 1.27 x 0.25 x 0.15	=	0.05	cum
				2 x 3.05 x 0.25 x 0.15	=		cum
				1 x 1.27 x 0.25 x 0.15	=	0.05	cum
				2 x 3.15 x 0.25 x 0.15	=		cum
				1 x 1.25 x 0.25 x 0.15	=	0.05	cum
	In plinth	Bed Room		2 x 3.35 x 4.27 x 0.90	=	25.72	
	1 ****	Bed Room		2 x 3.35 x 4.12 x 0.90	=	24.81	
		Balcony		1 x 3.63 x 1.22 x 0.90	=		cum
		Balcony		2 x 3.05 x 1.22 x 0.90	_		cum
		Dining Room		2 x 3.05 x 4.27 x 0.90	=	23.38	
		Toilet Area		2 x 1.50 x 2.10 x 0.90	=		cum
		Toilet Area		2 x 1.55 x 2.10 x 0.90	=		cum
		Kitchen		2 x 2.10 x 2.98 x 0.90	=	11.25	
		Living Room		2 x 3.55 x 4.27 x 0.90	=	27.25	
		Guest Room Stair Room		1 x 3.85 x 3.35 x 0.90 1 x 4.27 x 2.25 x 0.30	=	11.59	cum
		Total		1 X 4.21 X 2.23 X U.3U		∠.88 183.48	_

. No.		Description	D	Details		Quantity
5				ed with local sand including cost ification and direction of E/I.		
	Foundation	F-1		1 x 2.90 x 3.40	=	9.86 sqm
		F-2		1 x 3.25 x 4.00	=	13.00 sqm
		F-3		1 x 3.25 x 3.30	=	10.73 sqm
		F-4		1 x 3.00 x 9.20	=	27.60 sqm
		F-5		2 x 3.25 x 3.25	=	21.13 sqm
	Foundation	F-6		2 x 3.00 x 4.40	=	26.40 sqm
		F-7		1 x 3.70 x 4.00	=	14.80 sqm
		F-8		1 x 3.30 x 8.00	=	26.40 sqm
		F-9		1 x 3.40 x 9.40	=	31.96 sqm
		F-10		1 x 3.40 x 5.00	=	17.00 sqm
		F-11		1 x 9.30 x 5.00	_	46.50 sqm
	Foundation	F-12				
	Foundation	F-13		1 x 3.30 x 3.50	=	11.55 sqm
				1 x 3.30 x 3.30	=	10.89 sqm
		F-14		1 x 3.40 x 3.10	=	10.54 sqm
		F-15		1 x 4.00 x 3.10	=	12.40 sqm
		TB-1		2 x 1.75 x 0.25	=	0.88 sqm
		TB-2		1 x 23.65 x 0.25	=	5.91 sqm
		TB-3		1 x 3.60 x 0.25	=	0.90 sqm
		TB-4		1 x 16.48 x 0.25	=	4.12 sqm
		TB-5		1 x 3.60 x 0.25	=	0.90 sqm
		TB-6		2 x 8.70 x 0.25	=	4.35 sqm
	Below plinth	TB-7		3 x 0.51 x 0.25	=	0.38 sqm
	beam			1 x 4.85 x 0.25	=	1.21 sqm
		TB-9		1 x 4.37 x 0.25	=	1.09 sqm
		Steps		1 x 2.80 x 1.27	=	3.56 sqm
				1 x 3.35 x 1.27	=	4.25 sqm
				1 x 3.05 x 1.27	=	3.87 sqm
				1 x 3.19 x 1.27	=	4.05 sqm
		Ramp		2 x 3.35 x 0.25	=	1.67 sqm
		ramp		1 x 1.27 x 0.25	=	0.32 sqm
				2 x 3.05 x 0.25	=	1.52 sqm
				1 x 1.27 x 0.25	=	0.32 sqm
				2 x 3.15 x 0.25	=	1.58 sqm
				1 x 1.26 x 0.25	=	0.31 sqm
	In plinth	Bed Room		2 x 3.35 x 4.27	=	28.58 sqm
		Bed Room		2 x 3.35 x 4.12	_	27.57 sqm
		Balcony		1 x 3.63 x 1.22	_	4.42 sqm
		Balcony		2 x 3.05 x 1.22	_	7.43 sqm
		Dining Room		2 x 3.05 x 4.27	=	25.97 sqm
		Toilet Area		2 x 1.50 x 2.10	=	6.30 cum
		Toilet Area		2 x 1.55 x 2.10	=	6.49 cum
		Kitchen		2 x 2.14 x 2.98	=	12.73 cum
		Living Room		2 x 3.55 x 4.27	=	30.28 cum
		Guest Room		1 x 3.85 x 3.35	=	16.88 cum
		Stair Room		1 x 4.29 x 2.25	=	9.65 cum
		Total				508.60 sqm

SI. No.		Description	D	Details		Quantit	у
7				of specified grade excluding the cost of			
	centering and sh	uttering-all work upto plinth l	evel.	1:2:4(1 Cement: 2 coarse sand:4 graded			
	In Flooring base						cum
	Foundation	F-1		1 x 2.90 x 3.40 x 0.08	=	0.74	cum
		F-2		1 x 3.25 x 4.00 x 0.08	=	0.98	cum
		F-3		1 x 3.25 x 3.30 x 0.08	=	0.80	cum
		F-4		1 x 3.00 x 9.20 x 0.08	=	2.07	cum
		F-5		2 x 3.25 x 3.25 x 0.08	=	1.58	cum
	Foundation	F-6		2 x 3.00 x 4.40 x 0.08	=	1.98	cum
		F-7		1 x 3.70 x 4.00 x 0.08	=	1.11	cum
		F-8		1 x 3.30 x 8.00 x 0.08	=	1.98	cum
		F-9		1 x 3.40 x 9.40 x 0.08	=	2.40	cum
		F-10		1 x 3.40 x 5.00 x 0.08	=	1.28	cum
		F-11		1 x 9.30 x 5.00 x 0.08	=	3.49	cum
	Foundation	F-12		1 x 3.30 x 3.50 x 0.08	=	0.87	cum
		F-13		1 x 3.30 x 3.30 x 0.08	=	0.82	cum
		F-14		1 x 3.40 x 3.10 x 0.08	=	0.79	cum
		F-15		1 x 4.00 x 3.10 x 0.08	=	0.93	cum
		TB-1		2 x 1.75 x 0.25 x 0.08	=	0.07	cum
		TB-2		1 x 23.65 x 0.25 x 0.08	=	0.44	cum
		TB-3		1 x 3.60 x 0.25 x 0.08	=	0.07	cum
		TB-4		1 x 16.48 x 0.25 x 0.08	=	0.31	cum
		TB-5		1 x 3.60 x 0.25 x 0.08	=	0.07	cum
		TB-6		2 x 8.70 x 0.25 x 0.08	=	0.33	cum
		TB-7		3 x 0.51 x 0.25 x 0.08	=	0.03	cum
	Below plinth	TB-8					
	beam	16-0		1 x 4.85 x 0.25 x 0.08	=	0.09	cum
		TB-9		1 x 4.37 x 0.25 x 0.08	=	0.08	cum
		Steps		1 x 2.80 x 1.27 x 0.08	=	0.27	cum
				1 x 3.35 x 1.27 x 0.08	=	0.32	cum
				1 x 3.05 x 1.27 x 0.08	=	0.29	cum
				1 x 3.19 x 1.27 x 0.08	=	0.30	cum
		Ramp		2 x 3.35 x 0.25 x 0.08	=	0.13	cum
		Tamp		1 x 1.27 x 0.25 x 0.08	=	0.02	cum
				2 x 3.05 x 0.25 x 0.08	=	0.11	cum
				1 x 1.27 x 0.25 x 0.08	=	0.02	cum
				2 x 3.15 x 0.25 x 0.08	=	0.12	cum
				1 x 1.26 x 0.25 x 0.08	=	0.02	cum
		Bed Room		2 x 3.35 x 4.27 x 0.075	=	2.14	cum
		Bed Room		2 x 3.35 x 4.12 x 0.075	=		cum
		Balcony		1 x 3.63 x 1.22 x 0.075	=	0.33	cum
		Balcony		2 x 3.05 x 1.22 x 0.075	=		cum
		Dining Room		2 x 3.05 x 4.27 x 0.075	=	1.95	cum
		Toilet Area		2 x 1.50 x 2.10 x 0.075	=		cum
		Toilet Area		2 x 1.55 x 2.10 x 0.075	=		cum
		Kitchen		2 x 2.14 x 2.98 x 0.075	=		cum
		Living Room		2 x 3.55 x 4.27 x 0.075	=		cum
		Guest Room		1 x 3.85 x 3.35 x 0.075	=		cum
		Stair Room		1 x 4.29 x 2.25 x 0.075	=		cum
		***		1 X 1.20 X 2.20 X 0.070			cum
		Total				21	Julii

SI. No.		Description	D	Details		Quantit	у
8	Providing and la	ying in position specified gr	ade o	f reinforced cement concrete excluding			
	_			nforcement - all work upto plinth level.			
	In Foundation	F-1		1 x 2.90 x 3.40 x 0.40	=	3.94	cum
		PEDESTAL		1 x 0.60 x 0.90 x 0.30	=	0.16	cum
		F-2		1 x 3.25 x 4.00 x 0.50	=	6.50	cum
		PEDESTAL		1 x 0.60 x 0.90 x 0.20	=	0.11	cum
		F-3		1 x 3.25 x 3.30 x 0.40	=	4.29	cum
		PEDESTAL		1 x 0.60 x 0.90 x 0.30	=	0.16	cum
		F-4		1 x 3.00 x 9.20 x 0.40	=	11.04	cum
		BEAM		1 x 9.20 x 0.70 x 0.60	=	3.86	cum
		F-5		2 x 3.25 x 3.25 x 0.40	=	8.45	cum
		PEDESTAL		2 x 0.60 x 0.90 x 0.30	=	0.32	cum
	In Foundation	F-6		2 x 3.00 x 4.40 x 0.50	=	13.20	cum
		PEDESTAL		2 x 0.60 x 0.90 x 0.20	=	0.22	cum
		F-7		1 x 3.70 x 4.00 x 0.50	=	7.40	cum
		PEDESTAL		1 x 0.60 x 0.90 x 0.20	=	0.11	cum
		F-8		1 x 3.30 x 8.00 x 0.40	=	10.56	cum
		BEAM		1 x 8.00 x 0.70 x 0.60	=	3.36	cum
		F-9		1 x 3.40 x 9.40 x 0.30	=	9.59	cum
		BEAM		1 x 9.40 x 0.70 x 0.70	=	4.61	cum
		F-10		1 x 3.40 x 5.00 x 0.50	=	8.50	cum
		PEDESTAL		1 x 0.60 x 0.90 x 0.20	=		cum
		F-11		1 x 9.30 x 5.00 x 0.40	=	18.60	cum
		BEAM		1 x 9.30 x 0.70 x 0.60	=	3.91	cum
	In Foundation	F-12		1 x 3.30 x 3.50 x 0.40	=	4.62	cum
		PEDESTAL		1 x 0.60 x 0.90 x 0.30	=		cum
		F-13		1 x 3.30 x 3.30 x 0.40	=	4.36	cum
		PEDESTAL		1 x 0.60 x 0.90 x 0.30	=		cum
		F-14		1 x 3.40 x 3.10 x 0.40	=	4.22	cum
		PEDESTAL		1 x 0.60 x 0.90 x 0.30	=	0.16	cum
		F-15		1 x 4.00 x 3.10 x 0.50	=	6.20	cum
		Total				138.88	
9	buttresses, plin	th and struts etc upto floo ning & reinforcement ; 1:1:2	or V	hickness), including attached pilasters, level excluding the cost of centering, ment: 1 coarse sand : 2 graded stone			
		C-1	Colu	13 x 0.30 x 0.60 x 2.05	=	4.80	cum
		C-2	mn upto	5 x 0.30 x 0.60 x 2.05	=	1.85	cum
		C-2A	Gro	4 x 0.30 x 0.60 x 2.05	=	1.48	cum
		C-3	und	2 x 0.30 x 0.60 x 2.05	=		cum
		C-1	Colu	13 x 0.30 x 0.60 x 9.90	=	23.17	cum
		C-2	mn Abo	5 x 0.30 x 0.60 x 9.90	=	8.91	cum
		C-2A	ve	4 x 0.30 x 0.60 x 12.30	=	8.86	cum
		C-3	Tie	2 x 0.30 x 0.60 x 9.90	=	3.56	cum
		Total				53.35	cum
						55.50	

SI. No.	I	Description	D	Details		Quantit	у
10	degree, landings and spiral stair finishing and rei 20 mm nominal s	s, balconies, shelves, chajjas cases upto floor five level nforcement with 1:2:4 (1 cer size). Add or deduct for providing M. 15grado P. C. inst	s, linte exclu nent:2 riding	ended floors, roofs having slope upto 15 els, bands, plain window sills, staircases uding the cost of centering, shuttering, 2 coarse sand:4graded stone aggregate richer or leaner mixes respectively at all f M 20 grade P.C.C. Proiding M 25			
	Tie beam	TB-1		2 x 1.75 x 0.25 x 0.30	=	0.26	cum
		TB-2		1 x 23.68 x 0.25 x 0.30	=	1.78	cum
		TB-3		1 x 3.60 x 0.25 x 0.30	=	0.27	cum
		TB-4		1 x 16.48 x 0.25 x 0.30	=	1.24	cum
		TB-5		1 x 3.60 x 0.25 x 0.30	=	0.27	cum
		TB-6		2 x 8.76 x 0.25 x 0.30	_	1.31	cum
		TB-7		3 x 0.51 x 0.25 x 0.30	=		cum
		TB-8		1 x 4.87 x 0.25 x 0.30	=		cum
		TB-9		1 x 4.37 x 0.25 x 0.30	_		cum
	Plinth beam	PB-1		1 x 1.75 x 0.25 x 0.25	_		cum
	i ilitar beam	PB-2		1 x 23.68 x 0.25 x 0.45	=		cum
		PB-3					
		PB-4		1 x 3.30 x 0.25 x 0.25	=		cum
				1 x 13.19 x 0.25 x 0.45	=		cum
		PB-5		1 x 3.60 x 0.25 x 0.45	=		cum
		PB-6		1 x 3.30 x 0.25 x 0.25	=	0.21	
		PB-6A		1 x 2.50 x 0.25 x 0.35	=		cum
		PB-7		1 x 3.60 x 0.25 x 0.45	=	0.41	cum
		PB-8		1 x 6.99 x 0.25 x 0.45	=	0.79	cum
		PB-8A		1 x 6.99 x 0.25 x 0.45	=	0.79	cum
		PB-9		1 x 3.60 x 0.25 x 0.45	=	0.41	cum
		PB-10		1 x 1.75 x 0.25 x 0.25	=		cum
		PB-12		1 x 3.60 x 0.25 x 0.45	=		cum
		PB-13 PB-14		2 x 8.76 x 0.25 x 0.45	=		cum
		PB-14A		2 x 0.51 x 0.25 x 0.25 2 x 0.51 x 0.25 x 0.25	_		cum
		PB-15		1 x 8.76 x 0.25 x 0.55	_		cum
		PB-16		1 x 2.35 x 0.25 x 0.25	=		cum
	Beam +3300 lv	PB-17		1 x 7.99 x 0.25 x 0.55	=	1.10	cum
		PB-18		1 x 3.60 x 0.25 x 0.45	=	0.41	cum
		PB-19		2 x 9.26 x 0.25 x 0.55	=		cum
		PB-20		1 x 7.99 x 0.25 x 0.60	=		cum
		PB-21		1 x 8.76 x 0.25 x 0.45	=		cum
		D D1		3 x 1.50 x 0.25 x 0.15 4 x 1.35 x 0.25 x 0.15	=		cum
		D2		2 x 1.20 x 0.13 x 0.15	_		cum
		D3		2 x 1.05 x 0.13 x 0.15	=		cum
		W		2 x 1.50 x 0.25 x 0.15	=		cum
	Lintel Band	W1		3 x 1.50 x 0.25 x 0.15	=		cum
		W2		4 x 1.50 x 0.25 x 0.15	=		cum
		V		2 x 0.90 x 0.13 x 0.15	=		cum
	Chhaile	FGL		1 x 2.10 x 0.25 x 0.15	=		cum
	Chhajja	D D1		4 x 1.50 x 0.25 x 0.15 12 x 1.35 x 0.25 x 0.15	=		cum
		D2		8 x 1.20 x 0.13 x 0.15	_	0.01	
		D3		14 x 1.05 x 0.13 x 0.15	=		cum
		W		8 x 1.50 x 0.25 x 0.15	=		cum
		W1		8 x 1.50 x 0.25 x 0.15	=	0.45	cum
		W2		14 x 1.50 x 0.25 x 0.15	=		cum
		W3		4 x 1.50 x 0.25 x 0.15	=	0.23	
		V		8 x 0.90 x 0.25 x 0.15	=		cum
		FGL		2 x 2.10 x 0.25 x 0.150	=	0.16	cum

SI. No.		Description	D	Details		Quantit	y
		D		1 x 1.50 x 0.25 x 0.150	=	0.06	cum
	stair	FGL		1 x 2.10 x 0.25 x 0.15	=	0.08	cum
		FFB-1		2 x 1.75 x 0.25 x 0.25	=	0.22	cum
		FFB-2		1 x 23.68 x 0.25 x 0.50	=		cum
		FFB-3		2 x 3.30 x 0.25 x 0.35	=		cum
		FFB-4		1 x 5.98 x 0.25 x 0.25	_		cum
		FFB-5		1 x 9.89 x 0.25 x 0.50			cum
	stair	FFB-7		1 x 3.60 x 0.25 x 0.60			cum
	Stall						
		FFB-8		2 x 3.30 x 0.25 x 0.35	=	0.58	
		FFB-9		2 x 6.99 x 0.25 x 0.50	=		cum
		FFB-10		2 x 3.60 x 0.25 x 0.50	=		cum
		FFB-11		2 x 3.70 x 0.25 x 0.35	=		cum
		FFB-12		2 x 1.75 x 0.25 x 0.25	=	0.22	cum
		FFB-13		2 x 8.76 x 0.25 x 0.50	=	2.19	cum
	stair	FFB-14A		4 x 0.51 x 0.25 x 0.25	=	0.13	cum
		FFB-15		2 x 8.76 x 0.25 x 0.60	=	2.63	cum
		FFB-16		2 x 2.35 x 0.25 x 0.25	=	0.29	cum
		FFB-17		2 x 9.26 x 0.25 x 0.60	=	2.78	cum
		FFB-18		2 x 3.60 x 0.25 x 0.35	=		cum
		FFB-19		2 x 9.26 x 0.25 x 0.60	_		cum
				2 X 3.20 X 3.20 X 0.00		2.10	Juili
		FFB-20		1 x 2.50 x 0.25 x 0.30	=	0.19	cum
	stair	SFB-1		2 x 1.75 x 0.25 x 0.25	=	0.22	cum
		SFB-2		1 x 23.68 x 0.25 x 0.50	=		cum
		SFB-3		2 x 3.30 x 0.25 x 0.35	=		cum
		SFB-4		1 x 5.98 x 0.25 x 0.25	=	0.37	
		SFB-5		1 x 9.89 x 0.25 x 0.50			cum
		SFB-6					
				1 x 3.60 x 0.25 x 0.60	=		cum
		SFB-7		1 x 3.60 x 0.25 x 0.60	=		cum
	stair	SFB-9		2 x 6.99 x 0.25 x 0.50	=		cum
		SFB-10		2 x 3.60 x 0.25 x 0.50	=	0.90	
		SFB-11		2 x 3.70 x 0.25 x 0.35	=		cum
		SFB-12		2 x 1.75 x 0.25 x 0.25	=		cum
		SFB-13		2 x 8.76 x 0.25 x 0.50	=	2.19	cum
		SFB-14		4 x 0.51 x 0.25 x 0.25	=	0.13	cum
		SFB-14A					
				4 x 0.51 x 0.25 x 0.25	=		cum
	stair	SFB-15		2 x 8.76 x 0.25 x 0.60	=	2.63	cum
		SFB-16		2 x 2.35 x 0.25 x 0.25	=		cum
		SFB-17		2 x 9.26 x 0.25 x 0.60	=	2.78	cum
		SFB-18		2 x 3.60 x 0.25 x 0.35	=	0.63	cum
		SFB-19		2 x 9.26 x 0.25 x 0.60	=	2.78	cum
		SFB-20		1 x 2.50 x 0.25 x 0.30	=		cum
		RB-1		4 x 1.75 x 0.25 x 0.25	=		cum
	stair	RB-3		1 x 5.98 x 0.25 x 0.25	=		cum
		RB-4		1 x 16.48 x 0.25 x 0.45	=		cum
		RB-5		2 x 3.60 x 0.25 x 0.45	=		cum
		RB-6		2 x 6.99 x 0.25 x 0.45			cum
		RB-7					
				2 x 3.60 x 0.25 x 0.45	=		cum
		RB-8		2 x 3.70 x 0.25 x 0.25	=	0.46	cum
		RB-9		2 x 8.76 x 0.25 x 0.45	_	1 07	cum
		RB-10		4 x 0.51 x 0.25 x 0.25	_		cum
	etoir						
	stair	RB-12		2 x 8.76 x 0.25 x 0.45	=		cum
		RB-13		2 x 9.26 x 0.25 x 0.45	=		cum
		RB-14		2 x 3.60 x 0.25 x 0.25	=		cum
		RB-15		2 x 9.26 x 0.25 x 0.45	=		cum
		RB-16		1 x 2.50 x 0.25 x 0.30	=	0.19	cum
		MRB-1	_	2 x 2.50 x 0.25 x 0.30	=	0.38	cum
		MRB-2		2 x 6.14 x 0.25 x 0.30	=	0.92	cum

l. No.		Description	D	Details		Quantit	у
		SLB-1		3 x 2.50 x 0.25 x 0.30	_	0.56	cum
		W		10 x 1.50 x 0.45 x 0.09	_		cum
		W1		11 x 1.50 x 0.45 x 0.09	=	0.65	
		W2		18 x 1.50 x 0.45 x 0.09	=		cum
		W3		4 x 1.50 x 0.45 x 0.09	=	0.24	
		V					
				10 x 0.90 x 0.30 x 0.09	=		cum
		RB-14		1 x 216.64 x 0.15	=	32.50	
		RB-15		1 x 216.64 x 0.15	=	32.50	
		RB-16 MRB-1		1 x 216.64 x 0.15	=	32.50	
		MRB-2		1 x 3.35 x 6.56 x 0.13 6 x 3.73 x 1.33 x 0.17	=		cum
				0 X 3.73 X 1.33 X 0.17	_	4.89	Cum
		SLB-1		3 x 2.50 x 1.27 x 0.17	=	1.57	cum
		Waste slab		60 x 1.33 x 0.30 x 0.15	=	3.58	cum
		Total			-	205.81	cum
						200.01	Julii
11	Centering and	shuttering including stru	tting, propping etc.	and removal of form for			
	Foundation	F-1		1 x 6.30 x 2.00 x 0.40	=	5.04	sqm
				1 x 1.50 x 2.00 x 0.30	=	0.90	
		F-2		1 x 7.25 x 2.00 x 0.50	=	7.25	
				1 x 1.50 x 2.00 x 0.20	=		sqm
		F-3		1 x 6.55 x 2.00 x 0.40	=	5.24	
		1-5					
		F 4		1 x 1.50 x 2.00 x 0.30	=	0.90	
		F-4		1 x 12.20 x 2.00 x 0.40	=	9.76	_
				1 x 9.90 x 2.00 x 0.60	=	11.88	
		F-5		2 x 6.50 x 2.00 x 0.40	=	10.40	sqm
				2 x 1.50 x 2.00 x 0.30	=	1.80	sqm
				2 x 7.40 x 2.00 x 0.50	=	14.80	sqm
				2 x 1.50 x 2.00 x 0.20	=	1.20	sam
	Foundation	F-1		1 x 7.70 x 2.00 x 0.50	=	7.70	
	Touridation	1-1					
		F 0		1 x 1.50 x 2.00 x 0.20	=		sqm
		F-2		1 x 11.30 x 2.00 x 0.40	=	9.04	
				1 x 8.70 x 2.00 x 0.60	=	10.44	
		F-3		1 x 12.80 x 2.00 x 0.30	=	7.68	sqm
				1 x 10.10 x 2.00 x 0.70	=	14.14	sqm
		F-4		1 x 8.40 x 2.00 x 0.50	=	8.40	sqm
				1 x 1.50 x 2.00 x 0.20	=	0.60	-
		F-5		1 x 14.30 x 2.00 x 0.40	=	11.44	
				1 x 10.00 x 2.00 x 0.60	=	12.00	
				1 x 6.80 x 2.00 x 0.40	=		sqm
		F-3		1 x 1.50 x 2.00 x 0.30	=	0.90	
		r-3		1 x 6.60 x 2.00 x 0.40	=		sqm
				1 x 1.50 x 2.00 x 0.30	=		sqm
		F-4		1 x 6.50 x 2.00 x 0.40	=		sqm
				1 x 1.50 x 2.00 x 0.30	=	0.90	sqm
		F-5		1 x 7.10 x 2.00 x 0.50	=	7.10	sqm
		Total				177.53	sqm

Tie beam	TB-1 TB-2	2 x 2 x 1.75 x 0.30	_	2.10	oars
	TB-2				sqm
		1 x 2 x 23.68 x 0.30	=	14.21	sqm
	TB-3	1 x 2 x 3.60 x 0.30	=		sqm
	TB-4	1 x 2 x 16.48 x 0.30	=	9.89	
	TB-5	1 x 2 x 3.60 x 0.30	=		sqm
	TB-6	2 x 2 x 8.76 x 0.30	_	10.51	
	TB-7				
	TB-8	3 x 2 x 0.51 x 0.30	=		sqm
		1 x 2 x 4.87 x 0.30	=		sqm
	TB-9	1 x 2 x 4.37 x 0.30	=		sqm
Plinth beam	PB-1	1 x 2 x 1.75 x 0.25	=		sqm
	PB-2	1 x 2 x 23.68 x 0.45	=	21.31	sqm
	PB-3	1 x 2 x 3.30 x 0.25	=	1.65	sqm
	PB-4	1 x 2 x 13.19 x 0.45	=	11.87	sqm
	PB-5	1 x 2 x 3.60 x 0.45	=	3.24	sqm
	PB-6	1 x 2 x 3.30 x 0.25	=	1.65	sqm
	PB-6A	1 x 2 x 2.50 x 0.35	=		sqm
	PB-7	1 x 2 x 3.60 x 0.45	_		sqm
	PB-8	1 x 2 x 6.99 x 0.45	_		sqm
	PB-8A		_		
	PB-9	1 x 2 x 6.99 x 0.45 1 x 2 x 3.60 x 0.45	-		sqm sqm
	PB-10	1 x 2 x 1.75 x 0.25	=		sqm
	PB-12	1 x 2 x 3.60 x 0.45	=		sqm
	PB-13	2 x 2 x 8.76 x 0.45	=	15.76	sqm
	PB-14	2 x 2 x 0.51 x 0.25	=		sqm
	PB-14A	2 x 2 x 0.51 x 0.25	=	0.51	sqm
	PB-15 PB-16	1 x 2 x 8.76 x 0.55 1 x 2 x 2.35 x 0.25	=		sqm sqm
Lintel	PB-17	1 x 2 x 7.99 x 0.55		8.79	
Lintoi	PB-18	1 x 2 x 3.60 x 0.45	=		sqm
	PB-19	2 x 2 x 9.26 x 0.55	=	20.37	
	PB-20	1 x 2 x 7.99 x 0.60	=	9.59	sqm
	PB-21	1 x 2 x 8.76 x 0.45	=		sqm
Roof beam	D	1.35 + 0.38	=		sqm
Rooi beam	D1 D2	1.62 + 0.34 0.72 + 0.15	=	1.96	sqm sqm
	D3	0.63 + 0.13	_		sqm
	W	0.90 + 0.38	=		sqm
	W1	1.35 + 0.38	=		sqm
	W2	1.80 + 0.38	=		sqm
	V	0.54 + 0.11	=		sqm
	FGL	0.63 + 0.53 1.80 + 0.38	=		sqm
	D D1	4.86 + 0.34	=		sqm sqm
Roof beam	D2	2.88 + 0.15	_		sqm
	D3	4.41 + 0.13	=		sqm
	W	3.60 + 0.38	=	3.98	sqm
	W1	3.60 + 0.38	=		sqm
	W2	6.30 + 0.38	=		sqm
	W3 V	1.80 + 0.38 2.16 + 0.23	=		sqm sqm
	FGL	2.16 + 0.23 1.26 + 0.53	=		sqm
	D	0.45 + 0.38	_		sqm
	FGL	0.63 + 0.53	=		sqm
	FFB-1	2 x 1.75 x 2.00 x 0.25	=	1.75	sqm
Roof beam	FFB-2	1 x 23.68 x 2.00 x 0.50	=	23.68	
	FFB-3	2 x 3.30 x 2.00 x 0.35	=		sqm
	FFB-4 FFB-5	1 x 5.98 x 2.00 x 0.25 1 x 9.89 x 2.00 x 0.50	=		sqm sqm

SI. No.	Description	D	Details		Quantity	у
	FFB-6		1 x 3.60 x 2.00 x 0.60	=	4.32	sqm
	FFB-7		1 x 3.60 x 2.00 x 0.60	=	4.32	
	FFB-8		2 x 3.30 x 2.00 x 0.35	=	4.61	
	FFB-9		2 x 6.99 x 2.00 x 0.50	=	13.98	sam
	FFB-10		2 x 3.60 x 2.00 x 0.50	=	7.20	
	FFB-11		2 x 3.70 x 2.00 x 0.35	=	5.17	
	FFB-12		2 x 1.75 x 2.00 x 0.25	=	1.75	eam
	Roof beam FFB-13		2 x 8.76 x 2.00 x 0.50	=	17.51	eam
	FFB-14		4 x 0.51 x 2.00 x 0.25	_	1.01	oam
	FFB-14A		4 x 0.51 x 2.00 x 0.25	=	1.01	sqm
	FFB-15		2 x 8.76 x 2.00 x 0.60	=	21.01	sqm
	FFB-16		2 x 2.35 x 2.00 x 0.25	=	2.35	sqm
	FFB-17		2 x 9.26 x 2.00 x 0.60	=	22.22	
	FFB-18		2 x 3.60 x 2.00 x 0.35	=	5.04	
	FFB-19		2 x 9.26 x 2.00 x 0.60	=	22.22	sqm
	FFB-20		1 x 2.50 x 2.00 x 0.30	=	1.50	cam
					1.50	
	SFB-1		2 x 1.75 x 2.00 x 0.25	=		sqm
	SFB-2		1 x 23.68 x 2.00 x 0.50	=	23.68	sqm
	SFB-3		2 x 3.30 x 2.00 x 0.35	=	4.61	
	SFB-4		1 x 5.98 x 2.00 x 0.25	=	2.99	
	SFB-5		1 x 9.89 x 2.00 x 0.50	=	9.89	
	SFB-6		1 x 3.60 x 2.00 x 0.60	=	4.32	
	SFB-7		1 x 3.60 x 2.00 x 0.60	=	4.32	sqm
	SFB-8		2 x 3.30 x 2.00 x 0.35	=	4.61	sqm
	SFB-9		2 x 6.99 x 2.00 x 0.50	=	13.98	sqm
	SFB-10		2 x 3.60 x 2.00 x 0.50	=	7.20	
	SFB-11		2 x 3.70 x 2.00 x 0.35	=	5.17	
	SFB-12		2 x 1.75 x 2.00 x 0.25	=	1.75	
	SFB-13		2 x 8.76 x 2.00 x 0.50	=	17.51	
	SFB-14		4 x 0.51 x 2.00 x 0.25	_		
					1.01	
	SFB-14A		4 x 0.51 x 2.00 x 0.25	=	1.01	sqm
	SFB-15		2 x 8.76 x 2.00 x 0.60	=	21.01	sqm
	SFB-16		2 x 2.35 x 2.00 x 0.25	=	2.35	
	SFB-17		2 x 9.26 x 2.00 x 0.60	=	22.22	
	SFB-18		2 x 3.60 x 2.00 x 0.35	=	5.04	
	SFB-19		2 x 9.26 x 2.00 x 0.60	=	22.22	sqm
	SFB-20		1 x 2.50 x 2.00 x 0.30	=	1.50	sqm
	RB-1		4 x 1.75 x 2.00 x 0.25	=	3.50	sqm
	RB-2		2 x 10.59 x 2.00 x 0.45	=	19.06	sqm
	RB-3		1 x 5.98 x 2.00 x 0.25	=	2.99	
	RB-4		1 x 16.48 x 2.00 x 0.45	=	14.83	
	RB-5		2 x 3.60 x 2.00 x 0.45	=	6.48	
	RB-6		2 x 6.99 x 2.00 x 0.45	=	12.58	
	RB-7		2 x 3.60 x 2.00 x 0.45	=	6.48	
	RB-7 RB-8		2 x 3.70 x 2.00 x 0.45	_	3.70	
			2 x 3.70 x 2.00 x 0.25 2 x 8.76 x 2.00 x 0.45			
	RB-9 RB-10		1 1 1 1 1	=	15.76	
	- DR 10		1 0 0 0 0 0		1.01	
			4 x 0.51 x 2.00 x 0.25	=		sqm
	RB-11		4 x 0.51 x 2.00 x 0.25	=	1.01	sqm
	RB-11 RB-12		4 x 0.51 x 2.00 x 0.25 2 x 8.76 x 2.00 x 0.45	=	1.01 15.76	sqm sqm
	RB-11 RB-12 RB-13		4 x 0.51 x 2.00 x 0.25 2 x 8.76 x 2.00 x 0.45 2 x 9.26 x 2.00 x 0.45	=	1.01 15.76 16.67	sqm sqm sqm
	RB-11 RB-12 RB-13 RB-14		4 x 0.51 x 2.00 x 0.25 2 x 8.76 x 2.00 x 0.45	=	1.01 15.76 16.67 5.25	sqm sqm sqm
	RB-11 RB-12 RB-13		4 x 0.51 x 2.00 x 0.25 2 x 8.76 x 2.00 x 0.45 2 x 9.26 x 2.00 x 0.45	= = =	1.01 15.76 16.67	sqm sqm sqm
13	RB-11 RB-12 RB-13 RB-14		4 x 0.51 x 2.00 x 0.25 2 x 8.76 x 2.00 x 0.45 2 x 9.26 x 2.00 x 0.45 3 x 3.50 x 2.00 x 0.25	= = =	1.01 15.76 16.67 5.25	sqm sqm sqm
13	RB-11 RB-12 RB-13 RB-14 Total Centering and shuttering including st		4 x 0.51 x 2.00 x 0.25 2 x 8.76 x 2.00 x 0.45 2 x 9.26 x 2.00 x 0.45 3 x 3.50 x 2.00 x 0.25 etc. and removal of form for	= = =	1.01 15.76 16.67 5.25 722.09	sqm sqm sqm sqm
13	RB-11 RB-12 RB-13 RB-14 Total Centering and shuttering including st columns, pillars, piers, abutments, posts		4 x 0.51 x 2.00 x 0.25 2 x 8.76 x 2.00 x 0.45 2 x 9.26 x 2.00 x 0.45 3 x 3.50 x 2.00 x 0.25	= = = =	1.01 15.76 16.67 5.25 722.09	sqm sqm sqm sqm
13	RB-11 RB-12 RB-13 RB-14 Total Centering and shuttering including st columns, pillars, piers, abutments, posts Column C1		4 x 0.51 x 2.00 x 0.25 2 x 8.76 x 2.00 x 0.45 2 x 9.26 x 2.00 x 0.45 3 x 3.50 x 2.00 x 0.25 etc. and removal of form for 13 x 0.90 x 2.00 x 2.05	= = = = = = = = = = = = = = = = = = = =	1.01 15.76 16.67 5.25 722.09	sqm sqm sqm sqm
13	RB-11 RB-12 RB-13 RB-14 Total Centering and shuttering including st columns, pillars, piers, abutments, posts Column C1 C2		4 x 0.51 x 2.00 x 0.25 2 x 8.76 x 2.00 x 0.45 2 x 9.26 x 2.00 x 0.45 3 x 3.50 x 2.00 x 0.25 etc. and removal of form for 13 x 0.90 x 2.00 x 2.05 5 x 0.90 x 2.00 x 2.05	= = = = = =	1.01 15.76 16.67 5.25 722.09 47.97 18.45	sqm sqm sqm sqm sqm
13	RB-11 RB-12 RB-13 RB-14 Total Centering and shuttering including st columns, pillars, piers, abutments, posts Column C1 C2 C2A		4 x 0.51 x 2.00 x 0.25 2 x 8.76 x 2.00 x 0.45 2 x 9.26 x 2.00 x 0.45 3 x 3.50 x 2.00 x 0.25 etc. and removal of form for 13 x 0.90 x 2.00 x 2.05 5 x 0.90 x 2.00 x 2.05 4 x 0.90 x 2.00 x 2.05	= = = = = =	1.01 15.76 16.67 5.25 722.09 47.97 18.45	sqm sqm sqm sqm sqm

SI. No.		Description	D	Details		Quantity	у
	Column	C1		4 x 0.90 x 2.00 x 12.30	=	88.56	sqm
		C2		2 x 0.90 x 2.00 x 9.90	=	35.64	sqm
		Total				533.52	sqm
14		shuttering including s s, roofs, landings, bald		etc. and removal of form for latform.			
	Chhajja (all)	D		10 x 2 x 1.80 x 0.45	=	16.20	sqm
				10 x 2.70 x 0.09	=	2.36	sqm
		W		11 x 2 x 1.80 x 0.45	=	17.82	sqm
				11 x 2.70 x 0.09	=	2.60	sqm
		W1		18 x 2 x 1.80 x 0.45	=	29.16	sqm
				18 x 2.70 x 0.09	=	4.25	sqm
		W2		4 x 2 x 1.80 x 0.45	=	6.48	sqm
				4 x 2.70 x 0.09	=	0.95	sqm
		V		10 x 2 x 0.90 x 0.45	=	8.10	sqm
				23 x 1.80 x 0.09	=	3.62	sqm
	Slab +3300 Lvl	area		3 x 197.54	=	592.62	sqm
	mumty	area		1 x 3.35 x 6.56	=	21.98	sqm
	stair case	SLB		2 x 2.50 x 0.30	=	1.50	-
		MRB- 1		4 x 5.60 x 0.25	=	5.60	-
		MRB -2		4 x 2.50 x 0.25	=	2.50	-
		Waste slab		6 x 3.73 x 1.33	=	29.61	-
		Landing		3 x 2.50 x 1.27	=	9.53	•
		Total				754.84	
16	Brick work with bricks of class designation 100A in foundations and plinth in cement mortar 1:6 (1cement :6 coarse sand)						
	Below Plinth			2 x 1.75 x 0.25 x 0.75	=	0.66	cum
				1 x 23.68 x 0.25 x 0.75	=	4.44	
				1 x 3.60 x 0.25 x 0.75	_	0.68	
				1 x 16.48 x 0.25 x 0.75	_	3.09	
				1 x 3.60 x 0.25 x 0.75	_	0.68	
				2 x 8.76 x 0.25 x 0.75	_	3.28	
				3 x 0.51 x 0.25 x 0.75	_	0.28	
				1 x 4.87 x 0.25 x 0.75	_	0.26	
				1 x 4.37 x 0.25 x 0.75	_	0.91	
				1 x 2.80 x 0.25 x 0.30	=	0.02	
				2 x 3.35 x 0.25 x 0.35	_	0.59	
				1 x 1.27 x 0.25 x 0.15	=	0.05	
				2 x 3.05 x 0.25 x 0.35	_	0.03	
				1 x 1.27 x 0.25 x 0.15		0.05	
				2 x 3.19 x 0.25 x 0.35	_	0.56	
				1 x 2.18 x 0.30 x 0.15	_	0.56	
		Total		1 X Z. 10 X U.3U X U. 13	_		cum
		ı Ulai				17.0	cuifi
17		ment: 6 coarse sand		ndations and plinth in : Cement k in superstructure above plinth			
	+0 to +5700 lvl	A1'-A5		2 x 8.76 x 0.25 x 2.95	=	12.91	cum
	2 0.00 111		1 1	_ ^ 0.1 0 ^ 0.20 ^ 2.00		12.01	

SI. No.	Description	D	Details		Quantit	у
	B3-B5		2 x 5.64 x 0.25 x 2.95	=	8.32	cum
	E1-E4		1 x 5.66 x 0.25 x 2.95	=	4.17	cum
	F1-F5		1 x 9.89 x 0.25 x 2.95	=	7.29	cum
	1'A-1'B		2 x 3.60 x 0.25 x 2.95	=	5.31	cum
	2B-2E		2 x 6.99 x 0.25 x 2.95	=	10.31	cum
	4'B-4'D		2 x 3.30 x 0.25 x 2.95	=		cum
	5A-5B		2 x 3.60 x 0.25 x 2.95	=		cum
	5D-5F		2 x 6.20 x 0.25 x 2.95			cum
	A1'-A5		1 x 8.76 x 0.25 x 2.95	=		cum
	B1'-B2		1 x 0.77 x 0.25 x 2.95	_		cum
	D'4"-D'5		1 x 1.72 x 0.25 x 2.95			cum
				=		
	E1-E4		1 x 5.66 x 0.25 x 2.95	=		cum
	F1-F4		1 x 5.66 x 0.25 x 2.95	=		cum
	J1'-J2		1 x 0.77 x 0.25 x 2.95	=		cum
	J3'-J5		1 x 4.39 x 0.25 x 2.95	=		cum
	K1'-K5		1 x 8.76 x 0.25 x 2.95	=		cum
	1E-1F		1 x 2.50 x 0.25 x 2.95	=		cum
	1'A-1'B		1 x 3.60 x 0.25 x 2.95	=		cum
	1'J-1'K		2 x 3.60 x 1.25 x 2.95	=	26.55	
	2B-2E		1 x 6.99 x 0.25 x 2.95	=		cum
	2F-2J		1 x 6.99 x 0.25 x 2.95	=		cum
	4'B-4'D		1 x 3.30 x 0.25 x 2.95	=	2.43	cum
	4G-4J		1 x 3.30 x 0.25 x 2.95	=	2.43	cum
	5A-5B		1 x 3.60 x 0.25 x 2.95	=	2.66	cum
	5D-5D'		1 x 2.23 x 0.25 x 2.95	=	1.64	cum
	5F'-5G		1 x 2.23 x 0.25 x 2.95	=	1.64	cum
	5J-5K		1 x 3.60 x 0.25 x 2.95	=	2.66	cum
	A1'-A5		1 x 8.76 x 0.25 x 2.95	=	6.46	cum
	B1'-B2		1 x 0.77 x 0.25 x 2.95	=	0.56	cum
	D'4"-D'5		1 x 1.72 x 0.25 x 2.95	=	1.27	cum
	E1-E4		1 x 5.66 x 0.25 x 2.95	=	4.17	cum
	F1-F4		1 x 5.66 x 0.25 x 2.95	=	4.17	cum
	J1'-J2		1 x 0.77 x 0.25 x 2.95	=		cum
	J3'-J5		1 x 4.39 x 0.25 x 2.95	=		cum
	K1'-K5		1 x 8.76 x 0.25 x 2.95	=		cum
	1E-1F		1 x 2.50 x 0.25 x 2.95	=		cum
	1'A-1'B		1 x 3.60 x 0.25 x 2.95	=		cum
	1'J-1'K		2 x 3.60 x 1.25 x 2.95	=	26.55	
	2B-2E		1 x 6.99 x 0.25 x 2.95			cum
	2F-2J		1 x 6.99 x 0.25 x 2.95 1 x 6.99 x 0.25 x 2.95			
				=		cum
	4'B-4'D		1 x 3.30 x 0.25 x 2.95	=		cum
	4G-4J		1 x 3.30 x 0.25 x 2.95	=		cum
	5A-5B 5D-5D'		1 x 3.60 x 0.25 x 2.95 1 x 2.23 x 0.25 x 2.95	=		cum
	5F'-5G		1 x 2.23 x 0.25 x 2.95	=		cum
	5J-5K		1 x 3.60 x 0.25 x 2.95	=		cum
	E1-E4		1 x 5.66 x 0.25 x 2.15	=		cum
	F1-F4		1 x 5.66 x 0.25 x 2.15	=		cum
	1E-1F		1 x 2.50 x 0.25 x 2.15	=		cum
	4E-4F		1 x 2.50 x 0.25 x 2.15	=	1.34	cum
	1'A-1'B		1 x 3.60 x 0.25 x 0.90	=	0.81	cum

SI. No.	Descri	ption	D	Details		Quantity	У
	B1'-B	2		1 x 0.77 x 0.25 x 0.90	=	0.17	cum
	2B-2E	=		1 x 6.99 x 0.25 x 0.90	=	1.57	cum
	2F-2J			1 x 6.99 x 0.25 x 0.90	=	1.57	cum
	Deductions J2-J1	1		1 x 0.77 x 0.25 x 0.90	=	0.17	cum
	1'J-1'i	K		1 x 3.60 x 0.25 x 0.90	=	0.81	cum
	K1'-K	5		1 x 8.76 x 0.25 x 0.90	=	1.97	cum
	5K-5A	4		1 x 23.68 x 0.25 x 0.90	=	5.33	cum
	A5-A1	1'		1 x 8.76 x 0.25 x 0.90	=	1.97	cum
	D		d	3 x 1.20 x 0.25 x 2.10	=	-1.89	cum
	D1		d	4 x 1.05 x 0.25 x 2.10	=	-2.21	cum
	W		d	2 x 1.20 x 0.25 x 1.80	=	-1.08	cum
	W1		d	3 x 1.20 x 0.25 x 1.50	=	-1.35	cum
	W2		d	4 x 1.20 x 0.25 x 1.20	=	-1.44	cum
	V		d	2 x 0.60 x 0.25 x 0.60	=	-0.18	cum
	FGL		d	1 x 1.80 x 0.25 x 2.10	=	-0.95	cum
	D		d	4 x 1.20 x 0.25 x 2.10	=	-2.52	cum
	D1		d	12 x 1.05 x 0.25 x 2.10	=	-6.62	cum
	W		d	8 x 1.20 x 0.25 x 1.80	=	-4.32	
	W1		d	8 x 1.20 x 0.25 x 1.50	_	-3.60	
	W2		d	14 x 1.20 x 0.25 x 1.20	_	-5.04	
	W3		d	4 x 1.20 x 0.25 x 0.80	=	-0.96	
	V		d	8 x 0.60 x 0.25 x 0.60	=	-0.72	
	FGL		d	2 x 1.80 x 0.25 x 2.10	_	-1.89	
	D		d	1 x 1.20 x 0.25 x 2.10	_	-0.63	
			d				
18	FGL Total		d	1 x 1.80 x 0.25 x 2.10	=	-0.95 218.99	cum
18	FGL Total	h bricks of class desig 1 cement: 4 coarse s	d gnationsend)	1 x 1.80 x 0.25 x 2.10 n 100A in foundations and plinth in :		-0.95	cum
18	FGL Total Half brick masonry with Cement mortar 1:4 (1)	h bricks of class desig 1 cement: 4 coarse s linth level upto floor V le	d gnationsend)	1 x 1.80 x 0.25 x 2.10 n 100A in foundations and plinth in : Extra for half Brick masonry in		-0.95 218.99	cum cum
18	Half brick masonry with Cement mortar 1:4 (1 superstructure above pr	h bricks of class desig 1 cement: 4 coarse s linth level upto floor V le	d gnationsend)	1 x 1.80 x 0.25 x 2.10 n 100A in foundations and plinth in : Extra for half Brick masonry in 2 x 3.30 x 3.15	=	-0.95 218.99 20.76	cum cum
18	FGL Total Half brick masonry with Cement mortar 1:4 (1 superstructure above place) B2-B3 B'2-B'	h bricks of class design cement: 4 coarse solinth level upto floor V less'	d gnationsend)	1 x 1.80 x 0.25 x 2.10 n 100A in foundations and plinth in : Extra for half Brick masonry in 2 x 3.30 x 3.15 2 x 4.10 x 3.15	= = =	-0.95 218.99 20.76 25.80	cum cum sqm
18	Half brick masonry with Cement mortar 1:4 (1 superstructure above plus B2-B3 B'2-B' D2-D3	h bricks of class design cement: 4 coarse solinth level upto floor V l	d gnationsend)	1 x 1.80 x 0.25 x 2.10 n 100A in foundations and plinth in : Extra for half Brick masonry in 2 x 3.30 x 3.15 2 x 4.10 x 3.15 2 x 1.75 x 3.15	= = = =	-0.95 218.99 20.76 25.80 11.03	cum cum sqm sqm
18	Half brick masonry with Cement mortar 1:4 (1 superstructure above plus B2-B3 B'2-B' D2-D3 D4-D5	h bricks of class design to cement: 4 coarse is linth level upto floor V length in the	d gnationsend)	1 x 1.80 x 0.25 x 2.10 n 100A in foundations and plinth in : Extra for half Brick masonry in 2 x 3.30 x 3.15 2 x 4.10 x 3.15 2 x 1.75 x 3.15 2 x 1.75 x 3.15	= = = = =	-0.95 218.99 20.76 25.80 11.03 11.03	sqm sqm sqm
18	FGL Total Half brick masonry with Cement mortar 1:4 (1/2 superstructure above plus B2-B3) B'2-B' D2-D3 D4-D4 D'4-D	h bricks of class design to cement: 4 coarse is linth level upto floor V length of the coarse is linth level upto floor V length of the coarse is linth level upto floor V length of the coarse is linth level upto floor V length of the coarse is linth of	d gnationsend)	1 x 1.80 x 0.25 x 2.10 n 100A in foundations and plinth in : Extra for half Brick masonry in 2 x 3.30 x 3.15 2 x 4.10 x 3.15 2 x 1.75 x 3.15 2 x 0.51 x 3.15	= = = = =	-0.95 218.99 20.76 25.80 11.03 11.03 3.18	sqm sqm sqm sqm
18	Half brick masonry with Cement mortar 1:4 (1 superstructure above plus B2-B3 B'2-B' D2-D3 D4-D5 D'4-D 3B-3E	h bricks of class design cement: 4 coarse solinth level upto floor V l	d gnationsend)	1 x 1.80 x 0.25 x 2.10 n 100A in foundations and plinth in : Extra for half Brick masonry in 2 x 3.30 x 3.15 2 x 4.10 x 3.15 2 x 1.75 x 3.15 2 x 1.75 x 3.15 2 x 0.51 x 3.15 2 x 0.51 x 3.15	= = = = = =	-0.95 218.99 20.76 25.80 11.03 11.03 3.18 3.18	sqm sqm sqm sqm sqm
18	Half brick masonry with Cement mortar 1:4 (1 superstructure above plus B2-B3 B'2-B' D2-D3 D4-D9 D'4-D 3B-3E 3'A-3'	h bricks of class design to cement: 4 coarse is linth level upto floor V let in the level upto f	d gnationsend)	1 x 1.80 x 0.25 x 2.10 n 100A in foundations and plinth in : Extra for half Brick masonry in 2 x 3.30 x 3.15 2 x 4.10 x 3.15 2 x 1.75 x 3.15 2 x 1.75 x 3.15 2 x 0.51 x 3.15 2 x 0.51 x 3.15	= = = = = = = = = = = = = = = = = = = =	-0.95 218.99 20.76 25.80 11.03 11.03 3.18 3.18	sqm sqm sqm sqm sqm sqm
18	Half brick masonry with Cement mortar 1:4 (1 superstructure above plus B2-B3 B'2-B' D2-D3 D4-D9 D'4-D 3B-3E 3'A-3' 4D-4E	h bricks of class design to cement: 4 coarse is linth level upto floor V let in the level upto f	d gnationsend)	1 x 1.80 x 0.25 x 2.10 n 100A in foundations and plinth in : Extra for half Brick masonry in 2 x 3.30 x 3.15 2 x 4.10 x 3.15 2 x 1.75 x 3.15 2 x 1.75 x 3.15 2 x 0.51 x 3.15 2 x 0.51 x 3.15 2 x 0.51 x 3.15	= = = = = = = = = = = = = = = = = = = =	-0.95 218.99 20.76 25.80 11.03 11.03 3.18 3.18 3.18	sqm sqm sqm sqm sqm sqm
18	Half brick masonry with Cement mortar 1:4 (1 superstructure above plus B2-B3 B'2-B' D2-D3 D4-D9 D'4-D 3B-3E 3'A-3'	h bricks of class design of cement: 4 coarse is linth level upto floor V less of class design of the coarse is linth level upto floor V less of the coarse o	d gnationsend)	1 x 1.80 x 0.25 x 2.10 n 100A in foundations and plinth in : Extra for half Brick masonry in 2 x 3.30 x 3.15 2 x 4.10 x 3.15 2 x 1.75 x 3.15 2 x 1.75 x 3.15 2 x 0.51 x 3.15	= = = = = = = = = = = = = = = = = = = =	-0.95 218.99 20.76 25.80 11.03 3.18 3.18 3.18 3.18 3.18	sqm sqm sqm sqm sqm sqm sqm
18	Half brick masonry with Cement mortar 1:4 (1 superstructure above plus B2-B3 B'2-B' D2-D3 D4-D4 D'4-D 3B-3E 3'A-3' 4D-4E 4D'-4I B2-B3	h bricks of class design to cement: 4 coarse is linth level upto floor V let is a second to be s	d gnationsend)	1 x 1.80 x 0.25 x 2.10 n 100A in foundations and plinth in : Extra for half Brick masonry in 2 x 3.30 x 3.15 2 x 4.10 x 3.15 2 x 1.75 x 3.15 2 x 1.75 x 3.15 2 x 0.51 x 3.15 2 x 2.10 x 3.15	= = = = = = = = = = = = = = = = = = = =	-0.95 218.99 20.76 25.80 11.03 11.03 3.18 3.18 3.18 13.23	sqm
18	FGL Total Half brick masonry witt Cement mortar 1:4 (1 superstructure above pl B2-B3 B'2-B' D2-D3 D4-D9 D'4-D 3B-3E 3'A-3' 4D-4E 4D'-4E B2-B3 B'2-B'	h bricks of class design of cement: 4 coarse is linth level upto floor V let in the level upto f	d gnationsend)	1 x 1.80 x 0.25 x 2.10 n 100A in foundations and plinth in: Extra for half Brick masonry in 2 x 3.30 x 3.15 2 x 4.10 x 3.15 2 x 1.75 x 3.15 2 x 1.75 x 3.15 2 x 0.51 x 3.15 2 x 2.10 x 3.15 2 x 2.35 x 3.15 2 x 2.35 x 3.15		-0.95 218.99 20.76 25.80 11.03 3.18 3.18 3.18 13.23 14.81 14.81	sqm
18	Half brick masonry with Cement mortar 1:4 (1 superstructure above pingle B2-B3 B'2-B'3 D2-D3 B-3E B2-B3 B'2-B4 B2-B3 B'2-B4 B2-B3 B'2-B4 D2-D3	h bricks of class design to cement: 4 coarse is linth level upto floor V less in the level up	d gnationsend)	1 x 1.80 x 0.25 x 2.10 n 100A in foundations and plinth in: Extra for half Brick masonry in 2 x 3.30 x 3.15 2 x 4.10 x 3.15 2 x 1.75 x 3.15 2 x 1.75 x 3.15 2 x 0.51 x 3.15 2 x 2.10 x 3.15 2 x 2.35 x 3.15 2 x 2.35 x 3.15 2 x 2.35 x 3.15		-0.95 218.99 20.76 25.80 11.03 3.18 3.18 3.18 3.18 13.23 14.81 14.81	sqm
18	Half brick masonry with Cement mortar 1:4 (1 superstructure above plus B2-B3 B'2-B' D2-D3 B-3E 3'A-3' 4D-4E 4D'-4E B2-B3 B'2-B' D2-D3 B'2-B' D2-D3 D4-D5 D4-D5	h bricks of class design to cement: 4 coarse is slinth level upto floor V lets. 3' 33 55 b'5 C) B C' F 3' 33 35 55 55 65	d gnationsend)	1 x 1.80 x 0.25 x 2.10 In 100A in foundations and plinth in : Extra for half Brick masonry in 2 x 3.30 x 3.15 2 x 4.10 x 3.15 2 x 1.75 x 3.15 2 x 1.75 x 3.15 2 x 0.51 x 3.15 2 x 2.10 x 3.15 2 x 2.35 x 3.15 2 x 3.60 x 3.15		-0.95 218.99 20.76 25.80 11.03 11.03 3.18 3.18 3.18 13.23 14.81 14.81 14.81 22.68	sqm
18	Half brick masonry with Cement mortar 1:4 (1 superstructure above plus B2-B3 B'2-B' D2-D3 D4-D4 B2-B3 B'2-B' B2-B3 B'2-B' D2-D3 B-2-B3 B'2-B' D2-D3 D4-D4 D4-D4-D4 D4-D4-D4-D4-D4-D4-D4-D4-D4-D4-D4-D4-D4-D	h bricks of class design of cement: 4 coarse is linth level upto floor V let in the level upto f	d gnationsend)	1 x 1.80 x 0.25 x 2.10 In 100A in foundations and plinth in: Extra for half Brick masonry in 2 x 3.30 x 3.15 2 x 4.10 x 3.15 2 x 1.75 x 3.15 2 x 1.75 x 3.15 2 x 0.51 x 3.15 2 x 2.10 x 3.15 2 x 2.35 x 3.15 2 x 2.35 x 3.15 2 x 2.35 x 3.15 2 x 3.60 x 3.15 2 x 3.60 x 3.15		-0.95 218.99 20.76 25.80 11.03 11.03 3.18 3.18 3.18 13.23 14.81 14.81 14.81 22.68 22.68	sqm
18	FGL Total Half brick masonry with Cement mortar 1:4 (1 superstructure above plus B2-B3 B'2-B'3 D2-D3 D4-D9 B2-B3 B'2-B'4 B2-B3 B'2-B'4 D2-D3 B2-B3 B'2-B'4 D2-D3 B3-B3 B'2-B'4 D3-D3 B3-B3 B3-B	h bricks of class design to cement: 4 coarse is linth level upto floor V less to coarse is linth level upto flo	d gnationsend)	1 x 1.80 x 0.25 x 2.10 n 100A in foundations and plinth in: Extra for half Brick masonry in 2 x 3.30 x 3.15 2 x 4.10 x 3.15 2 x 1.75 x 3.15 2 x 1.75 x 3.15 2 x 0.51 x 3.15 2 x 2.10 x 3.15 2 x 2.35 x 3.15 2 x 2.35 x 3.15 2 x 2.35 x 3.15 2 x 3.60 x 3.15 2 x 3.60 x 3.15 2 x 3.60 x 3.15 2 x 1.75 x 3.15		-0.95 218.99 20.76 25.80 11.03 3.18 3.18 3.18 13.23 14.81 14.81 14.81 22.68 22.68 11.03	sqm
18	Half brick masonry with Cement mortar 1:4 (1 superstructure above plus B2-B3 B'2-B' D2-D3 B-3E B2-B3 B'2-B' D2-D4 B2-B3 B'2-B' D2-D5 D4-D5 D4-D5 D4-D5 D4-D5 B2-B3 B'2-B' D2-D5 D4-D5 B2-B3 B-3E B2-B3 B-3E B2-B3 B-3E B3-3E B	h bricks of class design to cement: 4 coarse is slinth level upto floor V lets. B'3 B'5 C'5 C'5 B'7	d gnationsend)	1 x 1.80 x 0.25 x 2.10 In 100A in foundations and plinth in: Extra for half Brick masonry in 2 x 3.30 x 3.15 2 x 4.10 x 3.15 2 x 1.75 x 3.15 2 x 1.75 x 3.15 2 x 0.51 x 3.15 2 x 2.10 x 3.15 2 x 2.35 x 3.15 2 x 2.35 x 3.15 2 x 2.35 x 3.15 2 x 3.60 x 3.15 2 x 3.60 x 3.15 2 x 1.75 x 3.15 2 x 1.75 x 3.15		-0.95 218.99 20.76 25.80 11.03 11.03 3.18 3.18 3.18 13.23 14.81 14.81 14.81 22.68 22.68 11.03 11.03	sqm
18	FGL Total Half brick masonry with Cement mortar 1:4 (1 superstructure above plane) B2-B3 B'2-B' D2-D3 D4-D4 D'4-D 3B-3E 3'A-3' 4D-4E D2-D3 B'2-B' D2-D3 B'2-B' D2-D3 B'2-B' D2-D3 B'2-B' D4-D4 AD'-4I B2-B3 B'2-B' D4-D4 AD'-4I B2-B3 B'2-B' D4-D4 AD'-4I	h bricks of class design of cement: 4 coarse is linth level upto floor V let in the level upto f	d gnationsend)	1 x 1.80 x 0.25 x 2.10 In 100A in foundations and plinth in : Extra for half Brick masonry in 2 x 3.30 x 3.15 2 x 4.10 x 3.15 2 x 1.75 x 3.15 2 x 1.75 x 3.15 2 x 0.51 x 3.15 2 x 2.10 x 3.15 2 x 2.35 x 3.15 2 x 2.35 x 3.15 2 x 2.35 x 3.15 2 x 3.60 x 3.15 2 x 1.75 x 3.15		-0.95 218.99 20.76 25.80 11.03 3.18 3.18 3.18 13.23 14.81 14.81 14.81 22.68 22.68 11.03 11.03 22.68	sqm
18	Half brick masonry with Cement mortar 1:4 (1 superstructure above plus B2-B3 B'2-B' D2-D3 B-3E B2-B3 B'2-B' D2-D4 B2-B3 B'2-B' D2-D5 D4-D5 D4-D5 D4-D5 D4-D5 B2-B3 B'2-B' D2-D5 D4-D5 B2-B3 B-3E B2-B3 B-3E B2-B3 B-3E B3-3E B	h bricks of class design to cement: 4 coarse is solinth level upto floor V lets. By the solinth level upto floor V let	d gnationsend)	1 x 1.80 x 0.25 x 2.10 In 100A in foundations and plinth in: Extra for half Brick masonry in 2 x 3.30 x 3.15 2 x 4.10 x 3.15 2 x 1.75 x 3.15 2 x 1.75 x 3.15 2 x 0.51 x 3.15 2 x 2.10 x 3.15 2 x 2.35 x 3.15 2 x 2.35 x 3.15 2 x 2.35 x 3.15 2 x 3.60 x 3.15 2 x 3.60 x 3.15 2 x 1.75 x 3.15 2 x 1.75 x 3.15		-0.95 218.99 20.76 25.80 11.03 11.03 3.18 3.18 3.18 13.23 14.81 14.81 14.81 22.68 22.68 11.03 11.03	sqm

SI. No.		Description	D	Details		Quantit	у
		B'2-B'3		2 x 3.30 x 3.15	=	20.76	sqm
		D2-D3		2 x 9.89 x 3.15	=	62.31	sqm
		D4-D5		2 x 1.47 x 3.15	=		sqm
		D'4-D'5		2 x 1.60 x 3.15	=	10.05	sqm
		3B-3D		2 x 5.57 x 3.15	=	35.06	sqm
		3'A-3'B		2 x 1.75 x 3.15	=	11.03	sqm
		4D-4D'		2 x 1.75 x 3.15	=	11.03	sqm
		4D'-4F		2 x 0.51 x 3.15	=	3.18	sqm
		B2-B3'		2 x 0.51 x 3.15	=	3 18	sqm
		B'2-B'3		2 x 0.51 x 3.15	=		sqm
		D2-D3		2 x 0.51 x 3.15			sqm
		D4-D5		2 x 2.35 x 3.15		14.81	
		D'4-D'5		2 x 2.35 x 3.15		14.81	
		3B-3D		2 x 2.35 x 3.15		14.81	
		3'A-3'B		2 x 2.35 x 3.15 2 x 3.59 x 3.15		22.62	
		4D-4D'		2 x 1.86 x 3.15	_	11.72	· ·
		4D'-4F		2 x 1.86 x 3.15		11.72	
				2 X 1.00 X 3.15	_	11.72	oqui
		B2-B3'		2 x 1.86 x 3.15	=	11.72	sqm
		B'2-B'3		2 x 1.86 x 3.15	=	11.72	
		D'4-D'5		2 x 2.35 x 3.15	=	14.81	
		3B-3D		2 x 3.60 x 3.15	=	22.68	
		3'A-3'B		2 x 0.51 x 3.15	=		sqm
		4D-4D'		2 x 0.51 x 3.15	=		sqm
		4D'-4F		2 x 0.51 x 3.15	=		sqm
	Parapet			2 x 0.30 x 3.15	=		sqm
	Deduction	D1	d	10 x 0.90 x 0.13 x 2.10	=	-2.36	
		D2	d	16 x 0.75 x 0.13 x 2.10	=	-3.15	
		Total				602.23	
19	Extra for providing and placing in position 2 Nos, 6 mm dia , MS bars at every third course of half brick masonry (with F. P. S. bricks) Quantity same as calculated as above					602.23	sgm
	- Gaarinty Sa	Total			=	602.23	
20	sections, joints	fixing T-iron frames for doors miltred and welded with 15x ks 15x10x10 cm of 1:3:6 (3 mm	dows and ventilators of mils steel Tee- lugs 10 cm long embedded in cement nent : 3 coarse sand : 6 graded stone			•
	M S angle sect	ion in Choukhat					
		D		6 x 5.40	=	32.40	
		D1		8 x 5.25	=	42.00	
		D2		8 x 5.10	=	40.80	
		D		8 x 5.40	=	43.20	
		D1 D		24 x 5.25	=	126.00	
		D3		2 x 5.40		10.80	
				4 x 4.95 Total Length	=	19.80 315.00	
				= Weight of angle section 40 x 40 x 6		3.3.30	
				mm; @ 3.50 kg/m.		4400 ==	
		Tatal		i.e., 315.00 x 3.50	=	1102.50	
		Total				1102.50	Ka

SI. No.	Description D	Details		Quantit	У
21	Providing and fixing flush door shutters conforr type core of block board construction with frame commercial 3 ply veneering with vertical grains of faces of shutters.35 mm thick including anodizes screws-				
	D	6 x 1.20 x 2.10	=	15.12	sqm
	D1	8 x 1.05 x 2.10	=	17.64	sqm
	D2	8 x 0.90 x 2.10	=	15.12	sqm
		8 x 1.20 x 2.10	=	20.16	sqm
	D	24 x 1.05 x 2.10	=	52.92	sqm
	D1	1 x 1.20 x 2.10	=	2.52	sqm
	D2	16 x 0.75 x 2.10	=	25.20	sqm
	Total			148.68	sqm
22	Providing and fixing alluminium handles anodise 10 as per IS :1868) transparent or dyed to recover excrews etc. complete: 125 mm				
	All Door	71 x 2	=	142.00	no.
	Total			142.00	0.00
23	Providing and fixing alluminium sliding tower bo grade AC 10 as per IS :1868) transparent or dye and screws etc. complete: 300x10 mm				
	All Door	71 x 1	=	71.00	
	Total			71.00	0.00
24	Providing and fixing alluminium pull bolt lock and AC 10 as per IS :1868) transparent or dyed to r screws etc. complete:				
	All Door	71 x 1	=	71.00	
	Total			71.00	0.00
25	Providing and fixing alluminium sliding door bo grade AC 10 as per IS :1868) transparent or dye and screws etc. complete: 300x16mm				
	All Door	71 x 1	=	71.00	no.
	Total			71.00	0.00
27	Providing and fixing glazed steel doors, window sections, joints mitered and welded with 15x3 embedded in cement concrete blocks 15x10x10 figraded stone aggregate 20mm nominal size) of plugs and screws or with fixing clips or with both	mm M.S. lugs10cm long with steel legs 0cm.of (1:3:6) (1cement : 3coarse sand : or with wooden plugs and screws or rawl			
	W	4 x 1.20 x 1.80	=	8.64	sqm
	W1	6 x 1.20 x 1.50	=	10.80	sqm
	W2	8 x 1.20 x 1.20	=	11.52	sqm
	W	8 x 1.20 x 1.80	=	17.28	sqm
	W1	8 x 1.20 x 1.50	=	14.40	sqm
	W2	14 x 1.20 x 1.20	=	20.16	sqm
	W1	4 x 1.20 x 0.80	=	3.84	sqm
	Total			86.64	sqm

	Description	D	Details		Quantit	у
28	Providing and fixing glazed steel doors, wi sections, joints mitered and welded with 1 embedded in cement concrete blocks 15x1	5x3 mi	m M.S. lugs10cm long with steel legs			
	V		16 x 0.60 x 0.60	=	5.76	sqm
	Total				5.76	sqm
29	Providing and fixing M.S. grills of requireme flat square or round bars etc all complete fixe					
	W		12 x 1.80 x 1.20	=	25.92	sqm
	W1		14 x 1.50 x 1.20	=	25.20	sqm
	W2		22 x 1.20 x 1.20	=	31.68	sqm
			4 x 1.20 x 0.80	=	3.84	sqm
	V		12 x 0.60 x 0.60	=	4.32	
	FGL		4 x 1.80 x 2.10	_	15.12	-
			Total Area	_	106.08	
			= Weight of grill @ 22.00 kg/sqm i.e., 106.08 x 22.00	=	2333.76	-
	Total				2333.76	kg
	hooked ends in R.C.C slabs during laying in all as per standard design complete.		90 x 1	=	90.00	no.
	T-4-1				00.00	0.00
	Total				90.00	0.00
31	Providing & fixing hand rail by welding etcincluding applying a priming coat of appronominal bore.		eel primer. MS tube (medium) 40mm			
31	Providing & fixing hand rail by welding etcincluding applying a priming coat of appronominal bore. Stair railing			=	450.00	kg
31	Providing & fixing hand rail by welding etcincluding applying a priming coat of appronominal bore.		eel primer. MS tube (medium) 40mm	=		kg
31	Providing & fixing hand rail by welding etcincluding applying a priming coat of appronominal bore. Stair railing Total Providing and fixing 18 mm thick gang prepolished, machine cut for kitchen platfor similar locations, of required size,approved thick base cement mortar 1:4 (1 cement : 4c	saw oms, va	teel primer. MS tube (medium) 40mm 1 x 450.00 but, mirror polished, premoulded and anity counters, window sills, facias and e, colour and texture laid over 20 mm	=	450.00	kg
	Providing & fixing hand rail by welding etcincluding applying a priming coat of appronominal bore. Stair railing Total Providing and fixing 18 mm thick gang prepolished, machine cut for kitchen platfor similar locations, of required size,approved thick base cement mortar 1:4 (1 cement : 4c) Flooring at +0	saw oms, va	teel primer. MS tube (medium) 40mm 1 x 450.00 But, mirror polished, premoulded and anity counters, window sills, facias and e, colour and texture laid over 20 mm sand), joints treated with white cement,		450.00 450.00	kg kg
	Providing & fixing hand rail by welding etcincluding applying a priming coat of appronominal bore. Stair railing Total Providing and fixing 18 mm thick gang prepolished, machine cut for kitchen platfor similar locations, of required size, approved thick base cement mortar 1:4 (1 cement : 4c.) Flooring at +0 Lvl Bed Room	saw oms, va	teel primer. MS tube (medium) 40mm 1 x 450.00 but, mirror polished, premoulded and anity counters, window sills, facias and e, colour and texture laid over 20 mm sand), joints treated with white cement,	=	450.00 450.00 28.58	kg kg
	Providing & fixing hand rail by welding etcincluding applying a priming coat of appronominal bore. Stair railing Total Providing and fixing 18 mm thick gang prepolished, machine cut for kitchen platfor similar locations, of required size, approved thick base cement mortar 1:4 (1 cement : 4cf Flooring at +0 Lvl Bed Room Bed Room	saw oms, va	teel primer. MS tube (medium) 40mm 1 x 450.00 The state of the state	=	450.00 450.00 28.58 27.57	kg kg sqm
	Providing & fixing hand rail by welding etcincluding applying a priming coat of appronominal bore. Stair railing Total Providing and fixing 18 mm thick gang prepolished, machine cut for kitchen platfor similar locations, of required size,approved thick base cement mortar 1:4 (1 cement : 4ct) Flooring at +0 Lvl Bed Room Bed Room Balcony	saw oms, va	teel primer. MS tube (medium) 40mm 1 x 450.00 Eut, mirror polished, premoulded and anity counters, window sills, facias and e, colour and texture laid over 20 mm sand), joints treated with white cement, 2 x 3.35 x 4.27 2 x 3.35 x 4.12 2 x 3.63 x 1.22	= = =	450.00 450.00 28.58 27.57 8.85	kg kg sqm sqm sqm
	Providing & fixing hand rail by welding etcincluding applying a priming coat of appronominal bore. Stair railing Total Providing and fixing 18 mm thick gang prepolished, machine cut for kitchen platfor similar locations, of required size, approved thick base cement mortar 1:4 (1 cement : 4c) Flooring at +0 Lvl Bed Room Bed Room Balcony Balcony	saw oms, va	teel primer. MS tube (medium) 40mm 1 x 450.00 The cut, mirror polished, premoulded and anity counters, window sills, facias and expected, colour and texture laid over 20 mm sand), joints treated with white cement, 2 x 3.35 x 4.27 2 x 3.35 x 4.12 2 x 3.63 x 1.22 2 x 3.05 x 1.22	= = = = =	28.58 27.57 8.85 7.43	kg kg sqm sqm sqm sqm
	Providing & fixing hand rail by welding etcincluding applying a priming coat of appronominal bore. Stair railing Total Providing and fixing 18 mm thick gang prepolished, machine cut for kitchen platfor similar locations, of required size, approved thick base cement mortar 1:4 (1 cement : 4ct) Flooring at +0 Lvl Bed Room Bed Room Balcony Balcony Dining Room	saw oms, va	teel primer. MS tube (medium) 40mm 1 x 450.00 The state of the state	= = = = =	28.58 27.57 8.85 7.43 25.97	sqm sqm sqm sqm
	Providing & fixing hand rail by welding etcincluding applying a priming coat of appronominal bore. Stair railing Total Providing and fixing 18 mm thick gang prepolished, machine cut for kitchen platfor similar locations, of required size,approved thick base cement mortar 1:4 (1 cement : 4ct) Flooring at +0 Lvl Bed Room Bed Room Balcony Balcony Dining Room Living Room	saw oms, va	teel primer. MS tube (medium) 40mm 1 x 450.00 But, mirror polished, premoulded and anity counters, window sills, facias and e, colour and texture laid over 20 mm sand), joints treated with white cement, 2 x 3.35 x 4.27 2 x 3.63 x 1.22 2 x 3.05 x 1.22 2 x 3.05 x 4.27 2 x 3.57 x 4.27	= = = = = = =	28.58 27.57 8.85 7.43 25.97 30.45	kg kg sqm sqm sqm sqm sqm
	Providing & fixing hand rail by welding etcincluding applying a priming coat of appronominal bore. Stair railing Total Providing and fixing 18 mm thick gang prepolished, machine cut for kitchen platfor similar locations, of required size, approved thick base cement mortar 1:4 (1 cement : 4c) Flooring at +0 Lvl Bed Room Bed Room Balcony Balcony Dining Room Living Room Guest Room	saw oms, va	teel primer. MS tube (medium) 40mm 1 x 450.00 The state of the state	= = = = = = =	28.58 27.57 8.85 7.43 25.97 30.45 12.88	sqm sqm sqm sqm sqm
	Providing & fixing hand rail by welding etcincluding applying a priming coat of appronominal bore. Stair railing Total Providing and fixing 18 mm thick gang prepolished, machine cut for kitchen platfor similar locations, of required size,approved thick base cement mortar 1:4 (1 cement : 4ct) Flooring at +0 Lvl Bed Room Bed Room Balcony Balcony Dining Room Living Room	saw oms, va	teel primer. MS tube (medium) 40mm 1 x 450.00 The primer of the premoulded and anity counters, window sills, facias and expected and texture laid over 20 mm sand), joints treated with white cement, 2 x 3.35 x 4.27 2 x 3.35 x 4.12 2 x 3.63 x 1.22 2 x 3.05 x 1.22 2 x 3.05 x 4.27 1 x 3.85 x 3.35 1 x 4.27 x 2.25	= = = = = = =	28.58 27.57 8.85 7.43 25.97 30.45 12.88 9.60	sqm sqm sqm sqm sqm sqm sqm
	Providing & fixing hand rail by welding etcincluding applying a priming coat of appronominal bore. Stair railing Total Providing and fixing 18 mm thick gang prepolished, machine cut for kitchen platfor similar locations, of required size,approved thick base cement mortar 1:4 (1 cement : 4ct) Flooring at +0 Lvl Bed Room Bed Room Balcony Balcony Dining Room Living Room Guest Room Stair Room	saw oms, va	teel primer. MS tube (medium) 40mm 1 x 450.00 Tout, mirror polished, premoulded and anity counters, window sills, facias and e, colour and texture laid over 20 mm sand), joints treated with white cement, 2 x 3.35 x 4.27 2 x 3.35 x 4.12 2 x 3.63 x 1.22 2 x 3.05 x 1.22 2 x 3.05 x 4.27 1 x 3.85 x 3.35 1 x 4.27 x 2.25 2 x 1.50 x 0.63	= = = = = = = = = = = = = = = = = = = =	28.58 27.57 8.85 7.43 25.97 30.45 12.88 9.60 1.89	sqm sqm sqm sqm sqm sqm
	Providing & fixing hand rail by welding etcincluding applying a priming coat of appronominal bore. Stair railing Total Providing and fixing 18 mm thick gang prepolished, machine cut for kitchen platfor similar locations, of required size,approved thick base cement mortar 1:4 (1 cement : 4cf Flooring at +0 Lvl Bed Room Bed Room Balcony Dining Room Living Room Guest Room Stair Room Bed Room	saw oms, va	teel primer. MS tube (medium) 40mm 1 x 450.00 But, mirror polished, premoulded and anity counters, window sills, facias and e, colour and texture laid over 20 mm sand), joints treated with white cement, 2 x 3.35 x 4.27 2 x 3.35 x 4.12 2 x 3.63 x 1.22 2 x 3.05 x 1.22 2 x 3.57 x 4.27 1 x 3.85 x 3.35 1 x 4.27 x 2.25 2 x 1.50 x 0.63 2 x 3.35 x 4.27	= = = = = = = = = = = = = = = = = = = =	28.58 27.57 8.85 7.43 25.97 30.45 12.88 9.60 1.89 28.58	sqm sqm sqm sqm sqm sqm sqm sqm
	Providing & fixing hand rail by welding etcincluding applying a priming coat of appronominal bore. Stair railing Total Providing and fixing 18 mm thick gang prepolished, machine cut for kitchen platfor similar locations, of required size, approved thick base cement mortar 1:4 (1 cement : 4ct) Flooring at +0 Lvl Bed Room Bed Room Balcony Dining Room Living Room Guest Room Stair Room Bed Room Bed Room Bed Room Bed Room	saw oms, va	2 x 3.35 x 4.27 2 x 3.05 x 1.22 2 x 3.05 x 1.22 2 x 3.57 x 4.27 1 x 3.85 x 3.35 1 x 4.27 x 2.25 2 x 3.35 x 4.27 2 x 3.35 x 4.27	= = = = = = = = = = = = = = = = = = = =	28.58 27.57 8.85 7.43 25.97 30.45 12.88 9.60 1.89 28.58 27.57	sqm
	Providing & fixing hand rail by welding etcincluding applying a priming coat of appronominal bore. Stair railing Total Providing and fixing 18 mm thick gang prepolished, machine cut for kitchen platfor similar locations, of required size, approved thick base cement mortar 1:4 (1 cement : 4ct) Flooring at +0 Lvl Bed Room Bed Room Balcony Dining Room Living Room Guest Room Stair Room Bed Room Bed Room Bed Room Bed Room Bed Room Stair Room Bed Room	saw oms, va	2 x 3.35 x 4.27 2 x 3.05 x 1.22 2 x 3.35 x 4.27 2 x 3.35 x 4.27 2 x 3.35 x 4.27 2 x 3.05 x 1.22 2 x 3.05 x 4.27 2 x 3.35 x 4.27 2 x 3.35 x 4.12 2 x 3.05 x 1.22 2 x 3.05 x 4.27 2 x 3.57 x 4.27 1 x 3.85 x 3.35 1 x 4.27 x 2.25 2 x 3.35 x 4.12 2 x 3.35 x 4.27	= = = = = = = = = = = = = = = = = = = =	28.58 27.57 8.85 7.43 25.97 30.45 12.88 9.60 1.89 28.58 27.57 8.85	sqm
	Providing & fixing hand rail by welding etcincluding applying a priming coat of appronominal bore. Stair railing Total Providing and fixing 18 mm thick gang prepolished, machine cut for kitchen platfor similar locations, of required size, approved thick base cement mortar 1:4 (1 cement : 4ct) Flooring at +0 Lvl Bed Room Bed Room Balcony Dining Room Living Room Guest Room Stair Room Bed Room Bed Room Bed Room Bed Room	saw oms, va	2 x 3.35 x 4.27 2 x 3.05 x 4.27 2 x 3.35 x 4.27 2 x 3.35 x 4.27 2 x 3.57 x 4.27 2 x 3.35 x 4.27 2 x 3.57 x 4.27	= = = = = = = = = = = = = = = = = = = =	28.58 27.57 8.85 7.43 25.97 30.45 12.88 9.60 1.89 28.58 27.57 8.85 7.43	sqm
	Providing & fixing hand rail by welding etcincluding applying a priming coat of appronominal bore. Stair railing Total Providing and fixing 18 mm thick gang prepolished, machine cut for kitchen platfor similar locations, of required size, approved thick base cement mortar 1:4 (1 cement : 4ct) Flooring at +0 Lvl Bed Room Bed Room Balcony Dining Room Living Room Guest Room Stair Room Bed Room Bed Room Bed Room Bed Room Bed Room Stair Room Bed Room	saw oms, va	2 x 3.35 x 4.27 2 x 3.05 x 1.22 2 x 3.35 x 4.27 2 x 3.35 x 4.27 2 x 3.35 x 4.27 2 x 3.05 x 1.22 2 x 3.05 x 4.27 2 x 3.35 x 4.27 2 x 3.35 x 4.12 2 x 3.05 x 1.22 2 x 3.05 x 4.27 2 x 3.57 x 4.27 1 x 3.85 x 3.35 1 x 4.27 x 2.25 2 x 3.35 x 4.12 2 x 3.35 x 4.27	= = = = = = = = = = = = = = = = = = = =	28.58 27.57 8.85 7.43 25.97 30.45 12.88 9.60 1.89 28.58 27.57 8.85	sqm

SI. No.		Description	D	Details		Quantit	у
		Verandah		1 x 5.19 x 1.74	=	9.03	sqm
				5 x 2.25 x 1.86	=	20.93	sqm
		STORE ROOM		2 x 1.47 x 1.47	=	4.32	sqm
				4 x 1.50 x 0.63	=	3.78	sqm
		PASSAGE		1 x 2.80 x 1.40	=	3.92	sqm
		Bed Room		2 x 3.35 x 4.27	=	28.58	
		Bed Room		2 x 3.35 x 4.12	=	27.57	sqm
		Balcony		2 x 3.63 x 1.22	=	8.85	
		Balcony		2 x 3.05 x 1.22	=	7.43	sqm
		Dining Room		2 x 3.05 x 4.27	=	25.97	sqm
		Living Room		2 x 3.57 x 4.27	=	30.45	
		Verandah		1 x 5.19 x 1.74	=		sqm
				5 x 2.25 x 1.86	=	20.93	
		STORE ROOM		2 x 1.47 x 1.47	=	4.32	-
		Total				487.18	
	1						
32	skirting						
	Stair case	Tread		60 x 1.05 x 0.30	=	18.90	sqm
		Riser		66 x 1.05 x 0.15	=	10.40	sqm
		Landing		6 x 2.65 x 1.35	=	21.47	sqm
	Skirting	Bed Room		2 x 3.35 x 4.27 x 0.15	=	4.29	sqm
		Bed Room		2 x 3.35 x 4.12 x 0.15	=	4.14	sqm
		Cuboard		2 x 3.63 x 1.22 x 0.15	=	1.33	sqm
		Balcony		2 x 3.05 x 1.22 x 0.15	=	1.11	sqm
		Balcony		4 x 3.05 x 0.15	=	1.83	sqm
		Dining Room		2 x 4.27 x 0.15	=	1.28	sqm
		Toilet Area		2 x 2.41 x 0.15	=	0.72	sqm
		Toilet Area		2 x 3.57 x 0.15	=	1.07	sqm
		Kitchen		2 x 4.27 x 0.15	=	1.28	sqm
		Living Room		2 x 2.23 x 0.15	=	0.67	sqm
		Guest Room		1 x 5.19 x 0.15	=		sqm
	Skirting	Bed Room		2 x 1.74 x 0.15	=		sqm
		Bed Room		2 x 1.47 x 0.15	=		sqm
		Cuboard		1 x 2.25 x 0.15	=		sqm
		Balcony		2 x 1.86 x 0.15	=		sqm
		Balcony		2 x 1.47 x 1.47 x 0.15	=		sqm
		Dining Room		1 x 2.80 x 0.15	=		sqm
		Toilet Area		2 x 3.35 x 4.27 x 0.15	=		sqm
		Toilet Area		2 x 3.35 x 4.12 x 0.15	=		sqm
		Kitchen		2 x 3.63 x 1.22 x 0.15	=		sqm
		Living Room		2 x 3.05 x 1.22 x 0.15	=		sqm
		Guest Room		4 x 3.05 x 0.15	=		sqm
		Balcony		2 x 4.27 x 0.15	=		sqm
		Balcony		2 x 2.41 x 0.15	_		sqm
		Dining Room		2 x 3.57 x 0.15	=		sqm
		Toilet Area		2 x 4.27 x 0.15	=		sqm
		Toilet Area		2 x 2.23 x 0.15	=		sqm
		Kitchen		1 x 5.19 x 0.15			sqm

SI. No.		Description	D	Details		Quantit	у
		Living Room		2 x 1.74 x 0.15	=	0.52	sqm
		Balcony		2 x 1.47 x 0.15	=	0.44	sqm
		Balcony		2 x 2.25 x 0.15	=	0.68	sqm
		Total				92.34	sqm
				Total c=(A+B)		579.40	sqm
33	the manufacture shades, except Mortar 1:4 (1 ce	er) of 1st quality conforming White, Ivory, Grey, Fume I	to IS : Red Br	0x300 mm (thickness to be specified by 15622 of approved make in all colours, own laid on 20mm thick bed of Cement pointing the joints with white cement and			
	Flooring	Toilet Area		6 x 3.80	=	22.80	sqm
				6 x 3.80	=	22.80	sqm
				6 x 5.57	=	33.42	sqm
		Total	_			79.0	sqm
		I Otal				79.0	Sqiii
34	(thickness to be except burgund	e specified by the manufact dy, bottle green, black of a	urer) of ny size	d wall tiles conforming to IS: 15622 f approved make in all colours, shades, as approved by Engineer-in-charge in bed of Cement Mortar 1:3 (1 cement: 3			
	Wall	Toilet & Passage		6 x 2 x 3.60 x 2.10	=	90.72	sqm
				6 x 2 x 3.60 x 2.10	=	90.72	sqm
				5 x 2 x 5.38 x 2.10	=	113.06	sqm
	Deductions		d	2 x 0.75 x 2.10	=	-3.15	sqm
		T-4-1				004.05	
		Total				291.35	sqm
35	20 mm cement External Wall	plaster of mix ; 1:6 (1 cemerative)	nt : 6 cd	parse sand) 2 x 1.85 x 4.50	=	16.65	sqm
		A'1-A'1'		2 x 0.51 x 4.50	=	4.55	sqm
		1A'-1B		2 x 1.75 x 4.50	=	15.75	sqm
		B1-B2		2 x 1.27 x 4.50	=	11.43	sqm
		2B-2D		2 x 3.30 x 4.50	=	29.66	sqm
		2D-2E		2 x 3.70 x 4.50	=	33.26	#REF
		2E-2F		2 x 2.50 x 4.50	=	22.50	sqm
		F2-F5		2 x 8.76 x 4.50	=	78.80	sqm
		5F-5D		2 x 6.20 x 4.50	=	55.76	sqm
		5D-5B		2 x 3.30 x 4.50	=	29.66	· ·
		B6-B5		2 x 0.51 x 4.50	=	4.55	
		6A'-6B		2 x 1.75 x 4.50	=	15.75	
		A'6-A'5		2 x 0.51 x 4.50	=		sqm
		5A-5A'		2 x 1.85 x 4.50	=	16.65	1
		A5-A1'		2 x 8.76 x 4.50	=	78.80	
		1'A-1A'	+	1 x 1.85 x 3.60	=		sqm
		A'1-A'1'	+	1 x 0.51 x 3.60	=		sqm
		1A'-1B		1 x 1.75 x 3.60	_		sqm
		B1-B2		1 x 1.27 x 3.60	_		sqm
		2B-2D	+	1 x 3.30 x 3.60		11.86	
		2D-2E		1 x 3.70 x 3.60	_	13.30	
			_	1 x 6.99 x 3.60		25.16	
							SHILL
		2F-2J					-
		J2-J1 1J-1J'		1 x 1.27 x 3.60 1 x 1.75 x 3.60	=	4.57	sqm sqm

SI. No.	Description	D	Details		Quantit	у
	1J'-1K		1 x 1.85 x 3.60	=	6.66	sqm
	K1'-K5		1 x 8.76 x 3.60	=	31.52	sqm
	5J'-5K		1 x 1.85 x 3.60	=	6.66	sqm
	J'6-J'5		1 x 0.51 x 3.60	=	1.82	sqm
	6J-6J'		1 x 1.75 x 3.60	=	6.30	sqm
	J6-J5		1 x 0.51 x 3.60	=	1.82	sqm
	5J'-5B		1 x 16.48 x 3.60	=	59.33	sqm
	B6-B5		1 x 0.51 x 3.60	=	1.82	sqm
	6A'-6B		1 x 1.75 x 3.60	=	6.30	sqm
	A'6-A'5		1 x 0.51 x 3.60	=	1.82	sqm
	5A-5A'		1 x 1.85 x 3.60	=	6.66	sqm
	A5-A1'		1 x 8.76 x 3.60	=	31.52	sqm
	1'A-1A'		1 x 1.85 x 3.60	=	6.66	sqm
	A'1-A'1'		1 x 0.51 x 3.60	=	1.82	sqm
	1A'-1B		1 x 1.75 x 3.60	=	6.30	sqm
	B1-B2		1 x 1.27 x 3.60	=		sqm
	2B-2D		1 x 3.30 x 3.60	=	11.86	
	2D-2E		1 x 3.70 x 3.60	=	13.30	
	2F-2J		1 x 6.99 x 3.60	=	25.16	
	J2-J1		1 x 1.27 x 3.60	=		sqm
	1J-1J'		1 x 1.75 x 3.60	=		sqm
	J'1-J'1'		1 x 0.51 x 3.60	=		sqm
	1J'-1K		1 x 1.85 x 3.60	=		sqm
	K1'-K5		1 x 8.76 x 3.60	=	31.52	
	5J'-5K		1 x 1.85 x 3.60	=		sqm
	J'6-J'5		1 x 0.51 x 3.60	=		sqm
	6J-6J'		1 x 1.75 x 3.60	=		sqm
	J6-J5		1 x 0.51 x 3.60	=		sqm
	5J'-5B		1 x 16.48 x 3.60	=	59.33	· ·
	B6-B5		1 x 0.51 x 3.60	=		sqm
	6A'-6B		1 x 1.75 x 3.60	=		sqm
	A'6-A'5		1 x 0.51 x 3.60	=		sqm
	5A-5A'		1 x 1.85 x 3.60	=		sqm
	A5-A1'		1 x 8.76 x 3.60	=	31.52	
	1'A-1'B		2 x 3.60 x 0.90	=		sqm
	B1'-B2		2 x 0.77 x 0.90	=		sqm
	2B-2E		2 x 6.99 x 0.90	=	12.58	
	2F-2J		2 x 6.99 x 0.90	=	12.58	
	J2-J1'		2 x 0.77 x 0.90	=		sqm
	1'J-1'K		2 x 3.60 x 0.90	=		sqm
	K1'-K5		2 x 8.76 x 0.90	=	15.76	
	5K-5A		2 x 23.68 x 0.90	=	42.62	
	A5-A1'		2 x 8.76 x 0.90		15.76	
	E1-E4		1 x 5.66 x 2.40		13.76	
	F1-F4		1 x 5.66 x 2.40 1 x 5.66 x 2.40	=	13.58	
	1E-1F		1 x 2.50 x 2.40	=		sqm
	4E-4F		1 x 2.50 x 2.40	=	6.00	sqm
	COLUMN		6 x 1.80 x 3.60	=	38.88	
	1'A-1'B B1'-B2		2 x 3.60 x 0.25 2 x 0.77 x 0.25	=		sqm sqm
	2B-2E		2 x 6.99 x 0.25	_		sqm
	2F-2J		2 x 6.99 x 0.25	=	3.50	

SI. No.	Description		D	Details		Quantity	
		J2-J1'		2 x 0.77 x 0.25	=	0.38	sqm
		1'J-1'K		2 x 3.60 x 0.25	=		sqm
		K1'-K5		2 x 8.76 x 0.25	=		sqm
		A5-A1'		20 x 8.76 x 0.25	=	43.78	sqm
		W		10 x 1.80 x 0.45	=	8.10	sqm
				10 x 2.70 x 0.09	=	2.36	sqm
		W1		11 x 1.80 x 0.45	=		sqm
				11 x 2.70 x 0.09	=		sqm
		W2		18 x 1.80 x 0.45	=	14.58	
				18 x 2.70 x 0.09	=		sqm
		W3		4 x 1.80 x 0.45	=		sqm
				4 x 2.70 x 0.09	=		sqm
		V		10 x 0.90 x 0.45	-		sqm
		-		10 x 1.80 x 0.09	=		sqm
		Total		10 X 1.00 X 0.00	-	1222.02	sqm
36	12mm thick	Cement plaster of mix 1:6	(1 cement	t : 6 coarse sand)			
	Gr F	Bed Room		2 x 15.23 x 3.18	_	96.71	eam
	J. 1	Bed Room		2 x 14.93 x 3.18	_	94.81	-
		Cuboard		2 x 9.69 x 3.18	=	61.53	<u> </u>
		Balcony		2 x 8.53 x 3.18	=	54.17	sqm
		Balcony		4 x 3.05 x 3.18	=	38.74	sqm
		0		2 x 4.27 x 3.18	=	27.11	sqm
		Dining Room		2 x 2.41 x 3.18	=	15.30	sqm
		Toilet Area		2 x 3.57 x 3.18	=	22.67	<u> </u>
		Toilet Area		2 x 4.27 x 3.18	=	27.11	
		Kitchen		2 x 2.23 x 3.18	=	14.16	
		Living Room		1 x 7.20 x 3.18	=	22.86	
		Guest Room		1 x 6.52 x 3.18	=	20.70	
		Stair Room		1 x 3.60 x 3.18	=	11.43	
		E1-E4		1 x 3.65 x 2.40	=		sqm
		F1-F4		1 x 5.05 x 2.40	=	12.12	
		1E-1F		2 x 7.62 x 2.40	=	36.58	
	Gr F	Bed Room		2 x 7.47 x 3.18	=	47.43	sqm
		Bed Room		2 x 4.85 x 3.18	=	30.80	sqm
		Cuboard		2 x 4.27 x 3.18	=	27.11	sqm
		Balcony		4 x 3.05 x 3.18	=	38.74	
		Balcony		2 x 4.27 x 3.18	=	27.11	
		•					-
		0		2 x 2.41 x 3.18	=	15.30	
		Dining Room		2 x 3.57 x 3.18	=	22.67	-
		Toilet Area		2 x 4.27 x 3.18	=	27.11	sqm
		Toilet Area		2 x 2.23 x 3.18	=	14.16	
		Kitchen		1 x 14.39 x 3.18	=	45.69	
		Living Room		2 x 13.03 x 3.18	=	82.74	
		Guest Room		2 x 7.20 x 3.18	=	45.72	
		Stair Room E1-E4		1 x 7.29 x 3.18 2 x 10.10 x 2.40	=	23.15 48.48	
		F1-F4		2 x 15.23 x 2.40		73.10	
		1E-1F		1 x 14.93 x 2.40	=	35.83	
	Gr F	Bed Room		2 x 9.69 x 3.18	_	61.53	
	J. 1						
		Bed Room		2 x 8.53 x 3.18	=	54.17	-
		Cuboard		2 x 6.09 x 3.18	=	38.67	
		Balcony		1 x 8.53 x 3.18	=	27.08	sqm
		Balcony		2 x 4.81 x 3.18	=	30.54	sqm
		Dining Room		2 x 8.53 x 3.18	=	54.17	sqm
		Toilet Area		2 x 4.45 x 3.18	=	28.26	

SI. No.		Description	D	Details		Quantit	y
		Toilet Area		4 x 10.38 x 3.18	=	131.83	sqm
		Kitchen		2 x 3.48 x 3.18	=	22.10	sqm
		Living Room		2 x 2.94 x 3.18	=	18.67	
		Guest Room		2 x 4.50 x 3.18	=	28.58	
		Stair Room		2 x 3.72 x 3.18	=	23.62	
		E1-E4		2 x 5.88 x 2.40	=	28.22	
		F1-F4		1 x 5.60 x 2.40	=	13.44	
		1E-1F		2 x 7.20 x 2.40	=	34.56	
		4E-4F		2 x 7.29 x 2.40	=	34.99	sqm
	Gr F	Bed Room		1 x 10.90 x 3.18	=	34.61	sqm
		Bed Room		2 x 13.03 x 3.18	=	82.74	sqm
		Cuboard		2 x 15.23 x 3.18	=	96.71	sqm
		Balcony		1 x 14.93 x 3.18	=	47.40	sqm
		Balcony		2 x 9.69 x 3.18	=	61.53	
		Dining Room		2 x 5.45 x 3.18	=	34.61	
		Toilet Area		1 x 6.52 x 3.18	=	20.70	· ·
							· ·
		Toilet Area		1 x 5.66 x 3.18	=	17.97	
		Kitchen		1 x 5.66 x 3.18 1 x 2.50 x 3.18	=	17.97	
		Living Room Guest Room		2 x 2.50 x 3.18	=	7.94 15.88	
		Stair Room		3 x 1.20 x 2.10	_	7.56	-
		E1-E4	d	4 x 1.05 x 2.10	=	-8.82	
		F1-F4	d	2 x 1.20 x 1.80	=	-4.32	
		1E-1F	d	3 x 1.20 x 1.50	=	-5.40	
		4E-4F	d	4 x 1.20 x 1.20	=	-5.76	
		D1	d	1 x 0.60 x 0.60	=	-0.36	
		D2	d	4 x 1.80 x 2.10	=	-15.12	
		Total				2209.19	
		10141				2209.19	sqm
37		ment plaster of Ceiling mix 1:4	1 (1 cer	,			-
37	6mm thick Cel		1 (1 cer	ment : 4 coarse sand) 6 x 3.35 x 4.27	=	85.73	-
37		ment plaster of Ceiling mix 1:4	1 (1 cer	,	=		sqm
37		ment plaster of Ceiling mix 1:4	1 (1 cer	6 x 3.35 x 4.27		85.73	sqm sqm
37		ment plaster of Ceiling mix 1:4 Bed Room Bed Room	1 (1 cer	6 x 3.35 x 4.27 6 x 3.35 x 4.12	=	85.73 82.71	sqm sqm sqm
37		ment plaster of Ceiling mix 1:4 Bed Room Bed Room Balcony Balcony	1 (1 cer	6 x 3.35 x 4.27 6 x 3.35 x 4.12 6 x 3.63 x 1.22 6 x 3.05 x 1.22	=	85.73 82.71 26.54 22.29	sqm sqm sqm
37		ment plaster of Ceiling mix 1:4 Bed Room Bed Room Balcony Balcony Dining Room	1 (1 cer	6 x 3.35 x 4.27 6 x 3.35 x 4.12 6 x 3.63 x 1.22 6 x 3.05 x 1.22 6 x 3.05 x 4.27	=	85.73 82.71 26.54 22.29 77.92	sqm sqm sqm sqm
37		Bed Room Bed Room Balcony Balcony Dining Room Toilet Area	4 (1 cer	6 x 3.35 x 4.27 6 x 3.35 x 4.12 6 x 3.63 x 1.22 6 x 3.05 x 1.22 6 x 3.05 x 4.27 6 x 1.50 x 2.10	= = = =	85.73 82.71 26.54 22.29 77.92 18.90	sqm sqm sqm sqm sqm
37		ment plaster of Ceiling mix 1:4 Bed Room Bed Room Balcony Balcony Dining Room Toilet Area Toilet Area	1 (1 cer	6 x 3.35 x 4.27 6 x 3.35 x 4.12 6 x 3.63 x 1.22 6 x 3.05 x 1.22 6 x 3.05 x 4.27 6 x 1.50 x 2.10 6 x 1.55 x 2.10	= = = = =	85.73 82.71 26.54 22.29 77.92 18.90 19.47	sqm sqm sqm sqm sqm sqm
37		ment plaster of Ceiling mix 1:4 Bed Room Bed Room Balcony Balcony Dining Room Toilet Area Toilet Area Kitchen	1 (1 cer	6 x 3.35 x 4.27 6 x 3.35 x 4.12 6 x 3.63 x 1.22 6 x 3.05 x 1.22 6 x 3.05 x 4.27 6 x 1.50 x 2.10 6 x 1.55 x 2.10 6 x 2.10 x 2.95	= = = = = =	85.73 82.71 26.54 22.29 77.92 18.90 19.47 37.17	sqm sqm sqm sqm sqm sqm
37		ment plaster of Ceiling mix 1:4 Bed Room Bed Room Balcony Balcony Dining Room Toilet Area Toilet Area Kitchen Living Room	1 (1 cer	6 x 3.35 x 4.27 6 x 3.35 x 4.12 6 x 3.63 x 1.22 6 x 3.05 x 1.22 6 x 3.05 x 4.27 6 x 1.50 x 2.10 6 x 1.55 x 2.10 6 x 2.10 x 2.95 6 x 3.57 x 4.27	= = = = = = =	85.73 82.71 26.54 22.29 77.92 18.90 19.47 37.17 91.36	sqm sqm sqm sqm sqm sqm sqm
37		Bed Room Bed Room Balcony Balcony Dining Room Toilet Area Kitchen Living Room Guest Room	1 (1 cer	6 x 3.35 x 4.27 6 x 3.35 x 4.12 6 x 3.63 x 1.22 6 x 3.05 x 1.22 6 x 3.05 x 4.27 6 x 1.50 x 2.10 6 x 1.55 x 2.10 6 x 2.10 x 2.95 6 x 3.57 x 4.27 7 x 3.85 x 3.35	= = = = = =	85.73 82.71 26.54 22.29 77.92 18.90 19.47 37.17 91.36 90.17	sqm sqm sqm sqm sqm sqm sqm sqm
37		Bed Room Bed Room Balcony Balcony Dining Room Toilet Area Toilet Area Kitchen Living Room Guest Room mumty area	1 (1 cer	6 x 3.35 x 4.27 6 x 3.35 x 4.12 6 x 3.63 x 1.22 6 x 3.05 x 1.22 6 x 3.05 x 4.27 6 x 1.50 x 2.10 6 x 1.55 x 2.10 6 x 2.10 x 2.95 6 x 3.57 x 4.27	= = = = = = = =	85.73 82.71 26.54 22.29 77.92 18.90 19.47 37.17 91.36 90.17 44.20	sqm sqm sqm sqm sqm sqm sqm sqm
37		Bed Room Bed Room Balcony Balcony Dining Room Toilet Area Kitchen Living Room Guest Room	1 (1 cer	6 x 3.35 x 4.27 6 x 3.35 x 4.12 6 x 3.63 x 1.22 6 x 3.05 x 1.22 6 x 3.05 x 4.27 6 x 1.50 x 2.10 6 x 1.55 x 2.10 6 x 2.10 x 2.95 6 x 3.57 x 4.27 7 x 3.85 x 3.35	= = = = = = = =	85.73 82.71 26.54 22.29 77.92 18.90 19.47 37.17 91.36 90.17	sqm sqm sqm sqm sqm sqm sqm sqm sqm
37	Ceiling	Bed Room Bed Room Bed Room Balcony Balcony Dining Room Toilet Area Toilet Area Kitchen Living Room Guest Room mumty area Total		6 x 3.35 x 4.27 6 x 3.35 x 4.12 6 x 3.63 x 1.22 6 x 3.05 x 1.22 6 x 3.05 x 4.27 6 x 1.50 x 2.10 6 x 1.55 x 2.10 6 x 2.10 x 2.95 6 x 3.57 x 4.27 7 x 3.85 x 3.35	= = = = = = = =	85.73 82.71 26.54 22.29 77.92 18.90 19.47 37.17 91.36 90.17 44.20	sqm sqm sqm sqm sqm sqm sqm sqm sqm
	Ceiling	Bed Room Bed Room Bed Room Balcony Balcony Dining Room Toilet Area Toilet Area Kitchen Living Room Guest Room mumty area Total		6 x 3.35 x 4.27 6 x 3.35 x 4.12 6 x 3.63 x 1.22 6 x 3.05 x 1.22 6 x 3.05 x 4.27 6 x 1.50 x 2.10 6 x 1.55 x 2.10 6 x 2.10 x 2.95 6 x 3.57 x 4.27 7 x 3.85 x 3.35 2 x 22.10	= = = = = = = =	85.73 82.71 26.54 22.29 77.92 18.90 19.47 37.17 91.36 90.17 44.20	sqm
	Ceiling Cement concr	ment plaster of Ceiling mix 1:4 Bed Room Bed Room Balcony Dining Room Toilet Area Toilet Area Kitchen Living Room Guest Room mumty area Total ete flooring 1:2:4(1 cement:2		6 x 3.35 x 4.27 6 x 3.35 x 4.12 6 x 3.63 x 1.22 6 x 3.05 x 1.22 6 x 3.05 x 4.27 6 x 1.50 x 2.10 6 x 1.55 x 2.10 6 x 2.10 x 2.95 6 x 3.57 x 4.27 7 x 3.85 x 3.35 2 x 22.10	= = = = = = = = = = = = = = = = = = = =	85.73 82.71 26.54 22.29 77.92 18.90 19.47 37.17 91.36 90.17 44.20	sqm
	Ceiling Cement concr Over roof Providing and	Bed Room Bed Room Bed Room Balcony Balcony Dining Room Toilet Area Kitchen Living Room Guest Room mumty area Total ete flooring 1:2:4(1 cement:2 Complete area Total applying white cement based nufacturer, over the plastered	coarse	6 x 3.35 x 4.27 6 x 3.35 x 4.12 6 x 3.63 x 1.22 6 x 3.05 x 1.22 6 x 3.05 x 4.27 6 x 1.50 x 2.10 6 x 1.55 x 2.10 6 x 2.10 x 2.95 6 x 3.57 x 4.27 7 x 3.85 x 3.35 2 x 22.10	= = = = = = = = = = = = = = = = = = = =	85.73 82.71 26.54 22.29 77.92 18.90 19.47 37.17 91.36 90.17 44.20 601.41	sqm
38	Ceiling Cement concr Over roof Providing and brand and ma smooth compl	Bed Room Bed Room Bed Room Balcony Dining Room Toilet Area Toilet Area Kitchen Living Room Guest Room mumty area Total ete flooring 1:2:4(1 cement:2 Complete area Total applying white cement based nufacturer, over the plastered ete.	coarse	6 x 3.35 x 4.27 6 x 3.35 x 4.12 6 x 3.63 x 1.22 6 x 3.05 x 1.22 6 x 3.05 x 4.27 6 x 1.50 x 2.10 6 x 1.55 x 2.10 6 x 2.10 x 2.95 6 x 3.57 x 4.27 7 x 3.85 x 3.35 2 x 22.10 esand:4 graded stone aggregate)	= = = = = = = = = = = = = = = = = = = =	85.73 82.71 26.54 22.29 77.92 18.90 19.47 37.17 91.36 90.17 44.20 601.41	sqm

SI. No.	Description	D	Details		Quantit	у
40	Finishing walls with Acrylic Smooth exterior paint of required shade :New work (Two or more coat applied @ 1.67 ltr/ 10 sqm over and including priming coat of exterior primer applied @ 2.20 kg/ 10 sqm)					
	Quantity same as calculated fof External plaster					
					1222.02	
	Total				1222.02	sqm
41	Distempering with oil bound washable distemgive an even shade New work (two or more coment primer.					
	Quantity same as calculated fof Internal and Ceiling plaster				2810.60	sam
	Total				2810.60	_
42	Applying priming coat with ready mixed pink or grey primer of approved brand and manufacture on wood work (hard and softwood)					
	Door D		2 x 16 x 1.20 x 2.10 x 1.10 (factor)	=	88.70	sqm
	D1		2 x 31 x 1.07 x 2.10 x 1.10 (factor)	=	153.25	sqm
	Total				241.92	sqm
43	Applying priming coat with ready mixed zinc and manufacture on steel galvanized iron/stee					
	W		12 x 2 x 1.80 x 1.20 x 0.50 (factor)	=	25.92	sqm
	W1		14 x 2 x 1.50 x 1.20 x 0.50 (factor)	=	25.20	sqm
	W2		22 x 2 x 1.20 x 1.20 x 0.50 (factor)	=	31.68	sqm
	V		16 x 2 x 0.60 x 0.60 x 0.50 (factor)	=	5.76	sqm
	FGL		4 x 2 x 2.10 x 2.10 x 0.50 (factor)	=	17.64	sqm
	Total				106.08	sqm
44	Painting with synthetic enamel paint of approved brand and manufacture to give an even shade two or more coats on new work (wood & steel)					
	D		2 x 14 x 1.20 x 2.10 x 1.10 (factor)	=	77.62	sqm
	D1		2 x 32 x 1.07 x 2.10 x 1.10 (factor)	=	158.19	-
	W		23 x 2 x 1.80 x 1.20 x 0.50 (factor)	=	49.68	sqm
	W1		14 x 2 x 1.50 x 1.20 x 0.50 (factor)	=	25.20	
	W2		22 x 2 x 1.20 x 1.20 x 0.50 (factor)	=	31.68	sqm
	V		16 x 2 x 0.60 x 0.60 x 0.50 (factor)	=	5.76	sqm
	FGL		4 x 2 x 2.10 x 2.10 x 0.50 (factor)	=	17.64	sqm
	Total				366.14	sqm
46	Making plinth protection 50 mm thick of cement concrete 1:3:6 (1 cement :3 coarse sand : 6 graded stone aggregate 20 mm nominal size) over 75 mm thick bed of dry brick ballast 40 mm nominal size, well rammed and consolidated and grouted with fine sand, including finishing the top smooth.					
			1 x 46.48 x 1.00	=	46.48	sqm
	Total			-	46.48	•